

**CALL NO. 103** 

**CONTRACT ID. 184300** 

**VARIOUS COUNTIES** 

FED/STATE PROJECT NUMBER FBP 6000 080

DESCRIPTION SIGNING ON THE NORTH & SOUTH APPROACHES TO VALLEY

**VIEW FERRY** 

**WORK TYPE SIGNS** 

PRIMARY COMPLETION DATE 11/30/2018

#### **LETTING DATE: January 26,2018**

Sealed Bids will be received electronically through the Bid Express bidding service until 10:00 AM EASTERN STANDARD TIME January 26,2018. Bids will be publicly announced at 10:00 AM EASTERN STANDARD TIME.

NO PLANS ASSOCIATED WITH THIS PROJECT.

**DBE CERTIFICATION REQUIRED - 0%** 

**REQUIRED BID PROPOSAL GUARANTY:** Not less than 5% of the total bid.

#### TABLE OF CONTENTS

#### PART I SCOPE OF WORK

- PROJECT(S), COMPLETION DATE(S), & LIQUIDATED DAMAGES
- CONTRACT NOTES
- FEDERAL CONTRACT NOTES
- SPECIAL NOTE(S) APPLICABLE TO PROJECT
- COORDINATION OF WORK WITH OTHER CONTRACTS
- TRAFFIC CONTROL PLAN
- RIGHT OF WAY NOTES
- UTILITY IMPACT & RAIL CERTIFICATION NOTES
- SKETCH MAP(S)
- SUMMARY SHEET(S)
- DETAIL SHEET(S)

#### PART II SPECIFICATIONS AND STANDARD DRAWINGS

- SPECIFICATIONS REFERENCE
- SUPPLEMENTAL SPECIFICATION
- [SN-11M] BARCODE LABEL ON PERMANENT SIGNS
- 2016 STANDARD DRAWINGS THAT APPLY

#### PART III EMPLOYMENT, WAGE AND RECORD REQUIREMENTS

- FEDERAL-AID CONSTRUCTION CONTRACTS FHWA 1273
- NONDISCRIMINATION OF EMPLOYEES
- EXECUTIVE BRANCH CODE OF ETHICS
- PROJECT WAGE RATES LOCALITY 3 / FEDERAL
- NOTICE OF REQUIREMENT FOR AFFIRMATIVE ACTION TO ENSURE EEO FAYETTE
- NOTICE OF REQUIREMENT FOR AFFIRMATIVE ACTION TO ENSURE EEO JESSAMINE
- NOTICE OF REQUIREMENT FOR AFFIRMATIVE ACTION TO ENSURE EEO MADISON

#### PART IV INSURANCE

#### PART V BID ITEMS

## PART I SCOPE OF WORK

#### **ADMINISTRATIVE DISTRICT - 07**

CONTRACT ID - 184300

FBP 6000 080

**COUNTY - VARIOUS** 

PCN - 0712199991702 FBP 6000 080

SIGNING ON THE NORTH & SOUTH APPROACHES TO VALLEY VIEW FERRY NORTH & SOUTH APPROACHES TO THE VALLEY VIEW FERRYSIGNS SYP NO. 07-00434.00.

GEOGRAPHIC COORDINATES LATITUDE 37:50:50.46 LONGITUDE 84:26:08.02

#### **COMPLETION DATE(S):**

COMPLETED BY 11/30/2018

APPLIES TO ENTIRE PROJECT

#### **CONTRACT NOTES**

#### PROPOSAL ADDENDA

All addenda to this proposal must be applied when calculating bid and certified in the bid packet submitted to the Kentucky Department of Highways. Failure to use the correct and most recent addenda may result in the bid being rejected.

#### **BID SUBMITTAL**

Bidder must use the Department's Expedite Bidding Program available on the Internet web site of the Department of Highways, Division of Construction Procurement. (www.transportation.ky.gov/construction-procurement)

The Bidder must download the bid file located on the Bid Express website (www.bidx.com) to prepare a bid packet for submission to the Department. The bidder must submit electronically using Bid Express.

#### JOINT VENTURE BIDDING

Joint venture bidding is permissible. All companies in the joint venture must be prequalified in one of the work types in the Qualifications for Bidders for the project. The bidders must get a vendor ID for the joint venture from the Division of Construction Procurement and register the joint venture as a bidder on the project. Also, the joint venture must obtain a digital ID from Bid Express to submit a bid. A joint bid bond of 5% may be submitted for both companies or each company may submit a separate bond of 5%.

#### **UNDERGROUND FACILITY DAMAGE PROTECTION**

The contractor shall make every effort to protect underground facilities from damage as prescribed in the Underground Facility Damage Protection Act of 1994, Kentucky Revised Statute KRS 367.4901 to 367.4917. It is the contractor's responsibility to determine and take steps necessary to be in compliance with federal and state damage prevention directives. When prescribed in said directives, the contractor shall submit Excavation Locate Requests to the Kentucky Contact Center (KY811) via web ticket entry. The submission of this request does not relieve the contractor from the responsibility of contacting non-member facility owners, whom shall be contacted through their individual Protection Notification Center. Non-compliance with these directives can result in the enforcement of penalties.

#### SPECIAL NOTE FOR COMPOSITE OFFSET BLOCKS

Contrary to the Standard Drawings (2016 edition) the Cabinet will allow 6" composite offset blocks in lieu of wooden offset blocks, except as specified on proprietary end treatments and crash cushions. The composite blocks shall be selected from the Cabinet's List of Approved Materials.

#### REGISTRATION WITH THE SECRETARY OF STATE BY A FOREIGN ENTITY

Pursuant to KRS 176.085(1)(b), an agency, department, office, or political subdivision of the Commonwealth of Kentucky shall not award a state contract to a person that is a foreign entity required by KRS 14A.9-010 to obtain a certificate of authority to transact business in the Commonwealth ("certificate") from the Secretary of State under KRS 14A.9-030 unless the person produces the certificate within fourteen (14) days of the bid or proposal opening. If the foreign entity is not required to obtain a certificate as provided in KRS 14A.9-010, the foreign entity should identify the applicable exception. Foreign entity is defined within KRS 14A.1-070.

For all foreign entities required to obtain a certificate of authority to transact business in the Commonwealth, if a copy of the certificate is not received by the contracting agency within the time frame identified above, the foreign entity's solicitation response shall be deemed non-responsive or the awarded contract shall be cancelled.

Businesses can register with the Secretary of State at <a href="https://secure.kentucky.gov/sos/ftbr/welcome.aspx">https://secure.kentucky.gov/sos/ftbr/welcome.aspx</a> .

#### SPECIAL NOTE FOR PROJECT QUESTIONS DURING ADVERTISEMENT

Questions about projects during the advertisement should be submitted in writing to the Division of Construction Procurement. This may be done by fax (502) 564-7299 or email to <a href="mailtokytc.projectquestions@ky.gov">kytc.projectquestions@ky.gov</a>. The Department will attempt to answer all submitted questions. The Department reserves the right not to answer if the question is not pertinent or does not aid in clarifying the project intent.

The deadline for posting answers will be 3:00 pm Eastern Daylight Time, the day preceding the Letting. Questions may be submitted until this deadline with the understanding that the later a question is submitted, the less likely an answer will be able to be provided.

The questions and answers will be posted for each Letting under the heading "Questions & Answers" on the Construction Procurement website (<a href="www.transportation.ky.gov/contract">www.transportation.ky.gov/contract</a>). The answers provided shall be considered part of this Special Note and, in case of a discrepancy, will govern over all other bidding documents.

#### HARDWOOD REMOVAL RESTRICTIONS

The US Department of Agriculture has imposed a quarantine in Kentucky and several surrounding states, to prevent the spread of an invasive insect, the emerald ash borer. Hardwood cut in conjunction with the project may not be removed from the state. Chipping or burning on site is the preferred method of disposal.

#### INSTRUCTIONS FOR EXCESS MATERIAL SITES AND BORROW SITES

Identification of excess material sites and borrow sites shall be the responsibility of the Contractor. The Contractor shall be responsible for compliance with all applicable state and federal laws and may wish to consult with the US Fish and Wildlife Service to seek protection under Section 10 of the Endangered Species Act for these activities.

#### **ACCESS TO RECORDS**

The contractor, as defined in KRS 45A.030 (9) agrees that the contracting agency, the Finance and Administration Cabinet, the Auditor of Public Accounts, and the Legislative Research Commission, or their duly authorized representatives, shall have access to any books, documents, papers, records, or other evidence, which are directly pertinent to this contract for the purpose of financial audit or program review. Records and other prequalification information confidentially disclosed as part of the bid process shall not be deemed as directly pertinent to the contract and shall be exempt from disclosure as provided in KRS 61.878(1)(c). The contractor also recognizes that any books, documents, papers, records, or other evidence, received during a financial audit or program review shall be subject to the Kentucky Open Records Act, KRS 61.870 to 61.884.

In the event of a dispute between the contractor and the contracting agency, Attorney General, or the Auditor of Public Accounts over documents that are eligible for production and review, the Finance and Administration Cabinet shall review the dispute and issue a determination, in accordance with Secretary's Order 11-004.

06/01/16

#### FEDERAL CONTRACT NOTES

The Kentucky Department of Highways, in accordance with the Regulations of the United States Department of Transportation 23 CFR 635.112 (h), hereby notifies all bidders that failure by a bidder to comply with all applicable sections of the current Kentucky Standard Specifications, including, but not limited to the following, may result in a bid not being considered responsive and thus not eligible to be considered for award:

102.02 Current Capacity Rating 102.10 Delivery of Proposals

102.8 Irregular Proposals 102.14 Disqualification of Bidders

102.9 Proposal Guaranty

#### **CIVIL RIGHTS ACT OF 1964**

The Kentucky Department of Highways, in accordance with the provisions of Title VI of the Civil Rights Act of 1964 (78 Stat. 252) and the Regulations of the Federal Department of Transportation (49 C.F.R., Part 21), issued pursuant to such Act, hereby notifies all bidders that it will affirmatively insure that the contract entered into pursuant to this advertisement will be awarded to the lowest responsible bidder without discrimination on the ground of race, color, or national origin.

#### NOTICE TO ALL BIDDERS

To report bid rigging activities call: 1-800-424-9071.

The U.S. Department of Transportation (DOT) operates the above toll-free "hotline" Monday through Friday, 8:00 a.m. to 5:00 p.m. eastern time. Anyone with knowledge of possible bid rigging, bidder collusion, or other fraudulent activities should use the "hotline" to report such activities.

The "hotline" is part of the DOT's continuing effort to identify and investigate highway construction contract fraud and abuse and is operated under the direction of the DOT Inspector General. All information will be treated confidentially and caller anonymity will be respected.

#### SECOND TIER SUBCONTRACTS

Second Tier subcontracts on federally assisted projects shall be permitted. However, in the case of DBE's, second tier subcontracts will only be permitted where the other subcontractor is also a DBE. All second tier subcontracts shall have the consent of both the Contractor and the Engineer.

#### DISADVANTAGED BUSINESS ENTERPRISE PROGRAM

It is the policy of the Kentucky Transportation Cabinet ("the Cabinet") that Disadvantaged Business Enterprises ("DBE") shall have the opportunity to participate in the performance of highway construction projects financed in whole or in part by Federal Funds in order to create a level playing field for all businesses who wish to contract with the Cabinet. To that end, the Cabinet will comply with the regulations found in 49 CFR Part 26, and the definitions and requirements contained therein shall be adopted as if set out verbatim herein.

The Cabinet, contractors, subcontractors, and sub-recipients shall not discriminate on the basis of race, color, national origin, or sex in the performance of work performed pursuant to Cabinet contracts. The contractor shall carry out applicable requirements of 49 CFR 26 in the award and administration of federally assisted highway construction projects. The contractor will include this provision in all its subcontracts and supply agreements pertaining to contracts with the Cabinet.

Failure by the contractor to carry out these requirements is a material breach of its contract with the Cabinet, which may result in the termination of the contract or such other remedy as the Cabinet deems necessary.

#### DBE GOAL

The Disadvantaged Business Enterprise (DBE) goal established for this contract, as listed on the front page of the proposal, is the percentage of the total value of the contract.

The contractor shall exercise all necessary and reasonable steps to ensure that Disadvantaged Business Enterprises participate in a least the percent of the contract as set forth above as goals for this contract.

#### **OBLIGATION OF CONTRACTORS**

Each contractor prequalified to perform work on Cabinet projects shall designate and make known to the Cabinet a liaison officer who is assigned the responsibility of effectively administering and promoting an active program for utilization of DBEs.

If a formal goal has not been designated for the contract, all contractors are encouraged to consider DBEs for subcontract work as well as for the supply of material and services needed to perform this work.

Contractors are encouraged to use the services of banks owned and controlled by minorities and women.

VARIOUS COUNTIES FBP 6000 080

#### **CERTIFICATION OF CONTRACT GOAL**

Contractors shall include the following certification in bids for projects for which a DBE goal has been established. BIDS SUBMITTED WHICH DO NOT INCLUDE CERTIFICATION OF DBE PARTICIPATION WILL NOT BE ACCEPTED. These bids will not be considered for award by the Cabinet and they will be returned to the bidder.

"The bidder certifies that it has secured participation by Disadvantaged Business Enterprises ("DBE") in the amount of \_\_\_\_\_ percent of the total value of this contract and that the DBE participation is in compliance with the requirements of 49 CFR 26 and the policies of the Kentucky Transportation Cabinet pertaining to the DBE Program."

The certification statement is located in the electronic bid file. All contractors must certify their DBE participation on that page. DBEs utilized in achieving the DBE goal must be certified and prequalified for the work items at the time the bid is submitted.

#### **DBE PARTICIPATION PLAN**

Lowest responsive bidders must submit the *DBE Plan/ Subcontractor Request*, form TC 14-35 DBE, within 5 days of the letting. This is necessary before the Awards Committee will review and make a recommendation. The project will not be considered for award prior to submission and approval of the apparent low bidder's DBE Plan/Subcontractor Request.

The DBE Participation Plan shall include the following:

- Name and address of DBE Subcontractor(s) and/or supplier(s) intended to be used in the proposed project;
- Description of the work each is to perform including the work item, unit, quantity, unit price and total amount of the work to be performed by the individual DBE. The Project Code Number (PCN), Category Number, and the Project Line Number can be found in the "material listing" on the Construction Procurement website under the specific letting;
- 3 The dollar value of each proposed DBE subcontract and the percentage of total project contract value this represents. DBE participation may be counted as follows; a) If DBE suppliers and manufactures assume actual and contractual responsibility, the dollar value of materials to be furnished will be counted toward the goal as follows:
  - The entire expenditure paid to a DBE manufacturer;
  - 60 percent of expenditures to DBE suppliers that are not manufacturers provided the supplier is a regular dealer in the product involved. A regular dealer must be engaged in, as its principal business and in its own name, the sale of products to the public, maintain an inventory and own and operate distribution equipment; and
  - The amount of fees or commissions charged by the DBE firms for a bona fide service, such as professional, technical, consultant, or managerial services and assistance in the procurement of essential personnel, facilities, equipment, materials, supplies, delivery of materials and supplies or for furnishing bonds, or insurance, providing such fees or commissions are determined to be reasonable and customary.

VARIOUS COUNTIES FBP 6000 080 Contract ID: 184300 Page 11 of 114

- b) The dollar value of services provided by DBEs such as quality control testing, equipment repair and maintenance, engineering, staking, etc.;
- c) The dollar value of joint ventures. DBE credit for joint ventures will be limited to the dollar amount of the work actually performed by the DBE in the joint venture;
- Written and signed documentation of the bidder's commitment to use a DBE contractor whose participation is being utilized to meet the DBE goal; and
- Written and signed confirmation from the DBE that it is participating in the contract as provided in the prime contractor's commitment.

#### UPON AWARD AND BEFORE A WORK ORDER WILL BE ISSUED

Contractors must submit the signed subcontract between the contractor and the DBE contractor, the DBE's certificate of insurance, and an affidavit for bidders, offerors, and contractors from the DBE to the Division of Construction Procurement. The affidavit can be found on the Construction Procurement website. If the DBE is a supplier of materials for the project, a signed purchase order and an affidavit for bidders, offerors, and contractors must be submitted to the Division of Construction Procurement.

Changes to DBE Participation Plans must be approved by the Cabinet. The Cabinet may consider extenuating circumstances including, but not limited to, changes in the nature or scope of the project, the inability or unwillingness of a DBE to perform the work in accordance with the bid, and/or other circumstances beyond the control of the prime contractor.

#### CONSIDERATION OF GOOD FAITH EFFORTS REQUESTS

If the DBE participation submitted in the bid by the apparent lowest responsive bidder does not meet or exceed the DBE contract goal, the apparent lowest responsive bidder must submit a Good Faith Effort Package to satisfy the Cabinet that sufficient good faith efforts were made to meet the contract goals prior to submission of the bid. Efforts to increase the goal after bid submission will not be considered in justifying the good faith effort, unless the contractor can show that the proposed DBE was solicited prior to the letting date. DBEs utilized in achieving the DBE goal must be certified and prequalified for the work items at the time the bid is submitted. One complete set and nine (9) copies of this information must be received in the office of the Division of Contract Procurement no later than 12:00 noon of the tenth calendar day after receipt of notification that they are the apparent low bidder.

Where the information submitted includes repetitious solicitation letters it will be acceptable to submit a sample representative letter along with a distribution list of the firms solicited. Documentation of DBE quotations shall be a part of the good faith effort submittal as necessary to demonstrate compliance with the factors listed below which the Cabinet considers in judging good faith efforts. This documentation may include written subcontractors' quotations, telephone log notations of verbal quotations, or other types of quotation documentation.

The Good Faith Effort Package shall include, but may not be limited to information showing evidence of the following:

- Whether the bidder attended any pre-bid meetings that were scheduled by the Cabinet to inform DBEs of subcontracting opportunities;
- Whether the bidder provided solicitations through all reasonable and available means;
- Whether the bidder provided written notice to all DBEs listed in the DBE directory at the time of the letting who are prequalified in the areas of work that the bidder will be subcontracting;
- Whether the bidder followed up initial solicitations of interest by contacting DBEs to determine with certainly whether they were interested. If a reasonable amount of DBEs within the targeted districts do not provide an intent to quote or no DBEs are prequalified in the subcontracted areas, the bidder must notify the DBE Liaison in the Office of Minority Affairs to give notification of the bidder's inability to get DBE quotes;
- Whether the bidder selected portions of the work to be performed by DBEs in order to increase the likelihood of meeting the contract goals. This includes, where appropriate, breaking out contract work items into economically feasible units to facilitate DBE participation, even when the prime contractor might otherwise perform these work items with its own forces;
- Whether the bidder provided interested DBEs with adequate and timely information about the plans, specifications, and requirements of the contract;
- Whether the bidder negotiated in good faith with interested DBEs not rejecting them as unqualified without sound reasons based on a thorough investigation of their capabilities. Any rejection should be so noted in writing with a description as to why an agreement could not be reached;
- Whether quotations were received from interested DBE firms but were rejected as unacceptable without sound reasons why the quotations were considered unacceptable. The fact that the DBE firm's quotation for the work is not the lowest quotation received will not in itself be considered as a sound reason for rejecting the quotation as unacceptable. The fact that the bidder has the ability and/or desire to perform the contract work with its own forces will not be considered a sound reason for rejecting a DBE quote. Nothing in this provision shall be construed to require the bidder to accept unreasonable quotes in order to satisfy DBE goals;
- 9 Whether the bidder specifically negotiated with subcontractors to assume part of the responsibility to meet the contract DBE goal when the work to be subcontracted includes potential DBE participation;
- Whether the bidder made any efforts and/or offered assistance to interested DBEs in obtaining the necessary equipment, supplies, materials, insurance and/or bonding to satisfy the work requirements of the bid proposal; and
- Any other evidence that the bidder submits which may show that the bidder has made reasonable good faith efforts to include DBE participation.

#### FAILURE TO MEET GOOD FAITH REQUIREMENT

Where the apparent lowest responsive bidder fails to submit sufficient participation by DBE firms to meet the contract goal and upon a determination by the Good Faith Committee based upon the information submitted that the apparent lowest responsive bidder failed to make sufficient reasonable efforts to meet the contract goal, the bidder will be offered the opportunity to meet in person for administrative reconsideration. The bidder will be notified of the Committee's decision within 24 hours of its decision. The bidder will have 24 hours to request reconsideration of the Committee's decision. The reconsideration meeting will be held within two days of the receipt of a request by the bidder for reconsideration.

The request for reconsideration will be heard by the Office of the Secretary. The bidder will have the opportunity to present written documentation or argument concerning the issue of whether it met the goal or made an adequate good faith effort. The bidder will receive a written decision on the reconsideration explaining the basis for the finding that the bidder did or did not meet the goal or made adequate Good Faith efforts to do so.

The result of the reconsideration process is not administratively appealable to the Cabinet or to the United States Department of Transportation.

The Cabinet reserves the right to award the contract to the next lowest responsive bidder or to rebid the contract in the event that the contract is not awarded to the low bidder as the result of a failure to meet the good faith requirement.

# SANCTIONS FOR FAILURE TO MEET DBE REQUIREMENTS OF THE PROJECT

Failure by the prime contractor to fulfill the DBE requirements of a project under contract or to demonstrate good faith efforts to meet the goal constitutes a breach of contract. When this occurs, the Cabinet will hold the prime contractor accountable, as would be the case with all other contract provisions. Therefore, the contractor's failure to carry our the DBE contract requirements shall constitute a breach of contract and as such the Cabinet reserves the right to exercise all administrative remedies at its disposal including, but not limited to the following:

- Disallow credit toward the DBE goal;
- Withholding progress payments;
- Withholding payment to the prime in an amount equal to the unmet portion of the contract goal; and/or
- Termination of the contract.

#### **PROMPT PAYMENT**

The prime contractor will be required to pay the DBE within seven (7) working days after he or she has received payment from the Kentucky Transportation Cabinet for work performed or materials furnished.

#### **CONTRACTOR REPORTING**

All contractors must keep detailed records and provide reports to the Cabinet on their progress in meeting the DBE requirement on any highway contract. These records may include, but shall not be limited to payroll, lease agreements, cancelled payroll checks, executed subcontracting agreements, etc. Prime contractors will be required to complete and submit a signed and notarized affidavit (TC 18-7) and copies of checks for any monies paid to each DBE subcontractor or supplier utilized to meet a DBE goal. These documents must be submitted within 10 days of being paid by the Cabinet.

Payment information that needs to be reported includes date the payment is sent to the DBE, check number, Contract ID, amount of payment and the check date. Before Final Payment is made on this contract, the Prime Contractor will certify that all payments were made to the DBE subcontractor and/or DBE suppliers.

The Prime Contractor should supply the payment information at the time the DBE is compensated for their work. Form to use is located at: <a href="http://transportation.ky.gov/Construction/Pages/Subcontracts.aspx">http://transportation.ky.gov/Construction/Pages/Subcontracts.aspx</a>

The prime contractor should notify the KYTC Office of Civil Rights and Small Business Development seven (7) days prior to DBE contractors commencing work on the project. The contact is Melvin Bynes and the telephone number is (502) 564-3601.

Photocopied payments and completed, signed and notarized affidavit must be submitted by the Prime Contractor to: Office of Civil Rights and Small Business Development

6<sup>th</sup> Floor West 200 Mero Street Frankfort, KY 40622

#### **DEFAULT OR DECERTIFICATION OF THE DBE**

If the DBE subcontractor or supplier is decertified or defaults in the performance of its work, and the overall goal cannot be credited for the uncompleted work, the prime contractor may utilize a substitute DBE or elect to fulfill the DBE goal with another DBE on a different work item. If after exerting good faith effort in accordance with the Cabinet's Good Faith Effort policies and procedures, the prime contractor is unable to replace the DBE, then the unmet portion of the goal may be waived at the discretion of the Cabinet.

1/27/2017

# <u>LEGAL REQUIREMENTS AND RESPONSIBILITY TO THE PUBLIC – CARGO PREFERENCE ACT (CPA).</u>

(REV 12-17-15) (1-16)

SECTION 7 is expanded by the following new Article:

#### 102.10 <u>Cargo Preference Act – Use of United States-flag vessels.</u>

Pursuant to Title 46CFR Part 381, the Contractor agrees

- To utilize privately owned United States-flag commercial vessels to ship at least 50 percent of the gross tonnage (computed separately for dry bulk carriers, dry cargo liners, and tankers) involved, whenever shipping any equipment, material, or commodities pursuant to this contract, to the extent such vessels are available at fair and reasonable rates for United States-flag commercial vessels.
- To furnish within 20 days following the date of loading for shipments originating within the United States or within 30 working days following the date of loading for shipments originating outside the United States, a legible copy of a rated, 'on-board' commercial ocean bill-of-lading in English for each shipment of cargo described in paragraph 1 of this section to both the Contracting Officer (through the prime contractor in the case of subcontractor bills-of-lading) and to the Division of National Cargo, Office of Market Development, Maritime Administration, Washington, DC 20590.
- To insert the substance of the provisions of this clause in all subcontracts issued pursuant to this contract.

#### SPECIAL NOTE FOR PRE-CONSTRUCTION MEETING

The Department will conduct a Pre-Construction Meeting (Section 108.03 of the Standard Specifications) of the subject project prior to any signs being manufactured or installed.

The purpose of the conference is to familiarize the awarded contractor with the requirements of the Contract.

Department of Highways officials from the District 7 Traffic Section will be present at the conference to answer questions concerning the project.

Contract ID: 184300 Page 17 of 114

Valley View Ferry Sign & Electrical Project KY 1974 0.00 to 7.797 Fayette County



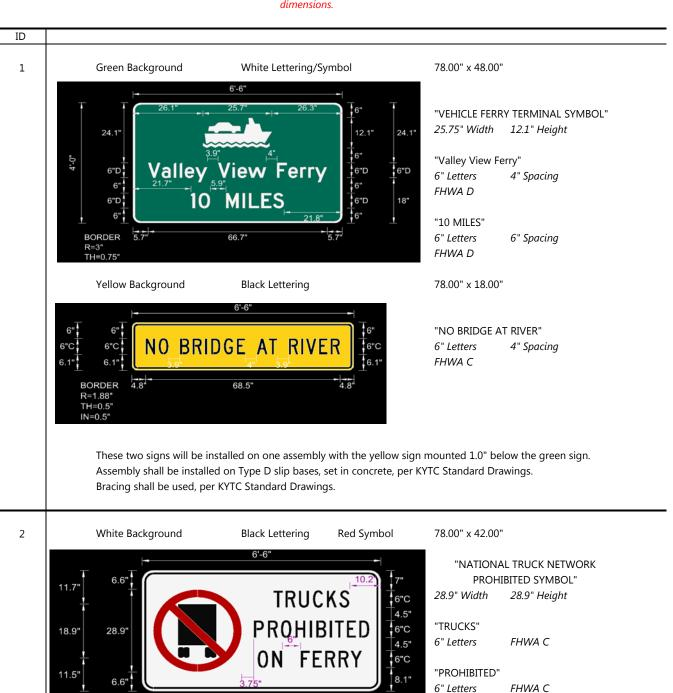
BORDER 3.75"

TH=0.75"



## ALL CUSTOM SIGNS SHALL HAVE SHOP DRAWINGS SUBMITTED AND APPPROVED BY KYTC DISTRICT SEVEN TRAFFIC PRIOR TO MANUFACTURING.

Measurement values, given here, may be rounded. Take note as values may not add to exactly the overall sign dimensions.



3.75"

"ON FERRY"

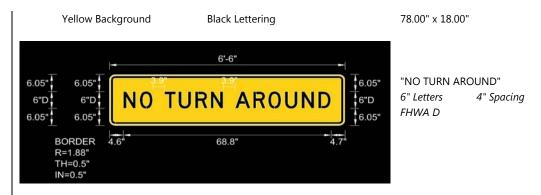
6" Spacing

6" Letters

FHWA C

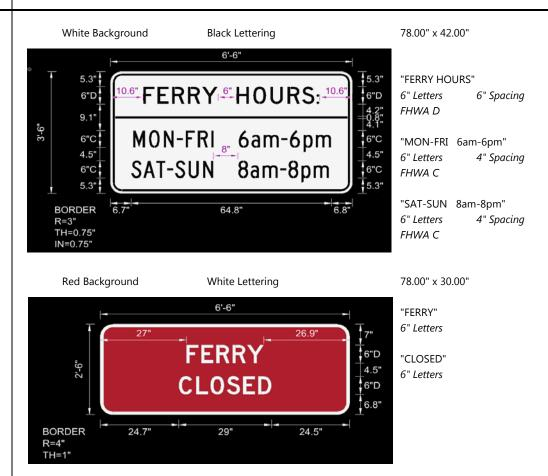
71.5"

3



These two signs will be installed on one assembly with the yellow sign mounted 1.0" below the white sign. Assembly shall be installed on Type D slip bases, set in concrete, per KYTC Standard Drawings.

Bracing shall be used, per KYTC Standard Drawings.



"Ferry Closed" sign should be manufactured in two 15" height segments.

The sign should have hinges so the bottom half can swing up and be locked in place when not in use. The top portion of the sign should be installed normally, with bracing.

A person should be able to disable the lock to allow the bottom part of the sign to swing down without the need of special tools or equipment.

See existing ferry signage (to be removed) as an example of this type of installation. Locking mechanism, hinges, etc., are incidental to the installation.

These two signs will be installed on one assembly with the red sign mounted below the white sign. Assembly shall be installed on Type D slip bases, set in concrete, per KYTC Standard Drawings. Bracing shall be used, per KYTC Standard Drawings.

Valley View Ferry Sign & Electrical Project


KY 169 0.000 to 10.592 **Custom Sign Drawings** Jessamine County

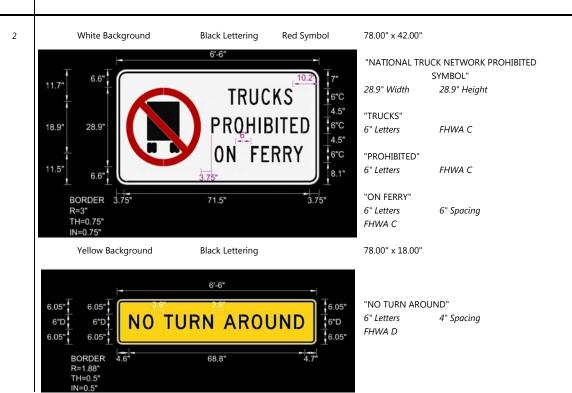
Bracing shall be used, per KYTC Standard Drawings.

ALL CUSTOM SIGNS SHALL HAVE SHOP DRAWINGS SUBMITTED AND APPPROVED BY KYTC DISTRICT SEVEN TRAFFIC PRIOR TO MANUFACTURING.

Measurement values, given here, may be rounded. Take note as values may not add to exactly the overall sign







3

These two signs will be installed on one assembly with the yellow sign mounted 1.0" below the white sign. Assembly shall be installed on Type D slip bases, set in concrete, per KYTC Standard Drawings. Bracing shall be used, per KYTC Standard Drawings.

White Background **Black Lettering** 78.00" x 42.00" 6'-6" "FERRY HOURS" 6" Letters 6" Spacing FHWA D 9.1 MON-FRI 8- 6am-6pm "MON-FRI 6am-6pm" 6"C 6" Letters 4" Spacing 4.5" SAT-SUN 8am-8pm FHWA C 6"C "SAT-SUN 8am-8pm" 6.8" 4" Spacing 6" Letters BORDER 64.8" FHWA C TH=0.75" IN=0.75" White Lettering 78.00" x 30.00" Red Background 6'-6" "FERRY" 6" Letters **FERRY** "CLOSED" 2:-6" 6" Letters CLOSED BORDER 24.7" 24.5"

"Ferry Closed" sign should be manufactured in two 15" height segments.

The sign should have hinges so the bottom half can swing up and be locked in place when not in use.

The top portion of the sign should be installed normally, with bracing.

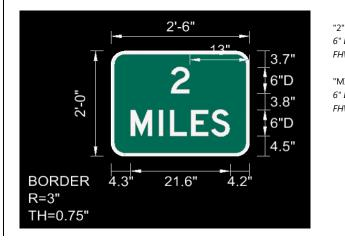
A person should be able to disable the lock to allow the bottom part of the sign to swing down without the need of special tools or equipment.

See existing ferry signage (to be removed) as an example of this type of installation.

Locking mechanism, hinges, etc., are incidental to the installation.

These two signs will be installed on one assembly with the red sign mounted below the white sign. Assembly shall be installed on Type D slip bases, set in concrete, per KYTC Standard Drawings. Bracing shall be used, per KYTC Standard Drawings.

5B Green Background White Lettering 30.00" x 24.00"

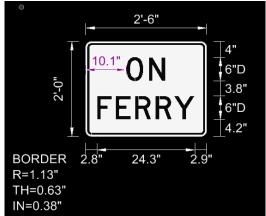


6" Letters FHWA D "MILES"

"MILES"
6" Letters
FHWA D

This sign will be installed 1.0" below the I-9 sign. Sign is modeled after a W16-3P, but with different coloring.

6B White Background **Black Lettering** 



This sign will be installed 1.0" below the R14-5 sign. Sign is modeled after a W16-3P, but with different coloring. 30.00" x 24.00"

"ON" 6" Letters FHWA D

"FERRY" 6" Letters FHWA D

7 GATE White Background

**Black Lettering** 

48.00" x 30.00"

4'-0" 5.3" FERRY HOURS: 4"D 4.5" MON-FRI 6am-6pm SAT-SUN<sup>4.9</sup>8am-8pm 5.3" 2.8" BORDER 2.8" 42.5" TH=0.5" IN=0.5"



"FERRY HOURS" 4" Letters 4" Spacing FHWA D "MON-FRI 6am-6pm" 4" Letters 5" Spacing FHWA C "SAT-SUN 8am-8pm" 4" Letters 5" Spacing FHWA C 48.00" x 30.00" "FERRY" 6" Letters



"CLOSED" 6" Letters FHWA D

FHWA D

"Ferry Closed" sign should be manufactured in two 15" height segments.

The sign should have hinges so the bottom half can swing up and be locked in place when not in use.

The top portion of the sign should be installed normally, with bracing.

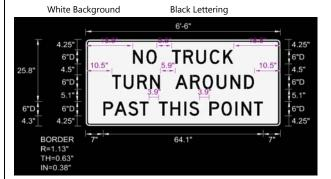
A person should be able to disable the lock to allow the bottom part of the sign to swing down without the need of special tools or equipment.

See existing ferry signage, on KY 169, (to be removed) as an example of this type of installation. Locking mechanism, hinges, etc., are incidental to the installation.

These two signs will be installed on one assembly with the red sign mounted below the white sign.

Assembly shall be on two posts, per KYTC Standard Drawings. Bracing shall be used, per KYTC Standard Drawings.

8



78.00" x 36.00"

"NO TRUCK"

6" Letters 6" Spacing

FHWA D

"TURN AROUND"

6" Letters 6" Spacing

FHWA D


"PAST THIS POINT"

6" Letters 4" Spacing

FHWA D

On two posts, with bracing, per KYTC Standard Drawings

9A 10A

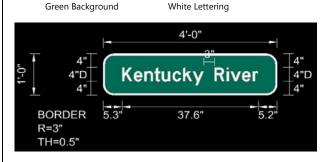


30.00" x 30.00"

"FERRY" 6" Letters FHWA D

Installed on existing wood poles.

11



48.00" x 12.00"

"Kentucky River"

4" Letters 3" Spacing

FHWA D

Green & White Background White & Black Lettering



48.00" x 24.00"

"NO TOLL" Black on White 4" Letters 3" Spacing

FHWA D

"FERRY FUNDED BY:"

2" Letters 3" Spacing

"Kentucky Transportation Cabinet," 2" Letters 2" Spacing

"Fayette, Jessamine, & Madison Counties"

2" Letters 1" Spacing

On two posts, with bracing, per KYTC Standard Drawings The "NO TOLL" sign shall be mounted 1.0" below the "Kentucky River" sign.

12 White Background Black & Red Symbols



24.00" x 24.00"

"BOAT RAMP SYMBOL" 10.1" Height 13.7" Width

\*Flipped horizontally from standard symbol

"PROHIBITED SLASH & CIRCLE"

21"Outer Diameter

2" Thickness

\*Red slash shall go from top left to bottom right

White Background

Black Lettering

24.00" x 12.00"

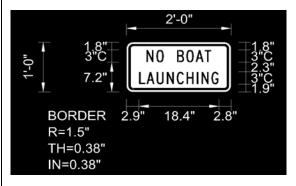
"NO BOAT"

3" Letters 3" Spacing

FHWA C

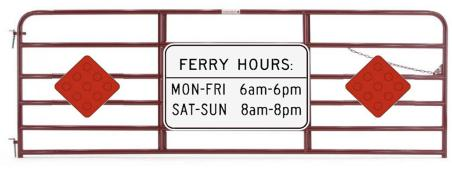
"LAUNCHING"

3" Letters FHWA C



The "NO BOAT LAUNCHING" sign will be installed 1.0" below the "BOAT LAUNCHING PROHIBITED SYMBOL" sign.

LEFT GATE LAYOUT: GATE



Actual existing farm gate may vary. Try to mimic this design as best possible.

48.00" x 30.00" FERRY HOURS OM4-1 OM4-1

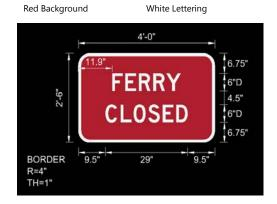
RIGHT GATE LAYOUT:





Actual existing farm gate may vary. Try to mimic this design as best possible.

OM4-1 48.00" x 30.00" FERRY CLOSED OM4-1



48.00" x 30.00"

"FERRY"
6" Letters
FHWA D

"CLOSED"
6" Letters
FHWA D

2

Valley View Ferry Sign & Electrical Project KY 169 2.215 to 12.449

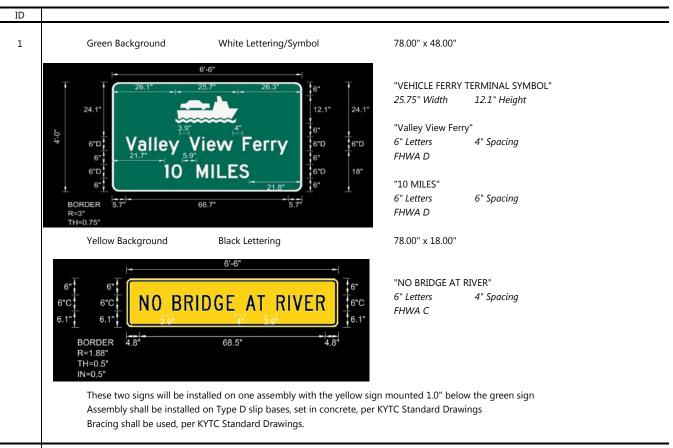
**Custom Sign Drawings** 

Madison County

### ALL CUSTOM SIGNS SHALL HAVE SHOP DRAWINGS SUBMITTED AND APPPROVED BY KYTC DISTRICT SEVEN TRAFFIC PRIOR TO MANUFACTURING.

Measurement values, given here, may be rounded. Take note as values may not add to exactly the overall sign







3



These two signs will be installed on one assembly with the yellow sign mounted 1.0" below the white sign Assembly shall be installed on Type D slip bases, set in concrete, per KYTC Standard Drawings Bracing shall be used, per KYTC Standard Drawings.

White Background Black Lettering 78.00" x 42.00" 6'-6' "FERRY HOURS" 5.3" 10.6" FERRY 6" HOURS: 10.6 6" Letters 6" Spacing 6"D FHWA D 9.1" 3'-6" MON-FRI 8- 6am-6pm "MON-FRI 6am-6pm" 6"C 6" Letters 4" Spacing 4.5" 4.5" SAT-SUN 8am-8pm FHWA C 6"C 5.3" "SAT-SUN 8am-8pm" 6.8" 6" Letters 4" Spacing **BORDER** 64.8' FHWA C TH=0.75" IN=0.75" Red Background White Lettering 78.00" x 30.00" 6'-6" "FERRY" 6" Letters 6"D

FERRY

| CLOSED | 6"D | 6"D | 6"D | 6"D | 6"B | 6"D | 6"B | 6"D | 6"B | 6"C |

"Ferry Closed" sign should be manufactured in two 15" height segments.

The sign should have hinges so the bottom half can swing up and be locked in place when not in use.

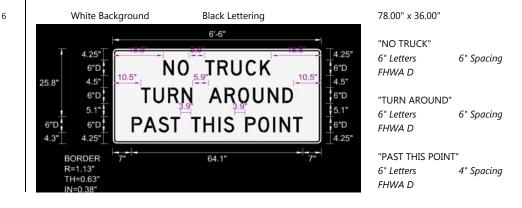
The top portion of the sign should be installed normally, with bracing.

A person should be able to disable the lock to allow the bottom part of the sign to swing down without the need of special tools or equipment.

See existing ferry signage (to be removed) as an example of this type of installation.

Locking mechanism, hinges, etc., are incidental to the installation.

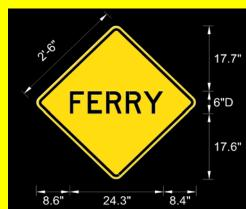
These two signs will be installed on one assembly with the red sign mounted below the white sign Assembly shall be installed on Type D slip bases, set in concrete, per KYTC Standard Drawings Bracing shall be used, per KYTC Standard Drawings.



On two posts, with bracing, per KYTC Standard Drawings

7A 9A

Yellow Background **Black Lettering** 

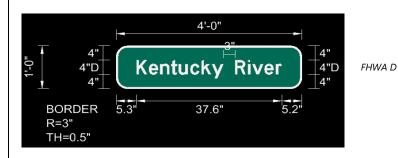


Installed on existing wood poles.

30.00" x 30.00"

"FERRY" 6" Letters FHWA D

8





Green & White Background White & Black Lettering

48.00" x 24.00"

"NO TOLL" Black on White 4" Letters 3" Spacing FHWA D

"FERRY FUNDED BY:"

2" Letters 3" Spacing

"Kentucky Transportation Cabinet," 2" Letters 2" Spacing

"Fayette, Jessamine, & Madison Counties"

2" Letters 1" Spacing

On two posts, with bracing, per KYTC Standard Drawings The "NO TOLL" sign shall be mounted 1.0" below the "Kentucky River" sign.

10

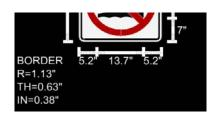
White Background

Black & Red Symbols

24.00" x 24.00"

"BOAT RAMP SYMBOL" 10.1" Height 13.7" Width \*Flipped horizontally from standard symbol

"PROHIBITED SLASH & CIRCLE"



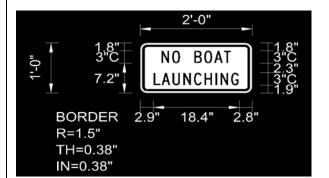
21 "Outer Diameter

2" Thickness

\*Red slash shall go from top left to bottom right

White Background

Black Lettering



24.00" x 12.00"

"NO BOAT"

3" Letters 3" Spacing

FHWA C

"LAUNCHING" 3" *Letters FHWA* C

The "NO BOAT LAUNCHING" sign will be installed 1.0" below the "BOAT LAUNCHING PROHIBITED SYMBOL" sign.

GATE

LEFT GATE LAYOUT:



OM4-1

48.00" x 30.00" FERRY HOURS

OM4-1

RIGHT GATE LAYOUT:



OM4-1

48.00" x 30.00" FERRY CLOSED

OM4-1

Red Background

White Lettering

48.00" x 30.00"



"FERRY" 6" Letters FHWA D


"CLOSED" 6" Letters FHWA D Valley View Ferry Sign & Electrical Project **Custom Sign Drawings**  KY 1156 4.651 to 9.376

Madison County



## ALL CUSTOM SIGNS SHALL HAVE SHOP DRAWINGS SUBMITTED AND APPPROVED BY KYTC DISTRICT SEVEN TRAFFIC PRIOR TO MANUFACTURING.

Measurement values, given here, may be rounded. Take note as values may not add to exactly the overall



2B White Background Black Lettering

DON FERRY

| 10.1" ON | 6"D | 3.8" | 6"D | 4.2"

BORDER 2.8" 24.3" 2.9"

R=1.13"
TH=0.63"
IN=0.38"

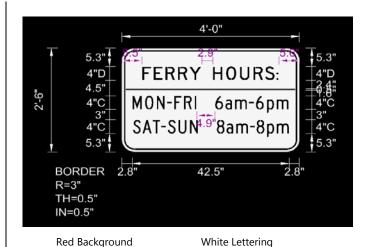
Sign is modeled after a W16-3P, but with different coloring.

This sign will be installed 1.0" below the R14-5 sign.
Sign is modeled after a W16-3P, but with different coloring.

30.00" x 24.00"

"ON" 6" Letters FHWA D

"FERRY" 6" Letters FHWA D



"FERRY HOURS"

4" Letters 4" Spacing

FHWA D

"MON-FRI 6am-6pm" 4" Letters 5" Spacing FHWA C

"SAT-SUN 8am-8pm" 4" Letters 5" Spacing FHWA C

rnwa C

48.00" x 30.00"

"FERRY" 6" Letters FHWA D

"CLOSED" 6" Letters FHWA D



9.5"

BORDER R=4" TH=1"

"Ferry Closed" sign should be manufactured in two 15" height segments.

The sign should have hinges so the bottom half can swing up and be locked in place when not in use. The top portion of the sign should be installed normally, with bracing.

A person should be able to disable the lock to allow the bottom part of the sign to swing down without the need of special tools or equipment.

See existing ferry signage, on KY 169, (to be removed) as an example of this type of installation. Locking mechanism, hinges, etc., are incidental to the installation.

These two signs will be installed on one assembly with the red sign mounted below the white sign. Assembly shall be on two posts, per KYTC Standard Drawings.

Bracing shall be used, per KYTC Standard Drawings.



# Valley View Ferry Sign & Electrical Project FY 17

#### **Jessamine County**

#### **Electrical Work**

- 1. Replace, on the existing wood pole in Jessamine County on KY 169 at MP 0.033 (37.84838, -84.43724), the 8" red flashing beacons with new 12" red LED beacons.
  - a. All wiring to the pole should be good to reuse.
  - b. All supplemental wiring and conduit is incidental to the install.
  - c. All brackets and necessary attachments to the wood pole is incidental to the install.
  - d. The two beacons shall be arranged vertically approximately 65" apart.
  - e. Install the required sign between the two beacons. (See sign sheets for details)
  - f. All equipment and labor is incidental to this install.
- 2. Replace, on the existing wood pole in Jessamine County on KY 169 at MP 0.000 (37.84787, -84.43724), the 8" red flashing beacon with new 12" red LED beacon.
  - a. All wiring to the pole should be good to reuse.
  - b. All supplemental wiring and conduit is incidental to the install.
  - c. All brackets and necessary attachments to the wood pole is incidental to the install.
  - d. Install the required sign below the beacon. (See sign sheets for details)
  - e. All equipment and labor is incidental to this install.

ALL KYTC STANDARD DRAWINGS SHOULD BE FOLLOWED FOR THIS WORK.



# Valley View Ferry Sign & Electrical Project FY 17

#### **Madison County**

#### **Electrical Work**

- Replace, on the existing wood pole in Madison County on KY 169 at MP 11.848 (37.84306, -84.42599), the 8" red flashing beacons with new 12" red LED beacons.
  - a. All wiring to the pole should be good to reuse.
  - b. All supplemental wiring and conduit is incidental to the install.
  - c. All brackets and necessary attachments to the wood pole is incidental to the install.
  - d. The two beacons shall be arranged vertically approximately 65" apart.
  - e. Install the required sign between the two beacons. (See sign sheets for details)
  - f. All equipment and labor is incidental to this install.
- 2. Replace, on the existing wood pole in Madison County on KY 169 at MP 12.449 (37.84685, -84.43516), the 8" red flashing beacon with new 12" red LED beacon.
  - a. All wiring to the pole should be good to reuse.
  - b. All supplemental wiring and conduit is incidental to the install.
  - c. All brackets and necessary attachments to the wood pole is incidental to the install.
  - d. Install the required sign below the beacon. (See sign sheets for details)
  - e. All equipment and labor is incidental to this install.

ALL KYTC STANDARD DRAWINGS SHOULD BE FOLLOWED FOR THIS WORK.

Valley View Ferry Sign & Electrical Project Thermoplastic Markings KY 169 0.000 to 10.592 Jessamine County





Install approx. 12 LF of 24" White Thermoplastic Markings at the stop sign location.

Quantities			
County:	Jessamin	Jessamine County	
Route:	KY 169		
MP:	0.000	10.592	
ITEM	TOTAL	UNIT	
24" White			
Thermoplastic	12	LF	

Valley View Ferry Sign & Electrical Project Thermoplastic Markings KY 169
2.215 to 12.449
Madison County





Install approx. 12 LF of 24" White Thermoplastic Markings at the stop sign location.

Quantities			
Madison County			
KY 169			
2.215	12.449		
TOTAL	UNIT		
12	LF		
	2.215 TOTAL		

#### COORDINATION OF WORK WITH OTHER CONTRACTS

Be advised, there may be an active project(s) adjacent to or within this project. The Engineer will coordinate the work of the Contractors. See Section 105.06.

 $\begin{array}{c} \text{1-3193 Coordination Contracts} \\ \text{01/02/2012} \end{array}$ 

#### TRAFFIC CONTROL PLAN

#### TRAFFIC CONTROL GENERAL

Except as provided herein, maintain and control traffic in accordance with the Standard and Supplemental Specifications and the Standard and Sepia Drawings, current editions. Except for the roadway and traffic control bid items listed, all items of work necessary to maintain and control traffic will be paid at the lump sum bid price to "Maintain and Control Traffic".

Contrary to Section 106.01, furnish new, or used in like new condition, traffic control devices at the beginning of the work and maintain in like new condition until completion of the work.

#### PROJECT PHASING & CONSTRUCTION PROCEDURES

The Engineer may specify days and hours when lane closures will not be allowed.

Maintain alternating one way traffic during construction. Provide a minimum clear lane width of 10 feet; however, provide for passage of vehicles of up to 16 feet in width. If traffic should be stopped due to construction operations, and a school bus on an official run arrives on the scene, make provisions for the passage of the bus as quickly as possible.

#### LANE CLOSURES

Do not leave lane closures in place during non-working hours.

#### **SIGNS**

Contrary to section 112.04.02, only long term signs (signs intended to be continuously in place for more than 3 days) will be measured for payment; short term signs (signs intended to be left in place for 3 days or less) will not be measured for payment but will be incidental to Maintain and Control Traffic.

#### **BARRICADES**

The Department will not measure barricades used in lieu of barrels and cones for channelization or delineation, but shall be incidental to Maintain and Control Traffic according to Section 112.04.01.

The Department will measure barricades used to protect pavement removal areas in individual units Each. The Department will measure for payment the maximum number of barricades in concurrent use at the same time on a single day on all sections of the contract. The Department will measure individual barricades only once for payment, regardless of how many times they are set, reset, removed, and relocated during the duration of the project. The Department will not

VARIOUS COUNTIES FBP 6000 080

Traffic Control Plan Page 2 of 3

measure replacements for damaged barricades the Engineer directs to be replaced due to poor condition or reflectivity. Retain possession of the Barricades upon completion of construction.

#### PAVEMENT EDGE DROP-OFFS

Do not allow a pavement edge between opposing directions of traffic or lanes that traffic is expected to cross in a lane change situation with an elevation difference greater than 1½". Place Warning signs (MUTCD W8-11 or W8-9A) in advance of and at 1500' intervals throughout the drop-off area. Dual post the signs on both sides of the traveled way. Wedge all transverse transitions between resurfaced and unresurfaced areas which traffic may cross with asphalt mixture for leveling and wedging. Remove the wedges prior to placement of the final surface course.

Protect pavement edges that traffic is not expected to cross, except accidentally, as follows:

Less than 2" - No protection required.

2" to 4" - Place plastic drums, vertical panels, or barricades every 50 feet. During daylight working hours only, the Engineer will allow the Contractor to use cones in lieu of plastic drums, panels, and barricades. Wedge the drop-off with DGA or asphalt mixture for leveling and wedging with a 1:1 or flatter slope in daylight hours, or 3:1 or flatter slope during nighttime hours, when work is not active in the drop-off area.

Greater than 4' - Protect drop-offs greater than 4 inches within 10 feet of traffic by placing drums, vertical panels, or barricades every 25 feet. The Engineer will not allow the use of cones in lieu of drums, vertical panels, or barricades for drop-offs greater than 4". Place Type III Barricades directly in front of the drop-off facing on coming traffic in both directions of travel. Provide warning signs as shown on the Standard Drawings or as directed by the Engineer

Pedestrians & Bicycles - Protect pedestrian and bicycle traffic as directed by the engineer.

1-3820 Traffic Control Plan 2 Lane 01/02/2012

VARIOUS COUNTIES FBP 6000 080

Traffic Control Plan Page 3 of 3

## TRAFFIC CONTROL FOR DURABLE PAVEMENT MARKINGS AND THERMOPLASTIC STRIPING

Except as provided herein, maintain and control traffic in accordance with the Standard and Supplemental Specifications and the Standard and Sepia Drawings, current editions. Except for the roadway and traffic control bid items listed, all items of work necessary to maintain and control traffic will be paid at the lump sum bid price to "Maintain and Control Traffic". Contrary to Section 106.01, furnish new, or used in like new condition, traffic control devices at the beginning of the work and maintain in like new condition until completion of the work. Do not install Thermoplastic Markings on bridge decks. Provide egress and ingress to all ramps, side roads, and entrances at all times

## **TWO-LANE, TWO-WAY ROADWAYS:**

Place durable markings and thermoplastic striping according to the Standard Drawings TTS-130-01 and TTS-135-01. Accomplish the work in only one lane and affect the adjacent lane as little as possible. Provide egress and ingress to all ramps, side roads, and entrances at all times. Sign approaches to the immediate work area in accordance with Standard Drawings TTC-100-01 and TTC-105-01. Install the signs on approved temporary mountings.

1-3881 Traffic Control Thermo Durable Markings 01/02/2012



TC 62-226 Rev. 01/2016 Page 1 of 1

△ Origina		Re-Ce	rtificatio		RIGHT O	F WAY CERTIFICAT	TION					
ITEN	Λ#		Same -	COUNTY	PROJE	CT # (STATE)	PROJECT # (FEDERAL)					
07-00434			FAYETTE		FD52 034 19	74 000-008	FBP 6000 080					
PROJECT DESC	RIPTIO	N										
Horizontal Ali	nment	Signing	along va	rious routes								
No Addi												
Construction w	ll be wit	hin the I	limits of th	ne existing right of way.	The right of way w	as acquired in accord	dance to FHWA regulations					
under the Unifo	rm Relo	cation A	ssistance	and Real Property Acqu	isitions Policy Act o	f 1970, as amended.	No additional right of way or					
relocation assis	tance we	re requ	ired for th	nis project.		·	<b>.</b>					
				of Way Required and								
All necessary rig	tht of wa	y, inclu	ding conti	ol of access rights wher	applicable, have b	een acquired includia	ng legal and physical					
possession. Tria	l or app	eal of ca	ses may b	e pending in court but I	legal possession has	been obtained. The	re may be some improvements					
remaining on th	maining on the right-of-way, but all occupants have vacated the lands and improvements, and KYTC has physical possession and the											
rights to remov	ghts to remove, salvage, or demolish all improvements and enter on all land. Just Compensation has been paid or deposited with the											
court. All reloca	ourt. All relocations have been relocated to decent, safe, and sanitary housing or that KYTC has made available to displaced persons dequate replacement housing in accordance with the provisions of the current FHWA directive.											
Condition	ement r	ddiai	in accord	ance with the provisions	of the current FHV	VA directive.	Fire Court - A					
The right of you	11 # Z (A	been &	illi seevie	of Way Required with	n exception)							
project has bee	n acquire	d Some	o parcels :	eu, the right to occupy :	and to use all rights	or-way required for	the proper execution of the on has not been obtained, but					
right of entry ha	is been c	htained	the occi	may be pending in coun	t and on other parci	eis tuli legal possessio	on has not been obtained, but as physical possession and right					
to remove, salva	age, or d	emolish	all impro	vements liest Compans	ation has been naid	vacated, and KTTC no	ne court for most parcels. Just					
Compensation (	or all pe	nding pa	arcels will	be paid or deposited w	ith the court prior t	or deposited with the AWARD of construc	rtion contract					
Conditio	n#3(A	ddition	al Right	of Way Required wit	h Exception)	NAME OF CONSTITUTE	tion contract					
The acquisition	or right o	of occup	ancy and	use of a few remaining	narcels are not com	unlete and/or rome s	parcels still have occupants. All					
remaining occur	pants ha	ve had r	eplaceme	nt housing made availa	ble to them in accor	dance with 49 CFR 7	A 204 KYTC is hereby					
requesting auth	orization	to adve	ertise this	project for bids and to	proceed with bid le	ting even though the	e necessary right of way will not					
be fully acquired	i, and/o	r some o	occupants	will not be relocated, a	nd/or the just comp	ensation will not be	paid or deposited with the					
court for some (	parcels u	ntil afte	r bid letti	ng. KYTC will fully meet	all the requirement	s outlined in 23 CFR	635.309(c)(3) and 49 CFR					
24.102(j) and w	ll expedi	te comp	oletion of	all acquisitions, relocati	ons, and full payme	nts after bid letting a	and prior to					
			tract or fo	rce account construction	ın.							
Total Number of Pa		*	0	EXCEPTION (S) Parcel #	ANTICIP	ATED DATE OF POSSESSI	DN WITH EXPLANATION					
Number of Parcels	That Have	Been Acq	uired	0			50 M ST 10 10 10 10 10 10 10 10 10 10 10 10 10					
Signed Deed Condemnation			0	0								
Signed ROE			0	0								
Notes/ Comment	s (Use Ad	ditional !										
	•			• • • • • • • • • • • • • • • • • • • •								
							1					
	I PA R	N Proje	ect Mana	ger	7	Diebe of Mon Cu						
Printed Name		v r roje	CC IVIAIIA	gei	Printed Name	Right of Way Su	pervisor					
Signature						Ceil Dy	W. カレ					
					Signature							
Date					Date	5/33/301	7					
m.2	Righ	t ot Wa	y Directo	or	FHWA							
Printed Name	(	CAH	Coy		Printed Name	No Class	ature Required					
Signature	1) 20	a Co	4 69	Rust	Signature	as per	FHWA-KYTC					
Date	51	24/1	۲٦		Date	Current Stev	vardship Agreement					
100		1937 - 27			-							



TC 62-226 Rev. 01/2016 Page 1 of 1

	Original		Re-Cert	tificatio	n	RIGHT C	F WAY CERTIFICA	TION			
	ITEM	#			COUNTY	T	CT # (STATE)	PROJECT # (FEDERAL)			
07-0	0434		II.	ESSAMII	NE	FD52 057 01		FBP 6000 080			
PROJE	CT DESCI	RIPTIO	N								
				along va	rious routes						
	Vo Additi										
						. The right of way w	as acquired in accor	dance to FHWA regulations			
undert	the Unifor	m Relo	ation As	sistance	and Real Property Acq	uisitions Policy Act o	of 1970, as amended	. No additional right of way or			
relocat	ion assista	ince we	re requir	ed for th	is project.						
					of Way Required and						
All nec	essary righ	t of wa	y, includi	ng contr	ol of access rights whe	n applicable, have b	een acquired includi	ng legal and physical			
posses	ossession. Trial or appeal of cases may be pending in court but legal possession has been obtained. There may be some improvements										
remain	emaining on the right-of-way, but all occupants have vacated the lands and improvements, and KYTC has physical possession and the ghts to remove, salvage, or demolish all improvements and enter on all land. Just Compensation has been paid or deposited with the										
rights t	o remove,	salvag	e, or dem	olish all	improvements and ent	ter on all land. Just (	Compensation has be	en paid or deposited with the			
adenus	All relocati	ons nav	e oeen r	elocated	to decent, sare, and so ince with the provision	anitary housing or th	nat KYTC has made a	vailable to displaced persons			
					of Way Required wit		VA BIrective.				
							of way required for	the proper execution of the			
project	has been	acquire	d. Some	parceis r	nav he pending in cou	t and on other narc	els full legal noccessi	on has not been obtained, but			
right of	fentry has	been o	btained,	the occu	pants of all lands and i	improvements have	vacated, and KYTC h	as physical possession and right			
to rem	ove, salvag	ge, or d	emolish a	ll impro	/ements. Just Compen	sation has been paid	or deposited with t	he court for most parcels. Just			
Compe	nsation fo	r all per	nding par	cels will	be paid or deposited w	vith the court prior t	AWARD of constru	ection contract			
					of Way Required wi						
The acc	quisition o	r right o	of occupa	ncy and	use of a few remaining	parcels are not con	nplete and/or some	parcels still have occupants. All			
remain	ing occupa	ants hav	e had re	placeme	nt housing made availa	able to them in acco	rdance with 49 CFR	24.204. KYTC is hereby			
reques	ting autho	rization	to adver	tise this	project for bids and to	proceed with bid le	tting even though th	e necessary right of way will not			
be fully	acquired,	and/or	some of	cupants	will not be relocated,	and/or the just com	pensation will not be	paid or deposited with the			
24 102	or some pa	arceis u	ntii atter	bid lettir	ig. KYTC will fully meet	t all the requirement	ts outlined in 23 CFR	635.309(c)(3) and 49 CFR			
AWARE	of the co	netruct	ie compr ios costr	euon or i	all acquisitions, relocat	cions, and full payme	ents after big letting	and prior to			
	mber of Parc			0	EXCEPTION (5) Parcel #		PATED DATE OF POSSESS	ION WITH EXPLANATION			
	of Parcels Th				0			of the care of the			
Signed D	ted			0	0						
Condem				0	0						
Signed RO	OE Comments	illen Ad	distanct St	0	0						
(ADTES)	Comments	fose wa	aitional Si	icet ii ne	cessary)						
								ji ji			
								34			
		I DA DI	N Projec	+ 8.4ama	707		Disha star s				
Drintor	l Name	LFAIN	w Projec	L IVIAIIA	Rei	Printed Name	Right of Way S	upervisor			
							Ceci	Smith			
Signa	ature					Signature		5-2			
Da	ate					Date	5/23/2	1017			
3000		Righ	t of Way	Directo	)r	FHWA					
Printed	i Name	De	1N (	64		Printed Name	No Clean	ture Required			
Signa	ature	1	1	-	2,10			HWA-KYTC			
	ite	1	n Cou	7	CH AND	Signature					
78		-5/	Date Current Stewardship Agreement								



TC 62-226 Rev. 01/2016 Page 1 of 1

X	Original		Re-Co	ertificatio	n	RIGHT O	F WAY CERTIFICA	ATION		
	ITEM	#			COUNTY	The state of the s	CT # (STATE)	PROJECT # (FEDERAL)		
07-0	0434			MADISO	N	FD52 076 01	69 002-013	FBP 6000 080		
PROJ	ECT DESC	RIPTIO	N							
Horiz	ontal Alig	nment	Signin	e alone va	arious routes					
1	No Addit									
						. The right of way w	as acquired in acco	rdance to FHWA regulations		
under	r the Unifor	m Relo	cation /	Assistance	and Real Property Acq	uisitions Policy Act o	f 1970, as amended	1. No additional right of way or		
reloca	ation assist	ance we	re requ	uired for th	nis project.					
					of Way Required an					
All ne	cessary rigi	ht of wa	y, inclu	iding conti	rol of access rights whe	en applicable, have b	een acquired includ	ing legal and physical		
posse	ssion. Trial	or appo	eal of ca	ases may b	e pending in court but	legal possession has	been obtained. Th	ere may be some improvements		
remai	ning on the	right-c	f-way,	but all occ	upants have vacated t	he lands and improve	ements, and KYTC h	as physical possession and the		
rights	to remove	, saivag	e, or de	molish all	Improvements and en	ter on all land. Just C	ompensation has b	een paid or deposited with the		
aden	iato renlaci	rons na ement f	ve beer	in accord	ance with the provision	anitary housing or th	iat KYIC has made ;	available to displaced persons		
					of Way Required wi		VA directive.			
							of-way required fo	r the proper execution of the		
projec	t has been	acquire	d. Som	e parcels	may be pending in cou	rt and on other parce	els full legal nossess	sion has not been obtained, but		
right o	of entry has	been o	btaine	d, the occi	pants of all lands and	improvements have	vacated, and KYTC	has physical possession and right		
to ren	nove, salva	ge, or d	emolisl	ali impro	vements. Just Compen	sation has been paid	or deposited with	the court for most parcels. Just		
Comp	ensation fo	r all pe	nding p	arcels will	be paid or deposited v	with the court prior to	AWARD of constr	uction contract		
	Condition	1#3 (A	dditio	nal Right	of Way Required wi	th Exception)	NECKERSKE			
The ac	cquisition o	r right o	of occu	pancy and	use of a few remaining	g parcels are not com	plete and/or some	parcels still have occupants. All		
remai	ning occup	ants ha	ve had	replaceme	ent housing made avail	able to them in accor	dance with 49 CFR	24.204. KYTC is hereby		
reque	sting autho	rizatior	to adv	ertise this	project for bids and to	proceed with bid let	tting even though t	he necessary right of way will not		
be ful	ly acquired	, and/o	some	occupants	will not be relocated,	and/or the just comp	ensation will not b	e paid or deposited with the		
court	ior some p	arcels u	ntil afti	er bid letti	ng. KYTC will fully mee	t all the requirement	s outlined in 23 CFI	R 635.309(c)(3) and 49 CFR		
A\A/A D	20) and wil 20 of the co	rexpedi	ion con	pietion of	all acquisitions, reloca	tions, and full payme	nts after bid letting	and prior to		
	umber of Parc				EXCEPTION (5) Parcel #		ATER DATE DE BOSSES	SION WITH EXPLANATION		
	r of Parcels T			0 nuired		Airticir	ATEO DATE OF POSSES.	SION WITH EXPLANATION		
Signed		70 (20)	30 X 30 000	0	0					
Conden				0	0					
Signed				0	0					
Notes/	Comments	(Use Ad	ditional	Sheet if ne	cessary)					
								The second secon		
		LPA R	N Proj	ect Mana	ger		Right of Way S	upervisor		
Printe	ed Name					Printed Name	Cocil	Smith		
Sign	nature					Signature		25-2		
0	ate					Date	5/23/8	00/17		
		Righ	t of W/s	ay Directo	or.		FHW/			
Printe	d Name	_	AN	/ A	J1					
	nature	RE	MA	Lon	011	Printed Name		ature Required		
	ate	المعال	m 6	oy by	KI HE	Signature	as per	FHWA-KYTC		
	are	510	411-		,	Date	Current Stew	vardship Agreement		



TC 62-226 Rev. 01/2016 Page 1 of 1

Original		Re-Cert	tificatio	on	RIGHT (	OF WAY CERTIFICA	TION				
ITEN	A #			COUNTY	PROJI	ECT # (STATE)	PROJECT # (FEDERAL)				
07-00434	0	N	/ADISC	N	FD52 076 11	156 004-010	FBP 6000 080				
PROJECT DESC	RIPTIO	N									
Horizontal Alig	-		long v	arious routes							
No Addit											
					v The right of way y	vas acquired in accor	dance to FHWA regulations				
under the Unifo	rm Reloc	ation Ass	istance	and Real Property Ac	quisitions Policy Act	of 1970, as amended	. No additional right of way or				
relocation assist											
				of Way Required ar		The state of the s					
All necessary rig	ht of wa	y, includi	ng cont	rol of access rights wh	en applicable, have b	een acquired includi	ng legal and physical				
possession. Tria	ossession. Trial or appeal of cases may be pending in court but legal possession has been obtained. There may be some improvements										
remaining on th	emaining on the right-of-way, but all occupants have vacated the lands and improvements, and KYTC has physical possession and the ights to remove, salvage, or demolish all improvements and enter on all land. Just Compensation has been paid or deposited with the										
							een paid or deposited with the valiable to displaced persons				
				ance with the provisio			valiable to displaced persons				
				of Way Required w		THE COURT					
						s-of-way required for	the proper execution of the				
project has been	n acquire	d. Some (	parcels	may be pending in cou	urt and on other pard	els full legal possessi	ion has not been obtained, but				
right of entry ha	is been o	btained,	the occ	upants of all lands and	l improvements have	vacated, and KYTC h	as physical possession and right				
to remove, salva	ige, or de	emolish a	il impro	vements. Just Compe	nsation has been paid	d or deposited with t	he court for most parcels. Just				
				be paid or deposited		to AWARD of constru	ction contract				
				of Way Required w		-1-1	1 2111				
remaining occur	or right o	n occupai se had rei	ncy and olacema	use or a rew remaining over about no de avoi	ig parceis are not cor	npiete and/or some	parcels still have occupants. All 24.204. KYTC is hereby				
requesting auth	orization	to adver	tise this	project for bids and t	o proceed with bid le	atting even though th	ne necessary right of way will not				
be fully acquired	d, and/or	some oc	cupants	will not be relocated,	, and/or the just com	pensation will not be	paid or deposited with the				
court for some p	parcels u	ntil after l	bid letti	ng. KYTC will fully med	et all the requiremen	ts outlined in 23 CFR	635.309(c)(3) and 49 CFR				
24.102(j) and wi	ll expedi	te comple	etion of	all acquisitions, reloca	ations, and full payme	ents after bid letting	and prior to				
				orce account construct							
Total Number of Par Number of Parcels 1			0	EXCEPTION (S) Parcel #	ANTICI	PATED DATE OF POSSESS	ION WITH EXPLANATION				
Signed Deed	HINT HOYE !	sean wedan	0	0							
Condemnation			0	0							
Signed ROE			0	0							
Notes/ Comment	s (Use Ad	ditional Sh	ieet if no	ecessary)							
2.7.2	I PA RI	N Projec	t Mana	gar	T	Right of Way S	unandear				
Printed Name		1110,00		1601	Printed Name	T - 1					
Signature	-	-			Signature	Cocil	Smith				
Date						5/5/					
Date	ni-h	- F 10/	0'		Date	<b>\$23/</b> :					
Printed Name		t of Way	Direct	OF	1	FHWA					
	-	AA'L	04	10	Printed Name	No Signati	ure Required				
Signature	ure Signature as per FHWA-KYTC										
Date	S(24(h) Date Current Stewardship Agreement										

## UTILITIES AND RAIL CERTIFICATION NOTE

Fayette, Jessamine, & Madison Counties FD52 034/057/076 92482 01C Valley View Ferry - KY 1974, KY 169, & KY 1156 Item No. 07-434.00

Utility coordination efforts conducted by the project sponsor have determined that no significant utility relocation work is required to complete the project. Any work pertaining to these utility facilities is defined in the bid package and is to be carried out as instructed by the Kentucky Transportation Cabinet. The contractor will be responsible for any coordination or adjustments that are discussed or quantified in the proposal.

THE FOLLOWING RAIL C	OMPANIES HAVE FACILITIES IN CONJUNCTION	WITH THIS PROJECT AS NOTED
☑ No Rail Involved	☐ Minimal Rail Involved (See Below)	☐ Rail Involved (See Below)

#### UNDERGROUND FACILITY DAMAGE PROTECTION – BEFORE YOU DIG

The contractor shall make every effort to protect underground facilities from damage as prescribed in the Underground Facility Damage Protection Act of 1994, Kentucky Revised Statute KRS 367.4901 to 367.4917. It is the contractor's responsibility to determine and take steps necessary to be in compliance with federal and state damage prevention directives. The contractor is instructed to contact KY 811 for the location of existing underground utilities. Contact shall be made a minimum of two (2) and no more than ten (10) business days prior to excavation.

The contractor shall submit Excavation Locate Requests to the Kentucky Contact Center (KY 811) via web ticket entry. The submission of this request does not relieve the contractor from the responsibility of contacting non-member facility owners, whom are to be contacted through their individual Protection Notification Center. It may be necessary for the contractor to contact the County Court Clerk to determine what utility companies have facilities in the area. Non-compliance with these directives can result in the enforcement of penalties.

### <u>SPECIAL CAUTION NOTE – PROTECTION OF UTILITIES</u>

The contractor will be responsible for contacting all utility facility owners on the subject project to coordinate his activities. The contractor will coordinate his activities to minimize and, where possible, avoid conflicts with utility facilities. Due to the nature of the work proposed, it is unlikely to conflict with the existing utilities beyond minor facility adjustments. Where conflicts with utility facilities are unavoidable, the contractor will coordinate any necessary relocation work with the facility owner and the Engineer. The Kentucky Transportation Cabinet maintains the right to remove or alter portions of this contract if a utility conflict occurs.

The utility facilities as noted in the previous section(s) have been determined using data garnered by varied means and with varying degrees of accuracy: from the facility owners, a result of S.U.E., field inspections, and/or reviews of record drawings. The facilities defined may not be inclusive of all utilities in the project scope and are not Level A quality, unless specified as such. It is the contractor's responsibility to verify all utilities and their respective locations before excavating.

Please Note: The information presented in this Utility Note is informational in nature and the information contained herein is not guaranteed.

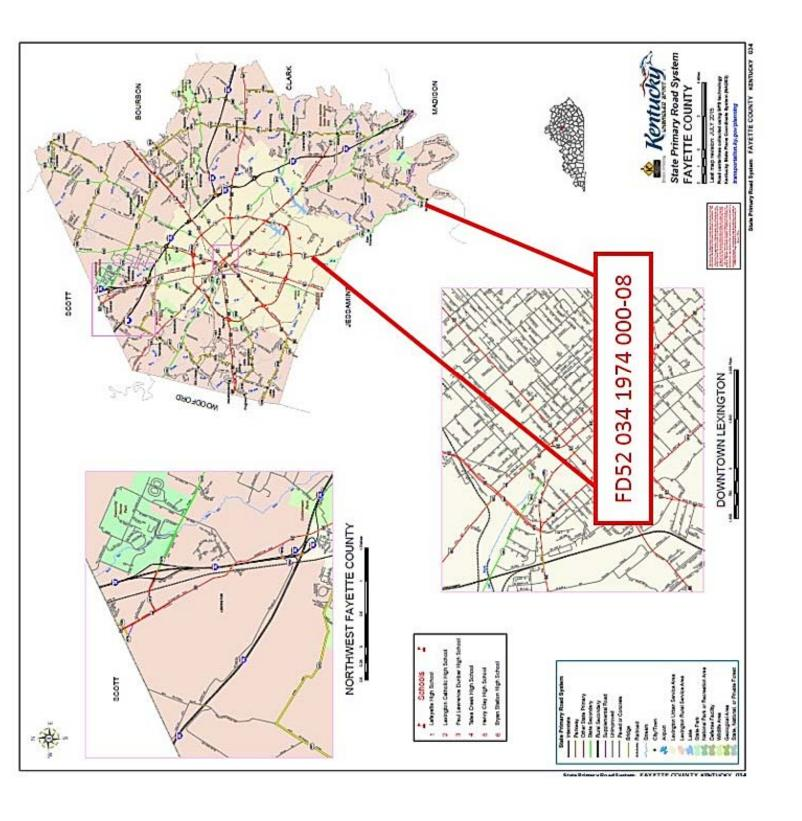
## **UTILITIES AND RAIL CERTIFICATION NOTE**

Fayette, Jessamine, & Madison Counties FD52 034/057/076 92482 01C Valley View Ferry - KY 1974, KY 169, & KY 1156 Item No. 07-434.00

# **AREA UTILITIES CONTACT LIST AS PROVIDED BY KY 811**

Utility Company/Agency	Contact Name	Contact Information
1.		
2.		
3.		

NOTE: The Utilities Contact List is provided as informational only, and may not be a complete list of all Utility Companies with facilities in the project area.

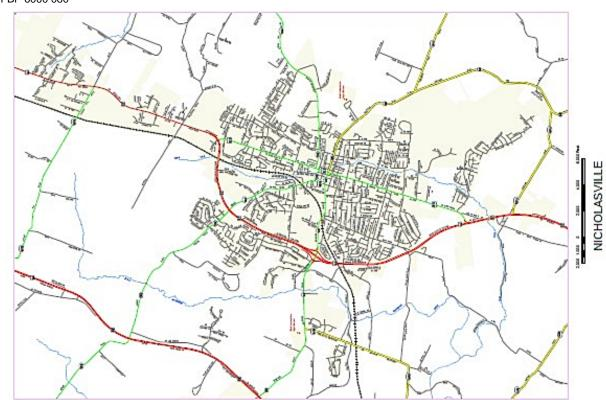


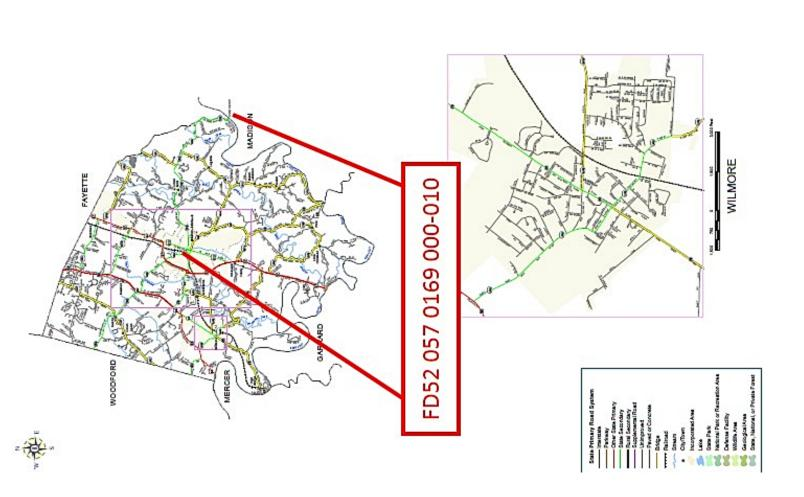


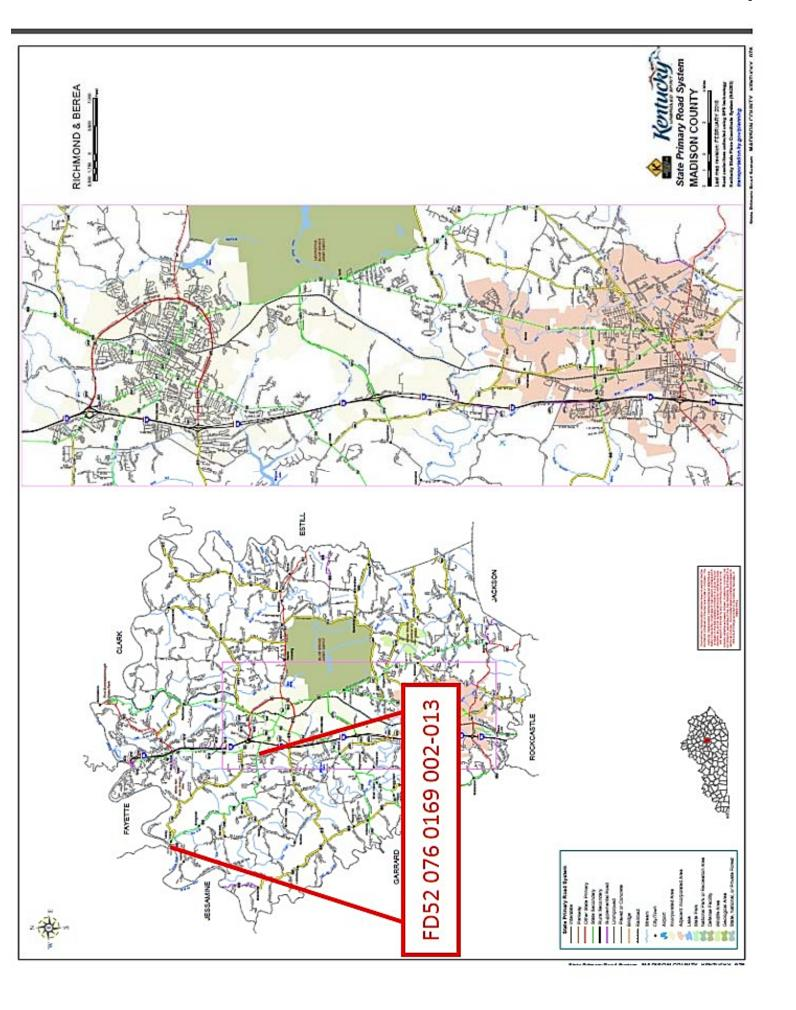


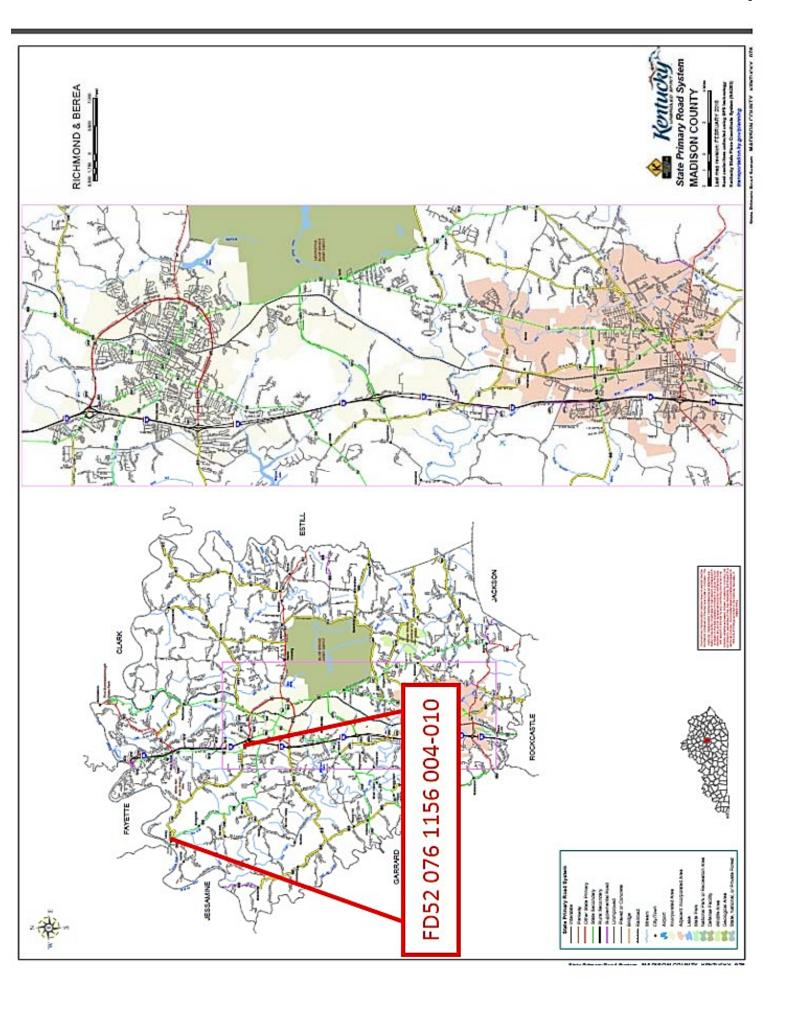












# **Route Summary**

Fayette County:

Route: Milepoints: 0.00 to 7.797 Date:

County KY 1974 4/10/2017



110.50

\*Pictures shown may or may not be correct. They are only used to give a representation of what the sign should look like. The 2009 MUTCD and 2004 Standard Highway Signs (with 2012 Supplement) should be used to design signs. Signs listed as CUSTOM should be manufactured to the attached specifications. Sign descriptions that are bolded have changes to the standard sign.

				Sign descriptions that are bolde	d have ch	anges to the standard s	ign.			
	MUTCD					She	eting Color		0.08 Gauge	0.125 Gauge
Picture	Code	Width (in.)	Height (in.)	Description	Quantity	Background	Text	Type	SqFt	SqFt
Valley View Ferry 10 MILES	CUSTOM	78.00	48.00	Valley View Ferry 10 MILES	1	Green	White	III or IV	0.00	26.00
NO BRIDGE AT RIVER	CUSTOM	78.00	18.00	NO BRIDGE AT RIVER	1	Yellow	Black	III or IV	0.00	9.75
TRUCKS PROHIBITED ON FERRY	CUSTOM	78.00	42.00	TRUCKS PROHIBITED ON FERRY	1	White	Black & Red	III or IV	0.00	22.75
NO TURN AROUND	CUSTOM	78.00	18.00	NO TURN AROUND	1	Yellow	Black	III or IV	0.00	9.75
FERRY HOURS: MON-FRI 6am-6pm SAT-SUN 8am-8pm	CUSTOM	78.00	48.00	Ferry Hours	1	White	Black	III or IV	0.00	26.00
FERRY CLOSED	CUSTOM	78.00	30.00	FERRY CLOSED (flip down sign)	1	Red	White	IX	0.00	16.25
		-								
		<del>                                     </del>								
		1								
		-								
								<u>'</u>		
		<del>                                     </del>			-					
		<u> </u>								
		1								

#### Contract ID: 184300 Page 51 of 114

# **Route Summary**

County: Jessamine

County : County | County | Route : KY 169 | Milepoints: 0.000 to 10.592 | Date : 3/16/2017

3/16/2017

\*Pictures shown may or may not be correct. They are only used to give a representation of what the sign should look like. The 2009 MUTCD and 2004
Standard Highway Signs (with 2012 Supplement) should be used to design signs. Signs listed as CUSTOM should be manufactured to the attached

specifications. Sign descriptions that are bolded have changes to the standard sign.



						Sheeti	ng Color		0.08 Gauge	0.125 Gauge
Picture	MUTCD Code	Width (in.)	Height (in.)	Description	Quantity	Background	Text	Type	SqFt	SqFt
Valley View Ferry 9.5 MILES	сиѕтом	78.00	48.00	Valley View Ferry 9.5 MILES	1	Green	White	III or IV	0.00	26.00
NO BRIDGE AT RIVER	сиѕтом	78.00	18.00	NO BRIDGE AT RIVER	1	Yellow	Black	III or IV	0.00	9.75
TRUCKS PROHIBITED ON FERRY	сиѕтом	78.00	42.00	TRUCKS PROHIBITED ON FERRY	1	White	Black & Red	III or IV	0.00	22.75
NO TURN AROUND	сиѕтом	78.00	18.00	NO TURN AROUND	1	Yellow	Black	III or IV	0.00	9.75
FERRY HOURS:  MON-FRI 6am-6pm SAT-SUN 8am-8pm	сиѕтом	78.00	48.00	Ferry Hours	1	White	Black	III or IV	0.00	26.00
FERRY CLOSED	сиѕтом	78.00	30.00	FERRY CLOSED (flip down sign)	1	Red	White	IX	0.00	16.25
	I-9	30.00	30.00	Vehicle Ferry Terminal	2	Green	White	III or IV	12.50	0.00
<b>→</b>	M6-1	30.00	21.00	RIGHT ARROW	1	Green	White	III or IV	4.38	0.00
2 MILES	сиѕтом	30.00	21.00	2 MILES	1	Green	White	III or IV	0.00	4.38
	R14-5	30.00	30.00	National Truck Network Prohibited	1	White	Black & Red	III or IV	0.00	6.25
ON FERRY	сиѕтом	30.00	21.00	ON FERRY	1	White	Black	III or IV	4.38	0.00
FERRY HOURS: MON-FRI 6am-6pm SAT-SUN 8am-8pm	сиѕтом	48.00	30.00	Ferry Hours	2	White	Black	III or IV	0.00	20.00
FERRY CLOSED	сиѕтом	48.00	30.00	FERRY CLOSED (flip down sign)	1	Red	White	IX	0.00	10.00
NO TRUCK TURN AROUND PAST THIS POINT	сиѕтом	78.00	36.00	NO TRUCK TURN AROUND PAST THIS POINT	1	White	Black	III or IV	0.00	19.50
	W3-1	30.00	30.00	STOP AHEAD	1	Yellow	Black & Red	III or IV	6.25	0.00

FERRY	сиѕтом	30.00	30.00	FERRY	2	Yellow	Black	III or IV	12.50	0.00
500 FEET	W16-2P	18.00	24.00	500 FEET	1	Yellow	Black	III or IV	0.00	3.00
STOP	R1-1	36.00	36.00	STOP	1	Red	White	IX	0.00	9.00
500 FEET	W16-2P	18.00	24.00	100 FEET	1	Yellow	Black	III or IV	0.00	3.00
Kentucky River	сиѕтом	48.00	12.00	Kentucky River	1	Green	White	III or IV	0.00	4.00
NO TOLL  FERRY FUNDED BY:  Kentucky Transportation Cabinet, Fayette, Jessamine, & Madison Counties	сиѕтом	48.00	24.00	NO TOLL Ferry Funded By	1	Green & White	White & Black	III or IV	0.00	8.00
	CUSTOM	24.00	24.00	Boat Launching Prohibited	1	White	Black & Red	III or IV	4.00	0.00
NO BOAT LAUNCHING	сиѕтом	24.00	12.00	NO BOAT LAUNCHING	1	White	Black	III or IV	2.00	0.00
	OM4-1	18.00	18.00	Type 4 Object Marker (End of Roadway)	4	Red	Red	IX	9.00	0.00
FERRY CLOSED	сиѕтом	48.00	30.00	FERRY CLOSED GATE SIGN	1	Red	White	IX	0.00	10.00
				<u> </u>					55.00	207.63

#### Contract ID: 184300 Page 53 of 114

# **Route Summary**

County: Madison

County : County

Route : KY 169 Milepoints: 2 to

Date : 3/16/2017



\*Pictures shown may or may not be correct. They are only used to give a representation of what the sign should look like. The 2009 MUTCD and 2004
Standard Highway Signs (with 2012 Supplement) should be used to design signs. Signs listed as CUSTOM should be manufactured to the attached specifications.

Sign descriptions that are bolded have changes to the standard sign.

Ben Saylor

	I	ı	ecifications.			Sheeti	0.08 Gauge	0.125 Gauge		
Picture	MUTCD Code	Width (in.)	Height (in.)	Description	Quantity	Background	Text	Туре	SqFt	SqFt
Valley View Ferry 10 MILES	сиѕтом	78.00	48.00	Valley View Ferry 10 MILES	1	Green	White	III or IV	0.00	26.00
NO BRIDGE AT RIVER	сиѕтом	78.00	18.00	NO BRIDGE AT RIVER	1	Yellow	Black	III or IV	0.00	9.75
TRUCKS PROHIBITED ON FERRY	сиѕтом	78.00	42.00	TRUCKS PROHIBITED ON FERRY	1	White	Black & Red	III or IV	0.00	22.75
NO TURN AROUND	сиѕтом	78.00	18.00	NO TURN AROUND	1	Yellow	Black	III or IV	0.00	9.75
FERRY HOURS: MON-FRI 6am-6pm SAT-SUN 8am-8pm	сиѕтом	78.00	48.00	Ferry Hours	1	White	Black	III or IV	0.00	26.00
FERRY CLOSED	CUSTOM	78.00	30.00	FERRY CLOSED (flip down signs)	1	Red	White	IX	0.00	16.25
NO TRUCK TURN AROUND PAST THIS POINT	сиѕтом	78.00	36.00	NO TRUCK TURN AROUND PAST THIS POINT	1	White	Black	III or IV	0.00	19.50
	W3-1	30.00	30.00	STOP AHEAD	1	Yellow	Black & Red	III or IV	6.25	0.00
FERRY	сиѕтом	30.00	30.00	FERRY	2	Yellow	Black	III or IV	12.50	0.00
500 FEET	W16-2P	18.00	24.00	500 FEET	1	Yellow	Black	III or IV	0.00	3.00
Kentucky River	сиѕтом	48.00	12.00	Kentucky River	1	Green	White	III or IV	0.00	4.00
NO TOLL FERRY FUNDED BY: Mentucky Transportation Cabinet. Fayette. Jessamine, & Medison Counties	сиѕтом	48.00	24.00	NO TOLL Ferry Funded By	1	Green & White	White & Black	III or IV	0.00	8.00
STOP	R1-1	36.00	36.00	STOP	1	Red	White	IX	9.00	0.00
500 FEET	W16-2P	18.00	24.00	100 FEET	3	Yellow	Black	III or IV	0.00	9.00

	CUSTOM	24.00	24.00	Boat Launching Prohibited	1	White	Black & Red	III or IV	4.00	0.00
NO BOAT LAUNCHING	сиѕтом	24.00	12.00	NO BOAT LAUNCHING	1	White	Black & Red	III or IV	2.00	0.00
	OM4-1	18.00	18.00	Type 4 Object Marker (End of Roadway)	4	Red	Red	IX	9.00	0.00
FERRY HOURS: MON-FRI 6am-6pm SAT-SUN 8am-8pm	CUSTOM	48.00	30.00	Ferry Hours	1	White	Black	III or IV	0.00	10.00
FERRY CLOSED	сиѕтом	48.00	30.00	FERRY CLOSED GATE SIGN	1	Red	White	IX	2.25	0.00
									45.00	164.00

# **Route Summary**

County: Madison

County : County | County | Route : KY 1156 | Milepoints: 4.651 to | Milepoints | County | Cou



\*Pictures shown may or may not be correct. They are only used to give a representation of what the sign should look like. The 2009 MUTCD and 2004
Standard Highway Signs (with 2012 Supplement) should be used to design signs. Signs listed as CUSTOM should be manufactured to the attached
specifications.

Sign descriptions that are bolded have changes to the standard sign.

9.376

Ben Saylor

						Sheeti	ng Color		0.08 Gauge	0.125 Gauge
Picture	MUTCD Code	Width (in.)	Height (in.)	Description	Quantity	Background	Text	Туре	SqFt	SqFt
	I-9	30.00	30.00	Vehicle Ferry Terminal	2	Green	White	III or IV	12.50	0.00
5 MILES	CUSTOM	30.00	24.00	5 MILES	1	Green	White	III or IV	5.00	0.00
	R14-5	30.00	30.00	National Truck Network Prohibited	1	White	Black & Red	III or IV	6.25	0.00
ON FERRY	сиѕтом	30.00	24.00	ON FERRY	1	White	Black	III or IV	5.00	0.00
FERRY HOURS: MON-FRI 6am-6pm SAT-SUN 8am-8pm	сиѕтом	48.00	30.00	Ferry Hours	1	White	Black	III or IV	0.00	10.00
FERRY CLOSED	CUSTOM	48.00	30.00	FERRY CLOSED (flip down sign)	1	Red	White	IX	0.00	10.00
$\rightarrow$	M6-1	30.00	21.00	RIGHT ARROW	1	Green	White	III or IV	4.38	0.00
							_		-	
							-			
							1			
									33.13	20.00

_
ф
$\overline{}$
96
ă

				Actual	Posts							
			Poet	1000	rengui	28		28		28		
				# of Posts		2		2		2		
			Removal		Cuarinty							
				NOTES		See drawing for sign and assembly specifications						
				Sheeting	Type	III or IV	III or IV	III or IV	II or IV	III or IV	ΧI	
			SHEETING	Background Text/Symbol	Color	White	Black	Black & Red	Black	Black	White	
				Background	Color	Green	Yellow	White	Yellow	White	Red	
 FY 17	Date: 4/10/2017	Creator: Ben Saylor	SIGN TYPE, SIZE, AND DESCRIPTION	NOEdidosady Evat	IEAL / DESCRIPTION	Valley View Ferry 10 MILES	NO BRIDGE AT RIVER	TRUCKS PROHIBITED ON FERRY	NO TURN AROUND	Ferry Hours	FERRY CLOSED (flip down sign)	
7.797	Date:	Creator:	TYPE, SIZE,	0.1 Sc	25 Ft	26.00	9.75	22.75	9.75	26.00	16.25	
to 7.7	oted		SIGN	Size (in) Size	08  Ft  I	48	18	42	18	48	30	
0	herwise no spector.				M and	8/ W	M 78	8/ W	M 78	8/ W	M 78	
-	*signs are logged facing direction of travel, unless otherwise noted **Lateral offset to be determined in field by inspector.	om of sign		Cho Danies   coiteout   coiteout	MOLCO	CUSTOM	CUSTOM	CUSTOM	CUSTOM	CUSTOM	CUSTOM	
MP:	ion of traw termined in	n is to bott		coltac/	ומו אבו ווכי		5 ft		5 ft		5 ft	
	acing direct et to be de	***Height given is to bottom of sign		tuoriso Li		**# 9		e ft**		**#4		
KY 1974	e logged fa	+**	7			2 R		9 K		7 R		
KY.	*signs are		SIGN LOCATION	0	LOIN	-84.49692		-84.49669		-84.49637		
			SIG	+~	רפו	37.96917		37.96830		37.96707		
1	CKY	E		Route Log	MP	7.760		7.699		7.614		
	KENTUCI	CABIN		Ro	Dir.	1 S		2 S		3 S		
	10		Ц	L		L	Ш	L	Ш	L	Ш	Ш



Valley View Ferry Sign & Electrical Project FY 17

Proposed

Fayette County

	Barco	1	1	1	1	1	1	1	τ	1	I	1	τ	1	1	1	1	1	1	1	1	1	1	τ	1	1	τ	1	I	T	I	1					
	Actual Length																																				
	Actual Posts																																				
	Post Length	56		56		56		12		12		12		24		24	12			12			20		10												
	# of Posts	2		2		2		1		1		1		2		2	1			1			2		1		0	0	0	0	0	0					
leycomod																																					
	NOTES	See drawing for sign and assembly specifications				See drawing for sign and assembly specifications		See drawing for sign and assembly specifications	See drawing for sign and assembly specifications		See drawing for sign and assembly specifications	See drawing for sign and assembly specifications	On flasher assembly			On flasher assembly		See drawing for sign and assembly specifications																			
	Sheeting Type	II or IV	III or IV	III or IV	III or IV	III or IV	X	III or IV	III or IV	III or IV	III or IV	III or IV	III or IV	III or IV	×	III or IV	III or IV	III or IV	III or IV	X	III or IV	III or IV	III or IV	III or IV	III or IV	III or IV	X	III or IV	X	X	XI	×					
SHEETING	Text/Symbol Color	White	Black	Black & Red	Black	Black	White	White	White	White	White	Black & Red	Black	Black	White	Black	Black & Red	Black	Black	White	Black	Black	White	White & Black	Black & Red	Black	Red	Black	Red	Red	White	Red					
	Background T. Color	Green	Yellow	White B	Yellow	White	Red	Green	Green	Green	Green	White	White	White	Red	White	Yellow	Yellow	Yellow	Red	Yellow	Yellow	Green	Green & White W	H	White	Red	White	Red	Red	Red	Red					
E, AND DESCRIPTION	TEXT / DESCRIPTION	Valley View Ferry 9.5 MILES	NO BRIDGE AT RIVER	TRUCKS PROHIBITED ON FERRY	NO TURN AROUND	Ferry Hours	FERRY CL	Vehicle Ferry Terminal	RIGHT ARROW	Vehicle Ferry Terminal	2 MILES	National Truck Network Prohibited	ON FERRY	Ferry Hours	FERRY CLOSED (flip down sign)	NO TRUCK TURN AROUND PAST THIS POINT	STOP AHEAD	FERRY	500 FEET	STOP	FERRY	100 FEET	Kentucky River	NO TOLL Ferry Funded By	Boat Launching Prohibited	NO BOAT LAUNCHING	Type 4 Object Marker (End of Roadway)	Ferry Hours	Type 4 Object Marker (End of Roadway)	Type 4 Object Marker (End of Roadway)	FERRY CLOSED GATE SIGN	Type 4 Object Marker (End of Roadway)					
SIGN TYPE, SIZE, AND	0.125 SqFt	26.00	9.75	22.75	9.75	26.00	16.25			6.25	4.38	6.25		10.00	10.00	19.50			3.00	9.00		3.00	4.00	8.00				10.00			10.00						
SIGN	0.08 SqFt							6.25	4.38				4.38				6.25	6.25			6.25				4.00	2.00	2.25		2.25	2.25		2.25					
	Size (in) W H	3 48	3 18	3 42	3 18	_	30	30	) 21	30	) 21	30	) 21	30	3 30	36	30	30	3 24	98 9	30	3 24	Н	3 24	1 24	1 12	3 18	30	3 18	3 18	30	3 18				$\perp$	
	MUTCD Code W	CUSTOM 78	1-9 30	M6-1 30	08 6-1	CUSTOM 30	R14-5 30	CUSTOM 30	CUSTOM 48	CUSTOM 48	CUSTOM 78	W3-1 30	CUSTOM 30	W16-2P 18	R1-1 36	CUSTOM 30	W16-2P 18	CUSTOM 48	CUSTOM 48	Н	CUSTOM 24	OM4-1 18	CUSTOM 48	OM4-1 18	OM4-1 18	CUSTOM 48	OM4-1 18				+						
	Vertical MU	Ü	5 ft CI	D	5ft CI	H	5ft CI		5 ft	-	5 ft CI		5ft CI	ŭ	5ft CI	5 ft CI	5 ft	ט	۸		ט	۸	O	5ft CI	Ü	5ft CI	1ft (	9 in Cl	1 ft (	1ft (	9 in Cl	1ft (				+	
		2 to 6 ft**		2 to 6 ft**		2 to 6 ft**		2 to 6 ft**		2 to 6 ft**		2 to 6 ft**		2 to 6 ft**	-	2 to 6 ft**	2 to 6 ft**	FLASHER			FLASHER		2 to 6 ft**		2 to 6 ft**			0,			5					_	
	Location Horizontal	R 2 to		R 2 to		R 2 to		R 2 to		R 2to		R 2to		R 2to		R 2 to	R 2to	FLA			R FLA		R 2 to		L 2to		7	1	1	R	R	~				+	
CATION	Long Lo	-84.55213		-84.55141		-84.55080		-84.43873		-84.43728		-84.43693		-84.43593		-84.434378	-84.437668	-84.43724			-84,43646	_	-84.43669		-84.43646		-84.43653										
SIGN LOCATION	Lat	37.88257 -8		37.88275 -8		37.88293 -8		37.872968		37.87104 -8		37.870708		37.869948		37.868316 -84	37.848467 -84	37.848388			37.84787 -8		37.84821 -8		37.84790 -8		37.84806 -8									$\frac{1}{1}$	
	Н	-		Н		-		-				H		H			Т	Н		00.	Н		Н		Н		Н									+	
	Route Log Dir. MP	S 9.363		S 9.326		S 9.290		s 2.000		S 1.870	H	S 1.841		S 1.766		S 1.625	S 0.04	S 0.033		S 0.000	S 0.000		S 0.000		S 0.000		S 0.000		H							$\frac{1}{1}$	
	OI D	1		2 .		3		4		2		9		7	_	8	6	94 S		10	10A	_	11 3		12		GATE 3							1	1	+	-



Valley View Ferry Sign & Electrical Project FY 17

10.592

**Proposed Signs** 

Jessamine County

\*signs are logged facing direction of travel, unless otherwise noted
\*\*Lateral offset to be determined in field by inspector.
\*\*Height given is to bottom of sign

Date: 3/16/2017 Creator: Ben Saylor

adison County		Proposed Signs	Signs		Valley View Ferry Sign & Electrical Project
169	MP:	2.215	to	12.449	FY 17
e logged facing direction of travel, unless otherwise noted	ection of travel,	unless otherwise	a noted	Date	Date: 2/16/2017

	Actu																														
	Actual																														
	Post Length	26		56		56				24				20		10			10	10											
	# of Posts	2		2		2				2				2		1			1	1	0	0	0	0	0	0					
Remova																															
	NOTES	See drawing for sign and assembly specifications	REMOVED FROM PROJECT	REMOVED FROM PROJECT	See drawing for sign and assembly specifications	On Flasher	On flasher assembly		See drawing for sign and assembly specifications	See drawing for sign and assembly specifications	Installed on separte post next to flasher	On flasher assembly		See drawing for sign and assembly specifications																	
	Sheeting	II or IV	III or IV	III or IV	III or IV	III or IV	XI			III or IV	III or IV	III or IV	III or IV	III or IV	III or IV	XI	III or IV	III or IV	III or IV	III or IV	ΙX	III or IV	XI	ΙX	X	IX					
SHEETING	Text/Symbol Color	White	Black	Black & Red	Black	Black	White			Black	Black & Red	Black	Black	White	/hite & Black	White	Black	Black	Black & Red	Black & Red	Red	Black	Red	Red	White	Red					
	Background 1	Green	Yellow		Yellow	White	Red			White	Yellow	Yellow	Yellow	Green	Green & White White & Black	Red	Yellow	Yellow	White	White	Red	White	Red	Red	Red	Red					
e, size, and description	TEXT / DESCRIPTION	Valley View Ferry 10 MILES	NO BRIDGE AT RIVER	TRUCKS PROHIBITED ON FERRY	NO TURN AROUND	Ferry Hours	FERRY CLOSED (flip down signs)			NO TRUCK TURN AROUND PAST THIS POINT	STOP AHEAD	FERRY	500 FEET	Kentucky River	NO TOLL Ferry Funded By	STOP	FERRY	500 FEET	Boat Launching Prohibited	NO BOAT LAUNCHING	Type 4 Object Marker (End of Roadway)	Ferry Hours	Type 4 Object Marker (End of Roadway)	Type 4 Object Marker (End of Roadway)	FERRY CLOSED GATE SIGN	Type 4 Object Marker (End of Roadway)					
SIGN TYPE, SIZE	0.125 SqFt	26.00	9.75	22.75	9.75	26.00	16.25			19.50			3.00	4.00	8.00			3.00				10.00			10.00						
SIGN	0.08 SqFt										6.25	6.25				00'6	6.25		4.00	2.00	2.25			2.25		2.25					
	Size (in) W	78 48	78 18	78 42	78 18	78 48	78 30			28 36	30 30	30 30	18 24	48 12	48 24	98 98	30 30	18 24	24 24	24 12	18 18	48 30	18 18	18 18	Н	18 18				+	+
	MUTCD Code V	CUSTOM 7			CUSTOM 7	W3-1 3	CUSTOM 3	W16-2P 1	CUSTOM 4	CUSTOM 4	R1-1 3	Н	W16-2P 1	CUSTOM 2	CUSTOM 2	OM4-1 1	CUSTOM 4		OM4-1 1	-	OM4-1 1										
	Vertical	7	5ft CL	כר	5ft CL	บ	5ft CL			2 ft CL	5 ft \	บ	W	บ	5ft CL	5 ft	כר	W	טר	5ft CL	1ft 0	9 in CL	1 ft 0	1 ft 0	Н	1 ft 0					1
	Location Horizontal Ve	4 to 6 ft**		4 to 6 ft**		4 to 6 ft**				4 to 6 ft**	4 to 6 ft**	FLASHER			2 to 3 ft**	2 to 3 ft**	FLASHER		2 to 3 ft**			_									
	cation Ho	R 4		R 4		R 4				R 4	R 4	R FI	-	К	2	R 2	R FI		L 2	7	1	1	7	К	R	8					
ATION	Long	-84.33273		-84.33327		-84.33378				-84.42599		-84,43421		-84.43462		-84.43516	-84.43516		-84.43620		-84.43433										
SIGN LOCATION	Lat	37.76607 -8		37.76616 -8		37.76628				37.84306		37.84715 -8		37.84717 -8		37.84685 8	37.84685 -8		37.84780		37.84718 -8										1
	Route Log	2.244		2.272		2.299				11.848	12.430	12,449		12.449		12.449	12,449		12.449		12.449										
	Rot Dir.	z		Z		z				z	Z	z		z		Z	Z		z		Z								]	1	1
		1	ı			1	ı		1			_			1		_		ı_		ш									- 1	- 1



Valley Viev Proposed Signs Sign & Electri	P: 5 to 9.376 <b>FY 1</b>
Madison County Pro	MP:

				Domo	Quant											
					NOTES		See drawing for sign and assembly specifications		See drawing for sign and assembly specifications	See drawing for sign and assembly specifications	See drawing for sign and assembly specifications					
					Sheeting Type	III or IV	III or IV	III or IV	III or IV	III or IV	X	III or IV	III or IV			
				SHEETING	Background Text/Symbol Color Color	White	White	Black & Red	Black	Black	White	White	White			
		-			Background Color	Green	Green	White	White	White	Red	Green	Green			
Sign & Electrical Project	FY 17	Date: 3/16/2017	Creator: Ben Saylor	SIGN TYPE, SIZE, AND DESCRIPTION	TEXT / DESCRIPTION	Vehicle Ferry Terminal	5 MILES	National Truck Network Prohibited	ON FERRY	Ferry Hours	FERRY CLOSED (flip down sign)	Vehicle Ferry Terminal	RIGHT ARROW			
	92	Date:	Creator:	YPE, SIZE,	0.125 SqFt					10.00	10.00					
	9.376	Б		. NDIS	0.08 SqFt	6.25	5.00	6.25	5.00			6.25	4.38			
Signs	to	wise noted tor.			Size (in) W H	0E C	24	OE C	24	30	30	OE C	21			
Proposed Signs	5	vel, unless otherwise in field by inspector.	ım of sign		MUTCD Code	0E 6-I	CUSTOM 30	R14-5 30	CUSTOM 30	CUSTOM 48	CUSTOM 48	0E 6-I	M6-1 30			
	MP:	on of trave ermined ir	is to botto				5 ft		2 ft		2 ft		5 ft			
Madison County	2	*signs are logged facing direction of travel, unless otherwise noted ***Lateral offset to be determined in field by inspector.	***Height given is to bottom of sign		Location Horizontal Vertical	R 2 to 6 ft**		R 2 to 6 ft**		R 2 to 6 ft**		R 2 to 6 ft**				
Madiso		gns are lo **Late		CATION	Long Loc	-84		-84		-84		-84				
	KY 1156	is*		SIGN LOCATION	Lat	38		38		38		38				
	×	NOI			Log MP	4.663		4.692		4.718		9.333				
1	2	ENTUCKY ISPORTAT			Route Log Dir. MP	Μ		Μ		^		Μ				
1	/	TRAP			ID	1		2		3		4				



# PART II

# SPECIFICATIONS AND STANDARD DRAWINGS

# **SPECIFICATIONS REFERENCE**

Any reference in the plans or proposal to previous editions of the *Standard Specifications* for Road and Bridge Construction and Standard Drawings are superseded by Standard Specifications for Road and Bridge Construction, Edition of 2012 and Standard Drawings, Edition of 2016.

# SUPPLEMENTAL SPECIFICATIONS

The contractor shall use the Supplemental Specifications that are effective at the time of letting. The Supplemental Specifications can be found at the following link:

http://transportation.ky.gov/Construction/Pages/Kentucky-Standard-Specifications.aspx

#### SPECIAL NOTE FOR BARCODE LABEL ON PERMANENT SIGNS

- **1.0 DESCRIPTION.** Install barcode label on sheeting signs. Section references herein are to the Department's 2012 Standard Specifications for Road and Bridge Construction.
- **2.0 MATERIALS.** The Department will provide the Contractor with a 2 inch x 1 inch foil barcode label for each permanent sheeting sign. A unique number will be assigned to each barcode label.

The Contractor shall contact the Operations and Pavement Management Branch in the Division of Maintenance at (502) 564-4556 to obtain the barcode labels.

**3.0 CONSTRUCTION.** Apply foil barcode label in the lower right quadrant of the sign back. Signs where the bottom edge is not parallel to the ground, the lowest corner of the sign shall serve as the location to place the barcode label. The barcode label shall be placed no less than one-inch and no more than three inches from any edge of the sign. The barcode must be placed so that the sign post does not cover the barcode label.

Barcodes shall be applied in an indoor setting with a minimum air temperature of 50°F or higher. Prior to application of the barcode label, the back of the sign must be clean and free of dust, oil, etc. If the sign is not clean, an alcohol swab shall be used to clean the area. The area must be allowed to dry prior to placement of the barcode label.

Data for each sign shall include the barcode number, MUTCD reference number, sheeting manufacturer, sheeting type, manufacture date, color of primary reflective surface, installation date, latitude and longitude using the North American Datum of 1983 (NAD83) or the State Plane Coordinates using an x and y ordinate of the installed location.

Data should be provided electronically on the TC 71-229 Sign Details Information and TC 71-230 Sign Assembly Information forms. The Contractor may choose to present the data in a different format provided that the information submitted to the Department is equivalent to the information required on the Department TC forms. The forms must be submitted in electronic format regardless of which type of form is used. The Department will not accept PDF or handwritten forms. These completed forms must be submitted to the Department prior to final inspection of the signs. The Department will not issue formal acceptance for the project until the TC 71-229 and TC-230 electronic forms are completed for all signs and sign assemblies on the project.

**4.0 MEASUREMENT.** The Department will measure all work required for the installation of the barcode label and all work associated with completion and submission of the sign inventory data (TC 71-229 and TC 71-230).

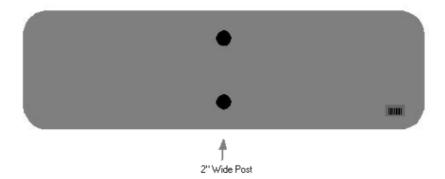
The installation of the permanent sign will be measured in accordance to Section 715.


**5.0 PAYMENT.** The Department will make payment for the completed and accepted quantities under the following:


CodePay ItemPay Unit24631ECBarcode Sign InventoryEach

The Department will not make payment for this item until all barcodes are installed and sign inventory is complete on every permanent sign installed on the project. The Department will make payment for installation of the permanent sign in accordance to Section 715. The Department will consider payment as full compensation for all work required under this special note.

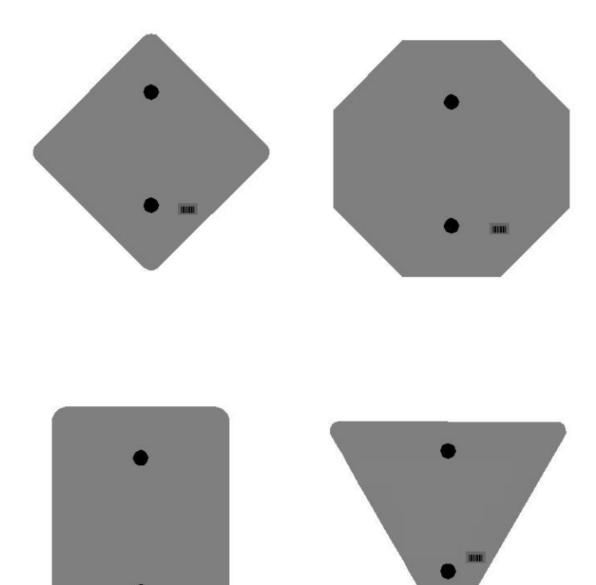
# One Sign Post





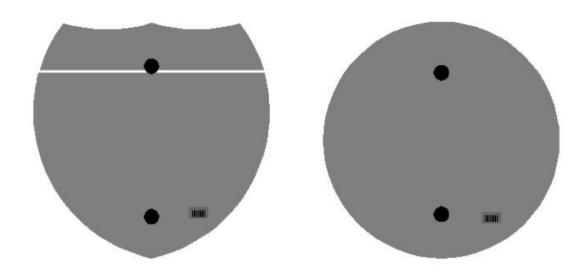


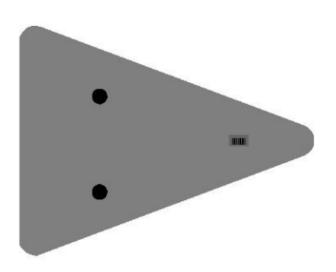
One Sign Post



VARIOUS COUNTIES FBP 6000 080

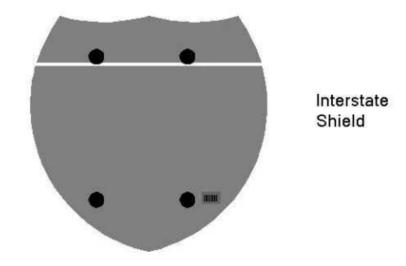
One Sign Post

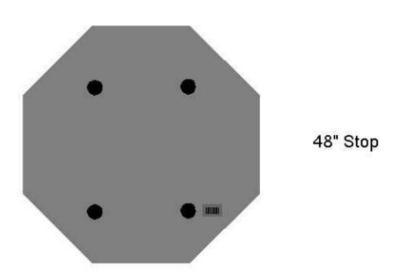




VARIOUS COUNTIES FBP 6000 080

# Double Sign Post






# 2 Post Signs







# 2016 KENTUCKY STANDARD DRAWINGS SUPPLEMENTS TO STANDARD SPECIFICATIONS TABLE OF CONTENTS

# ROADWAY

ROADWAY	
~ BARRIERS ~	
GUARDRAIL AND BRIDGE END DRAINAGE	
GUARDRAIL AND BRIDGE END DRAINAGE FOR SINGLE STRUCTURES	RBR-001-08
GUARDRAIL AND BRIDGE END DRAINAGE FOR TWIN STRUCTURES	
LAYOUT OF GUARDRAIL AT TWIN STRUCTURES (DEPRESSED MEDIAN)	
GUARDRAIL TRANSITION FROM NORMAL SHOULDER TO NARROW BRIDGE	
GOTADIANE TRANSPITORTROWTVOKWIE SHOULDER TO WIRKOW DRIDGE	
GUARDRAIL CONNECTORS TO BRIDGE ENDS	
GUARDRAIL CONNECTOR TO BRIDGE END TYPE A COMPONENTS	RBC-002-03
GUARDRAIL CONNECTOR TO BRIDGE END TYPE A AND A-1 COMPONENTS	RBC-003-08
GUARDRAIL CONNECTOR TO BRIDGE END TYPE D	
GUARDRAIL CONNECTOR TO BRIDGE END TYPE A	
GUARDRAIL CONNECTOR TO BRIDGE END TYPE A-1	
GUARDRAIL CONNECTOR TO CONCRETE MEDIAN BARRIER END	RBC-100-04
CONNECTION DETAILS OF CRASH CUSHION TYPE VI TO DOUBLE FACE GUARDRAIL	RBC-110-11
ENERGY ABSORPTION DEVICES	
CRASH CUSHION TYPE VII CLASS B AND C (ONE & TWO DIRECTION)	
CRASH CUSHION TYPE VI (ONE & TWO DIRECTION)	RBE-060-14
CONCRETE MEDIAN BARRIER END	
CONCRETE MEDIAN BARRIER END FOR CRASH CUSHION TYPE IX	RBE-070-06
ENERGY ABSORPTION DEVICES (CONTINUED)	
CRASH CUSHION TYPE VI-BT	
CRASH CUSHION TYPE IX	RBE-200-06
CRASH CUSHION TYPE IX-A	RBE-205-06
TVDICAL DADDIED INSTALLATIONS	
TYPICAL BARRIER INSTALLATIONS  TYPICAL GUARDRAIL INSTALLATIONS	DDI 001 11
TYPICAL GUARDRAIL INSTALLATIONS	
TYPICAL INSTALLATION FOR GUARDRAIL END TREATMENT TYPE 2A	
GUARDRAIL INSTALLATION AT BRIDGE COLUMNS	
GUARDRAIL INSTALLATION AT SIGN SUPPORTSCRASH CUSHION TYPE IX INSTALLATION AT MEDIAN PIERS (DEPRESSED MEDIAN)	
CRASH CUSHION TYPE IX INSTALLATION AT MEDIAN PIERS (DEPRESSED MEDIAN)	KBI-007-09
CONCRETE MEDIAN BARRIERS	
CONCRETE MEDIAN BARRIER FIXED-FORM OR SLIP-FORM (PERMANENT)	RBM-001-10
CONCRETE MEDIAN BARRIER PRECAST (PERMANENT - NEW PAVEMENT)	
CONCRETE MEDIAN BARRIER PRECAST (PERMANENT – EXISTING PAVEMENT)	
CONCRETE MEDIAN BARRIER SYMMETRICAL & ASYMMETRICAL SEPARATE AND TRA	
DETAILS	
DELINEATORS FOR CONCRETE BARRIERS	
CONCRETE MEDIAN BARRIER FIXED-FORM OR SLIP-FORM (PERMANENT) (50" TALL WA	
CONTROLLED WILDOW TOTAL TOTAL TOTAL (1 ENGINE E	*
CONCRETE MEDIAN BARRIER PRECAST (PERMANENT) (50" TALL WALL)	

CONCRETE MEDIAN BARRIER SYMMETRICAL & ASYMMETRICAL SEPARATE AND TRA	ANSITION
DETAILS (50" TALL WALL)	RBM-060-01
CONCRETE BARRIER WALL TYPE 9T (TEMPORARY)	
BOX BEAM STIFFENING OF TEMPORARY CONCRETE BARRIER	
CURB TO BARRIER WALL TRANSITION	RBM-130-05
GUARDRAIL HARDWARE	
STEEL BEAM GUARDRAIL ("W"-BEAM)	RBR-001-12
GUARDRAIL COMPONENTS	RBR-005-11
GUARDRAIL TERMINAL SECTIONS	RBR-010-06
STEEL GUARDRAIL POSTS	RBR-015-05
TIMBER GUARDRAIL POSTS	
GUARDRAIL END TREATMENT TYPE 1	RBR-020-06
GUARDRAIL END TREATMENT TYPE 2A	RBR-025-05
GUARDRAIL END TREATMENT TYPE 3	RBR-030-05
GUARDRAIL END TREATMENT TYPE 3 PIPE DRAINAGE DETAIL	RBR-031-01
GUARDRAIL END TREATMENT TYPE 3 ALTERNATE ANCHOR	RBR-032
GUARDRAIL END TREATMENT TYPE 4A	RBR-035-11
GUARDRAIL END TREATMENT TYPE 7	RBR-050-07
GUARDRAIL END TREATMENT TYPE 7 ALTERNATE ANCHOR	RBR-051
DELINEATORS FOR GUARDRAIL	
DELINEATORS AT NARROW SHOULDER BRIDGES	
STEEL BEAM GUARDRAIL (THRIE BEAM)	
~ DRAINAGE ~	
BOX INLETS AND OUTLETS	
BOX INLETS AND OUTLETS  DROP BOXES	
BOX INLETS AND OUTLETS <u>DROP BOXES</u> DROP BOX INLET TYPE 1	RDB-001-12
<u>DROP BOXES</u>	
DROP BOXES DROP BOX INLET TYPE 1	RDB-002-12
DROP BOX INLET TYPE 1	RDB-002-12 RDB-003-08
DROP BOXES  DROP BOX INLET TYPE 1  DROP BOX INLET TYPE 2  DROP BOX INLET TYPE 3	RDB-002-12 RDB-003-08 RDB-004-10
DROP BOXES  DROP BOX INLET TYPE 1	RDB-002-12 RDB-003-08 RDB-004-10 RDB-005-09
DROP BOXES  DROP BOX INLET TYPE 1  DROP BOX INLET TYPE 2  DROP BOX INLET TYPE 3  DROP BOX INLET TYPE 4  DROP BOX INLET TYPE 5A-5B-5C-5D-5E AND 5F  DROP BOX INLET TYPE 6A-6B-6C-6D-6E AND 6F	RDB-002-12 RDB-003-08 RDB-004-10 RDB-005-09 RDB-006-08
DROP BOXES  DROP BOX INLET TYPE 1  DROP BOX INLET TYPE 2  DROP BOX INLET TYPE 3  DROP BOX INLET TYPE 4  DROP BOX INLET TYPE 5A-5B-5C-5D-5E AND 5F  DROP BOX INLET TYPE 6A-6B-6C-6D-6E AND 6F  DROP BOX INLET TYPE 7 (LAYOUT & STEEL PATTERN)	RDB-002-12 RDB-003-08 RDB-004-10 RDB-005-09 RDB-006-08 RDB-007-03
DROP BOXES  DROP BOX INLET TYPE 1  DROP BOX INLET TYPE 2  DROP BOX INLET TYPE 3  DROP BOX INLET TYPE 4  DROP BOX INLET TYPE 5A-5B-5C-5D-5E AND 5F  DROP BOX INLET TYPE 6A-6B-6C-6D-6E AND 6F	RDB-002-12 RDB-003-08 RDB-004-10 RDB-005-09 RDB-006-08 RDB-007-03 RDB-008-04
DROP BOX INLET TYPE 1 DROP BOX INLET TYPE 2 DROP BOX INLET TYPE 3 DROP BOX INLET TYPE 4 DROP BOX INLET TYPE 5A-5B-5C-5D-5E AND 5F DROP BOX INLET TYPE 6A-6B-6C-6D-6E AND 6F DROP BOX INLET TYPE 7 (LAYOUT & STEEL PATTERN) DROP BOX INLET TYPE 7 (DIMENSION & STEEL CHARTS) DROP BOX INLET TYPE 10	RDB-002-12 RDB-003-08 RDB-004-10 RDB-005-09 RDB-006-08 RDB-007-03 RDB-008-04 RDB-010-07
DROP BOX INLET TYPE 1 DROP BOX INLET TYPE 2 DROP BOX INLET TYPE 3 DROP BOX INLET TYPE 4 DROP BOX INLET TYPE 5A-5B-5C-5D-5E AND 5F DROP BOX INLET TYPE 6A-6B-6C-6D-6E AND 6F DROP BOX INLET TYPE 7 (LAYOUT & STEEL PATTERN) DROP BOX INLET TYPE 7 (DIMENSION & STEEL CHARTS) DROP BOX INLET TYPE 10 DROP BOX INLET TYPE 11	RDB-002-12 RDB-003-08 RDB-004-10 RDB-005-09 RDB-006-08 RDB-007-03 RDB-008-04 RDB-011-07 RDB-011-08
DROP BOX INLET TYPE 1 DROP BOX INLET TYPE 2 DROP BOX INLET TYPE 3 DROP BOX INLET TYPE 4 DROP BOX INLET TYPE 5A-5B-5C-5D-5E AND 5F DROP BOX INLET TYPE 6A-6B-6C-6D-6E AND 6F DROP BOX INLET TYPE 7 (LAYOUT & STEEL PATTERN) DROP BOX INLET TYPE 7 (DIMENSION & STEEL CHARTS) DROP BOX INLET TYPE 10 DROP BOX INLET TYPE 11 DROP BOX INLET TYPE 12 OR 12A	RDB-002-12 RDB-003-08 RDB-004-10 RDB-005-09 RDB-006-08 RDB-007-03 RDB-008-04 RDB-011-07 RDB-011-08 RDB-012-10
DROP BOX INLET TYPE 1 DROP BOX INLET TYPE 2 DROP BOX INLET TYPE 3 DROP BOX INLET TYPE 4 DROP BOX INLET TYPE 5A-5B-5C-5D-5E AND 5F DROP BOX INLET TYPE 6A-6B-6C-6D-6E AND 6F DROP BOX INLET TYPE 7 (LAYOUT & STEEL PATTERN) DROP BOX INLET TYPE 7 (DIMENSION & STEEL CHARTS) DROP BOX INLET TYPE 10 DROP BOX INLET TYPE 11 DROP BOX INLET TYPE 12 OR 12A DROP BOX INLET TYPE 13 (DETAIL SHEET)	RDB-002-12 RDB-003-08 RDB-004-10 RDB-005-09 RDB-006-08 RDB-007-03 RDB-010-07 RDB-011-08 RDB-012-10 RDB-013-07
DROP BOX INLET TYPE 1  DROP BOX INLET TYPE 2  DROP BOX INLET TYPE 3  DROP BOX INLET TYPE 4  DROP BOX INLET TYPE 5A-5B-5C-5D-5E AND 5F  DROP BOX INLET TYPE 6A-6B-6C-6D-6E AND 6F  DROP BOX INLET TYPE 7 (LAYOUT & STEEL PATTERN)  DROP BOX INLET TYPE 7 (DIMENSION & STEEL CHARTS)  DROP BOX INLET TYPE 10  DROP BOX INLET TYPE 11  DROP BOX INLET TYPE 12 OR 12A  DROP BOX INLET TYPE 13 (DETAIL SHEET)  DROP BOX INLET TYPE 13 AND TYPE 16 (FRAME & GRATE DETAILS)	RDB-002-12 RDB-003-08 RDB-004-10 RDB-005-09 RDB-006-08 RDB-007-03 RDB-010-07 RDB-011-08 RDB-012-10 RDB-013-07 RDB-013-07 RDB-014-06
DROP BOX INLET TYPE 1 DROP BOX INLET TYPE 2 DROP BOX INLET TYPE 3 DROP BOX INLET TYPE 4 DROP BOX INLET TYPE 5A-5B-5C-5D-5E AND 5F DROP BOX INLET TYPE 6A-6B-6C-6D-6E AND 6F DROP BOX INLET TYPE 7 (LAYOUT & STEEL PATTERN) DROP BOX INLET TYPE 7 (DIMENSION & STEEL CHARTS) DROP BOX INLET TYPE 10 DROP BOX INLET TYPE 11 DROP BOX INLET TYPE 12 OR 12A DROP BOX INLET TYPE 13 (DETAIL SHEET) DROP BOX INLET TYPE 13 AND TYPE 16 (FRAME & GRATE DETAILS) DROP BOX INLET TYPE 13 (DETAIL & BAR CHART FOR LID)	RDB-002-12 RDB-003-08 RDB-004-10 RDB-005-09 RDB-006-08 RDB-007-03 RDB-010-07 RDB-011-08 RDB-012-10 RDB-013-07 RDB-013-07 RDB-014-06 RDB-015-04
DROP BOX INLET TYPE 1  DROP BOX INLET TYPE 2  DROP BOX INLET TYPE 3  DROP BOX INLET TYPE 4  DROP BOX INLET TYPE 5A-5B-5C-5D-5E AND 5F  DROP BOX INLET TYPE 6A-6B-6C-6D-6E AND 6F  DROP BOX INLET TYPE 7 (LAYOUT & STEEL PATTERN)  DROP BOX INLET TYPE 7 (DIMENSION & STEEL CHARTS)  DROP BOX INLET TYPE 10  DROP BOX INLET TYPE 11  DROP BOX INLET TYPE 12 OR 12A  DROP BOX INLET TYPE 13 (DETAIL SHEET)  DROP BOX INLET TYPE 13 AND TYPE 16 (FRAME & GRATE DETAILS)  DROP BOX INLET TYPE 13 (DETAIL & BAR CHART FOR LID)  DROP BOX INLET TYPE 13 (PIPE CHAMBER - GRADE CONDITION)	RDB-002-12 RDB-003-08 RDB-004-10 RDB-005-09 RDB-006-08 RDB-007-03 RDB-010-07 RDB-011-08 RDB-011-08 RDB-013-07 RDB-013-07 RDB-014-06 RDB-015-04 RDB-016-03
DROP BOX INLET TYPE 1 DROP BOX INLET TYPE 2 DROP BOX INLET TYPE 3 DROP BOX INLET TYPE 4 DROP BOX INLET TYPE 5A-5B-5C-5D-5E AND 5F DROP BOX INLET TYPE 6A-6B-6C-6D-6E AND 6F DROP BOX INLET TYPE 7 (LAYOUT & STEEL PATTERN) DROP BOX INLET TYPE 7 (DIMENSION & STEEL CHARTS) DROP BOX INLET TYPE 10 DROP BOX INLET TYPE 11 DROP BOX INLET TYPE 12 OR 12A DROP BOX INLET TYPE 13 (DETAIL SHEET) DROP BOX INLET TYPE 13 AND TYPE 16 (FRAME & GRATE DETAILS) DROP BOX INLET TYPE 13 (DETAIL & BAR CHART FOR LID) DROP BOX INLET TYPE 13 (PIPE CHAMBER - GRADE CONDITION)	RDB-002-12 RDB-003-08 RDB-004-10 RDB-005-09 RDB-006-08 RDB-007-03 RDB-010-07 RDB-011-08 RDB-012-10 RDB-013-07 RDB-014-06 RDB-015-04 RDB-016-03 RDB-017-03
DROP BOX INLET TYPE 1  DROP BOX INLET TYPE 2  DROP BOX INLET TYPE 3  DROP BOX INLET TYPE 4  DROP BOX INLET TYPE 5A-5B-5C-5D-5E AND 5F  DROP BOX INLET TYPE 6A-6B-6C-6D-6E AND 6F  DROP BOX INLET TYPE 7 (LAYOUT & STEEL PATTERN)  DROP BOX INLET TYPE 7 (DIMENSION & STEEL CHARTS)  DROP BOX INLET TYPE 10  DROP BOX INLET TYPE 11  DROP BOX INLET TYPE 12 OR 12A  DROP BOX INLET TYPE 13 (DETAIL SHEET)  DROP BOX INLET TYPE 13 (ADDITIONAL & BAR CHART FOR LID)  DROP BOX INLET TYPE 13 (PIPE CHAMBER - GRADE CONDITION)  DROP BOX INLET TYPE 13 (PIPE CHAMBER - SAG CONDITION)  DROP BOX INLET TYPE 13 (PIPE CHAMBER - SAG CONDITION)  DROP BOX INLET TYPE 13 (PIPE CHAMBER - SAG CONDITION)	RDB-002-12 RDB-003-08 RDB-004-10 RDB-005-09 RDB-006-08 RDB-007-03 RDB-010-07 RDB-011-08 RDB-012-10 RDB-013-07 RDB-014-06 RDB-015-04 RDB-016-03 RDB-017-03 RDB-018-04
DROP BOX INLET TYPE 1  DROP BOX INLET TYPE 2  DROP BOX INLET TYPE 3  DROP BOX INLET TYPE 4  DROP BOX INLET TYPE 5A-5B-5C-5D-5E AND 5F  DROP BOX INLET TYPE 6A-6B-6C-6D-6E AND 6F  DROP BOX INLET TYPE 7 (LAYOUT & STEEL PATTERN)  DROP BOX INLET TYPE 7 (DIMENSION & STEEL CHARTS)  DROP BOX INLET TYPE 10  DROP BOX INLET TYPE 11  DROP BOX INLET TYPE 12 OR 12A  DROP BOX INLET TYPE 13 (DETAIL SHEET)  DROP BOX INLET TYPE 13 (DETAIL SHEET)  DROP BOX INLET TYPE 13 (PIPE CHAMBER - GRADE CONDITION)  DROP BOX INLET TYPE 13 (PIPE CHAMBER - SAG CONDITION)  DROP BOX INLET TYPE 13 (ADDITIONAL STEEL - RISER)  DROP BOX INLET TYPE 13 (ADDITIONAL STEEL - CHAMBER)	RDB-002-12 RDB-003-08 RDB-004-10 RDB-005-09 RDB-006-08 RDB-007-03 RDB-010-07 RDB-011-08 RDB-012-10 RDB-013-07 RDB-014-06 RDB-015-04 RDB-015-04 RDB-017-03 RDB-018-04 RDB-018-04 RDB-019-04
DROP BOXES  DROP BOX INLET TYPE 1  DROP BOX INLET TYPE 2  DROP BOX INLET TYPE 3  DROP BOX INLET TYPE 4  DROP BOX INLET TYPE 4  DROP BOX INLET TYPE 6A-6B-5C-5D-5E AND 5F.  DROP BOX INLET TYPE 6A-6B-6C-6D-6E AND 6F.  DROP BOX INLET TYPE 7 (LAYOUT & STEEL PATTERN)  DROP BOX INLET TYPE 7 (DIMENSION & STEEL CHARTS)  DROP BOX INLET TYPE 10  DROP BOX INLET TYPE 11  DROP BOX INLET TYPE 12 OR 12A  DROP BOX INLET TYPE 13 (DETAIL SHEET)  DROP BOX INLET TYPE 13 (DETAIL SHEET)  DROP BOX INLET TYPE 13 (DETAIL & BAR CHART FOR LID)  DROP BOX INLET TYPE 13 (PIPE CHAMBER - GRADE CONDITION)  DROP BOX INLET TYPE 13 (PIPE CHAMBER - SAG CONDITION)  DROP BOX INLET TYPE 13 (ADDITIONAL STEEL - RISER)  DROP BOX INLET TYPE 13 (ADDITIONAL STEEL - CHAMBER)  DROP BOX INLET TYPE 14 & 15	RDB-002-12 RDB-003-08 RDB-004-10 RDB-005-09 RDB-006-08 RDB-007-03 RDB-010-07 RDB-011-08 RDB-012-10 RDB-013-07 RDB-014-06 RDB-015-04 RDB-015-04 RDB-016-03 RDB-017-03 RDB-018-04 RDB-019-04 RDB-019-04 RDB-019-04
DROP BOX INLET TYPE 1 DROP BOX INLET TYPE 2 DROP BOX INLET TYPE 3 DROP BOX INLET TYPE 3 DROP BOX INLET TYPE 4 DROP BOX INLET TYPE 4 DROP BOX INLET TYPE 5A-5B-5C-5D-5E AND 5F. DROP BOX INLET TYPE 6A-6B-6C-6D-6E AND 6F. DROP BOX INLET TYPE 7 (LAYOUT & STEEL PATTERN) DROP BOX INLET TYPE 7 (DIMENSION & STEEL CHARTS) DROP BOX INLET TYPE 10 DROP BOX INLET TYPE 11 DROP BOX INLET TYPE 12 OR 12A. DROP BOX INLET TYPE 13 (DETAIL SHEET) DROP BOX INLET TYPE 13 (DETAIL SHEET) DROP BOX INLET TYPE 13 (DETAIL & BAR CHART FOR LID). DROP BOX INLET TYPE 13 (PIPE CHAMBER - GRADE CONDITION) DROP BOX INLET TYPE 13 (PIPE CHAMBER - SAG CONDITION) DROP BOX INLET TYPE 13 (ADDITIONAL STEEL - RISER). DROP BOX INLET TYPE 14 & 15 DROP BOX INLET TYPE 14 & 15 DROP BOX INLET TYPE 16 (DETAIL SHEET).	RDB-002-12 RDB-003-08 RDB-004-10 RDB-005-09 RDB-006-08 RDB-007-03 RDB-010-07 RDB-011-08 RDB-012-10 RDB-013-07 RDB-014-06 RDB-015-04 RDB-016-03 RDB-017-03 RDB-018-04 RDB-019-04 RDB-019-04 RDB-020-05 RDB-030-04
DROP BOXES  DROP BOX INLET TYPE 1  DROP BOX INLET TYPE 2  DROP BOX INLET TYPE 3  DROP BOX INLET TYPE 3  DROP BOX INLET TYPE 4  DROP BOX INLET TYPE 5A-5B-5C-5D-5E AND 5F.  DROP BOX INLET TYPE 6A-6B-6C-6D-6E AND 6F  DROP BOX INLET TYPE 7 (LAYOUT & STEEL PATTERN)  DROP BOX INLET TYPE 7 (DIMENSION & STEEL CHARTS)  DROP BOX INLET TYPE 10  DROP BOX INLET TYPE 11  DROP BOX INLET TYPE 12 OR 12A  DROP BOX INLET TYPE 13 (DETAIL SHEET)  DROP BOX INLET TYPE 13 (DETAIL & BAR CHART FOR LID)  DROP BOX INLET TYPE 13 (PIPE CHAMBER - GRADE CONDITION)  DROP BOX INLET TYPE 13 (ADDITIONAL STEEL - RISER)  DROP BOX INLET TYPE 13 (ADDITIONAL STEEL - CHAMBER)  DROP BOX INLET TYPE 14 & 15  DROP BOX INLET TYPE 16 (DETAIL SHEET)  DROP BOX INLET TYPE 16 (DETAIL SHEET)  DROP BOX INLET TYPE 16 (DETAIL SHEET)	RDB-002-12 RDB-003-08 RDB-004-10 RDB-005-09 RDB-006-08 RDB-007-03 RDB-010-07 RDB-011-08 RDB-011-08 RDB-013-07 RDB-014-06 RDB-015-04 RDB-016-03 RDB-017-03 RDB-018-04 RDB-019-04 RDB-019-04 RDB-030-04 RDB-031-04
DROP BOX INLET TYPE 1 DROP BOX INLET TYPE 2 DROP BOX INLET TYPE 3 DROP BOX INLET TYPE 3 DROP BOX INLET TYPE 4 DROP BOX INLET TYPE 5A-5B-5C-5D-5E AND 5F. DROP BOX INLET TYPE 6A-6B-6C-6D-6E AND 6F. DROP BOX INLET TYPE 7 (LAYOUT & STEEL PATTERN) DROP BOX INLET TYPE 7 (DIMENSION & STEEL CHARTS). DROP BOX INLET TYPE 10 DROP BOX INLET TYPE 11 DROP BOX INLET TYPE 12 OR 12A. DROP BOX INLET TYPE 13 (DETAIL SHEET) DROP BOX INLET TYPE 13 (DETAIL & BAR CHART FOR LID) DROP BOX INLET TYPE 13 (PIPE CHAMBER - GRADE CONDITION) DROP BOX INLET TYPE 13 (ADDITIONAL STEEL - RISER). DROP BOX INLET TYPE 13 (ADDITIONAL STEEL - CHAMBER) DROP BOX INLET TYPE 14 & 15 DROP BOX INLET TYPE 16 (DETAIL SHEET) DROP BOX INLET TYPE 16 (STEEL SHEET) DROP BOX INLET TYPE 16 (STEEL SHEET) DROP BOX INLET TYPE 16 (STEEL SHEET)	RDB-002-12 RDB-003-08 RDB-004-10 RDB-005-09 RDB-006-08 RDB-007-03 RDB-010-07 RDB-011-08 RDB-012-10 RDB-013-07 RDB-015-04 RDB-015-04 RDB-016-03 RDB-017-03 RDB-019-04 RDB-019-04 RDB-030-04 RDB-031-04 RDB-031-04 RDB-031-04 RDB-031-04 RDB-031-04
DROP BOXES  DROP BOX INLET TYPE 1  DROP BOX INLET TYPE 2  DROP BOX INLET TYPE 3  DROP BOX INLET TYPE 3  DROP BOX INLET TYPE 4  DROP BOX INLET TYPE 5A-5B-5C-5D-5E AND 5F.  DROP BOX INLET TYPE 6A-6B-6C-6D-6E AND 6F  DROP BOX INLET TYPE 7 (LAYOUT & STEEL PATTERN)  DROP BOX INLET TYPE 7 (DIMENSION & STEEL CHARTS)  DROP BOX INLET TYPE 10  DROP BOX INLET TYPE 11  DROP BOX INLET TYPE 12 OR 12A  DROP BOX INLET TYPE 13 (DETAIL SHEET)  DROP BOX INLET TYPE 13 (DETAIL & BAR CHART FOR LID)  DROP BOX INLET TYPE 13 (PIPE CHAMBER - GRADE CONDITION)  DROP BOX INLET TYPE 13 (ADDITIONAL STEEL - RISER)  DROP BOX INLET TYPE 13 (ADDITIONAL STEEL - CHAMBER)  DROP BOX INLET TYPE 14 & 15  DROP BOX INLET TYPE 16 (DETAIL SHEET)  DROP BOX INLET TYPE 16 (DETAIL SHEET)  DROP BOX INLET TYPE 16 (DETAIL SHEET)	RDB-002-12 RDB-003-08 RDB-004-10 RDB-005-09 RDB-006-08 RDB-007-03 RDB-010-07 RDB-011-08 RDB-012-10 RDB-013-07 RDB-015-04 RDB-016-03 RDB-016-03 RDB-018-04 RDB-019-04 RDB-030-04 RDB-031-04 RDB-031-04 RDB-031-04 RDB-031-04 RDB-031-04 RDB-031-04 RDB-033-03

**SLOPED BOXES** 

ON ODER DOM OVER EMEMBER	
SLOPED BOX OUTLET TYPE 1	
GRATES FOR SLOPED BOX OUTLET TYPE 1	RDB-101-05
SLOPED AND FLARED BOX INLET-OUTLET 18"-24"-30"-36" ALL SKEWS	RDB-105-06
GRATES FOR SLOPED AND FLARED BOX INLET-OUTLET	RDB-106-05
SLOPED BOX INLET OR OUTLET TYPE 1	RDB-110-08
SLOPED BOX INLET OR OUTLET TYPE 2	RDB-111-08
METAL END SECTION TYPE 1 & 2 (PARALLEL STRUCTURES)	
METAL END SECTION TYPE 3 & 4 (CROSS STRUCTURES)	
DIMENSIONS FOR METAL END SECTIONS	
CURB BOXES	
CONCRETE MEDIAN BARRIER BOX INLET (CAST-IN-PLACE)	RDB-230-09
CONCRETE MEDIAN BARRIER BOX INLET (SLIP-FORM)	
CONCRETE MEDIAN BARRIER BOX INLET (50" TALL WALL CAST-IN-PLACE)	
CONCRETE MEDIAN BARRIER BOX INLET (50" TALL WALL SLIP-FORM)	
CURB BOX INLET TYPE A (DETAIL DRAWING)	
CURB BOX INLET TYPE A (STEEL DRAWING)	
CURB BOX INLET TYPE A (TOP PHASE TABLE)	
CURB BOX INLET TYPE A (DETAIL & BAR CHART FOR 8" LID)	
CURB BOX INLET TYPE B (DETAIL DRAWING)	
CURB BOX INLET TYPE B (STEEL DRAWING)	
CURB BOX INLET TYPE B (TOP PHASE TABLE)	
CURB BOX INLET TYPE B (DETAIL & BAR CHART FOR 8" LID)	
CURB BOX INLET TYPE F	
BOX INLET RISER	
ROY INI ET PIPE CHAMRER	R D R _/I I U_U6
BOX INLET PIPE CHAMBER (ADDITIONAL STEEL)	
BOX INLET PIPE CHAMBER (ADDITIONAL STEEL)	
BOX INLET PIPE CHAMBER (ADDITIONAL STEEL)	
BOX INLET PIPE CHAMBER (ADDITIONAL STEEL)	RDB-420-05
BOX INLET PIPE CHAMBER (ADDITIONAL STEEL)  PAVED DITCHES, FLUME INLETS AND CHANNEL LININGS PAVED DITCH TYPE 1	RDB-420-05 RDD-001-06
PAVED DITCHES, FLUME INLETS AND CHANNEL LININGS PAVED DITCH TYPE 1 PAVED DITCH TYPE 2	RDB-420-05 RDD-001-06 RDD-002-07
PAVED DITCHES, FLUME INLETS AND CHANNEL LININGS PAVED DITCH TYPE 1 PAVED DITCH TYPE 2 FLUME INLET TYPE 1	RDB-420-05 RDD-001-06 RDD-002-07 RDD-020-07
PAVED DITCHES, FLUME INLETS AND CHANNEL LININGS PAVED DITCH TYPE 1 PAVED DITCH TYPE 2 FLUME INLET TYPE 1 FLUME INLET TYPE 2	RDB-420-05 RDD-001-06 RDD-002-07 RDD-020-07 RDD-021-07
PAVED DITCHES, FLUME INLETS AND CHANNEL LININGS PAVED DITCH TYPE 1 PAVED DITCH TYPE 2 FLUME INLET TYPE 1 FLUME INLET TYPE 2 CHANNEL LINING CLASS IA (MATTRESS UNITS)	RDB-420-05 RDD-001-06 RDD-002-07 RDD-020-07 RDD-021-07 RDD-030-08
PAVED DITCHES, FLUME INLETS AND CHANNEL LININGS PAVED DITCH TYPE 1 PAVED DITCH TYPE 2 FLUME INLET TYPE 1 FLUME INLET TYPE 2	RDB-420-05 RDD-001-06 RDD-002-07 RDD-020-07 RDD-021-07 RDD-030-08
PAVED DITCHES, FLUME INLETS AND CHANNEL LININGS PAVED DITCH TYPE 1 PAVED DITCH TYPE 2 FLUME INLET TYPE 1 FLUME INLET TYPE 2 CHANNEL LINING CLASS IA (MATTRESS UNITS) CHANNEL LINING CLASS II AND III	RDB-420-05 RDD-001-06 RDD-002-07 RDD-020-07 RDD-021-07 RDD-030-08
PAVED DITCHES, FLUME INLETS AND CHANNEL LININGS  PAVED DITCH TYPE 1  PAVED DITCH TYPE 2  FLUME INLET TYPE 1  FLUME INLET TYPE 2  CHANNEL LINING CLASS IA (MATTRESS UNITS)  CHANNEL LINING CLASS II AND III  PIPE AND BOX CULVERT AND HEADWALLS	RDB-420-05 RDD-001-06 RDD-002-07 RDD-020-07 RDD-021-07 RDD-030-08 RDD-040-05
PAVED DITCHES, FLUME INLETS AND CHANNEL LININGS PAVED DITCH TYPE 1 PAVED DITCH TYPE 2 FLUME INLET TYPE 1 FLUME INLET TYPE 2 CHANNEL LINING CLASS IA (MATTRESS UNITS) CHANNEL LINING CLASS II AND III	RDB-420-05 RDD-001-06 RDD-002-07 RDD-020-07 RDD-021-07 RDD-030-08 RDD-040-05
PAVED DITCHES, FLUME INLETS AND CHANNEL LININGS PAVED DITCH TYPE 1 PAVED DITCH TYPE 2 FLUME INLET TYPE 1 FLUME INLET TYPE 2 CHANNEL LINING CLASS IA (MATTRESS UNITS) CHANNEL LINING CLASS II AND III  PIPE AND BOX CULVERT AND HEADWALLS FOR ALL PIPE AND BOX CULVERT HEADWALLS (RDH SERIES) SEE HEADWALL SUPPLEM	RDB-420-05 RDD-001-06 RDD-002-07 RDD-020-07 RDD-021-07 RDD-030-08 RDD-040-05
PAVED DITCHES, FLUME INLETS AND CHANNEL LININGS  PAVED DITCH TYPE 1  PAVED DITCH TYPE 2  FLUME INLET TYPE 1  FLUME INLET TYPE 2  CHANNEL LINING CLASS IA (MATTRESS UNITS)  CHANNEL LINING CLASS II AND III  PIPE AND BOX CULVERT AND HEADWALLS	RDB-420-05 RDD-001-06 RDD-002-07 RDD-020-07 RDD-021-07 RDD-030-08 RDD-040-05
PAVED DITCHES, FLUME INLETS AND CHANNEL LININGS  PAVED DITCH TYPE 1  PAVED DITCH TYPE 2  FLUME INLET TYPE 1  FLUME INLET TYPE 2  CHANNEL LINING CLASS IA (MATTRESS UNITS)  CHANNEL LINING CLASS II AND III  PIPE AND BOX CULVERT AND HEADWALLS  FOR ALL PIPE AND BOX CULVERT HEADWALLS (RDH SERIES) SEE HEADWALL SUPPLEM  TYPICAL DRAINAGE INSTALLATIONS  CULVERT, ENTRANCE & STORM SEWER PIPE TYPES & COVER HEIGHTS	RDB-420-05  RDD-001-06 RDD-002-07 RDD-021-07 RDD-030-08 RDD-040-05  ENT  .RDI-001-10
PAVED DITCHES, FLUME INLETS AND CHANNEL LININGS PAVED DITCH TYPE 1 PAVED DITCH TYPE 2 FLUME INLET TYPE 1 FLUME INLET TYPE 2 CHANNEL LINING CLASS IA (MATTRESS UNITS) CHANNEL LINING CLASS II AND III  PIPE AND BOX CULVERT AND HEADWALLS FOR ALL PIPE AND BOX CULVERT HEADWALLS (RDH SERIES) SEE HEADWALL SUPPLEM  TYPICAL DRAINAGE INSTALLATIONS	RDB-420-05 RDD-001-06 RDD-002-07 RDD-021-07 RDD-030-08 RDD-040-05 ENT .RDI-001-10
PAVED DITCHES, FLUME INLETS AND CHANNEL LININGS  PAVED DITCH TYPE 1  PAVED DITCH TYPE 2  FLUME INLET TYPE 1  FLUME INLET TYPE 2  CHANNEL LINING CLASS IA (MATTRESS UNITS)  CHANNEL LINING CLASS II AND III  PIPE AND BOX CULVERT AND HEADWALLS  FOR ALL PIPE AND BOX CULVERT HEADWALLS (RDH SERIES) SEE HEADWALL SUPPLEM  TYPICAL DRAINAGE INSTALLATIONS  CULVERT, ENTRANCE & STORM SEWER PIPE TYPES & COVER HEIGHTS	RDB-420-05  RDD-001-06 RDD-002-07 RDD-021-07 RDD-030-08 RDD-040-05  IENT  .RDI-001-10 .RDI-002-05
PAVED DITCHES, FLUME INLETS AND CHANNEL LININGS  PAVED DITCH TYPE 1  PAVED DITCH TYPE 2  FLUME INLET TYPE 1  FLUME INLET TYPE 2  CHANNEL LINING CLASS IA (MATTRESS UNITS)  CHANNEL LINING CLASS II AND III  PIPE AND BOX CULVERT AND HEADWALLS  FOR ALL PIPE AND BOX CULVERT HEADWALLS (RDH SERIES) SEE HEADWALL SUPPLEM  TYPICAL DRAINAGE INSTALLATIONS  CULVERT, ENTRANCE & STORM SEWER PIPE TYPES & COVER HEIGHTS  CULVERT, ENTRANCE & STORM SEWER PIPE TYPES & COVER HEIGHTS	RDB-420-05  RDD-001-06 RDD-002-07 RDD-021-07 RDD-030-08 RDD-040-05  IENT  .RDI-001-10 .RDI-002-05 .RDI-003-05
PAVED DITCHES, FLUME INLETS AND CHANNEL LININGS  PAVED DITCH TYPE 1  PAVED DITCH TYPE 1  PAVED DITCH TYPE 2  FLUME INLET TYPE 1  FLUME INLET TYPE 2  CHANNEL LINING CLASS IA (MATTRESS UNITS)  CHANNEL LINING CLASS II AND III  PIPE AND BOX CULVERT AND HEADWALLS  FOR ALL PIPE AND BOX CULVERT HEADWALLS (RDH SERIES) SEE HEADWALL SUPPLEM  TYPICAL DRAINAGE INSTALLATIONS  CULVERT, ENTRANCE & STORM SEWER PIPE TYPES & COVER HEIGHTS  CULVERT & STORM SEWER PIPE TYPES & COVER HEIGHTS  CULVERT & STORM SEWER PIPE TYPES & COVER HEIGHTS  CULVERT & STORM SEWER PIPE TYPES & COVER HEIGHTS	RDB-420-05  RDD-001-06 RDD-002-07 RDD-021-07 RDD-030-08 RDD-040-05  IENT  .RDI-001-10 .RDI-002-05 .RDI-003-05 .RDI-004-04
PAVED DITCHES, FLUME INLETS AND CHANNEL LININGS  PAVED DITCH TYPE 1  PAVED DITCH TYPE 1  PAVED DITCH TYPE 2  FLUME INLET TYPE 1  FLUME INLET TYPE 2  CHANNEL LINING CLASS IA (MATTRESS UNITS)  CHANNEL LINING CLASS II AND III  PIPE AND BOX CULVERT AND HEADWALLS  FOR ALL PIPE AND BOX CULVERT HEADWALLS (RDH SERIES) SEE HEADWALL SUPPLEM  TYPICAL DRAINAGE INSTALLATIONS  CULVERT, ENTRANCE & STORM SEWER PIPE TYPES & COVER HEIGHTS  CULVERT & STORM SEWER PIPE TYPES & COVER HEIGHTS  CULVERT & STORM SEWER PIPE TYPES & COVER HEIGHTS  CULVERT & STORM SEWER PIPE TYPES & COVER HEIGHTS  CULVERT & STORM SEWER PIPE TYPES & COVER HEIGHTS  CULVERT & STORM SEWER PIPE TYPES & COVER HEIGHTS	RDB-420-05  RDD-001-06 RDD-002-07 RDD-021-07 RDD-030-08 RDD-040-05  IENT  .RDI-001-10 .RDI-002-05 .RDI-003-05 .RDI-004-04 .RDI-005-04
PAVED DITCHES, FLUME INLETS AND CHANNEL LININGS  PAVED DITCH TYPE 1  PAVED DITCH TYPE 2  FLUME INLET TYPE 1  FLUME INLET TYPE 2  CHANNEL LINING CLASS IA (MATTRESS UNITS)  CHANNEL LINING CLASS II AND III  PIPE AND BOX CULVERT AND HEADWALLS  FOR ALL PIPE AND BOX CULVERT HEADWALLS (RDH SERIES) SEE HEADWALL SUPPLEM  TYPICAL DRAINAGE INSTALLATIONS  CULVERT, ENTRANCE & STORM SEWER PIPE TYPES & COVER HEIGHTS  CULVERT & STORM SEWER PIPE TYPES & COVER HEIGHTS  CULVERT & STORM SEWER PIPE TYPES & COVER HEIGHTS  CULVERT & STORM SEWER PIPE TYPES & COVER HEIGHTS  CULVERT & STORM SEWER PIPE TYPES & COVER HEIGHTS  CULVERT & STORM SEWER PIPE TYPES & COVER HEIGHTS  CULVERT & STORM SEWER PIPE TYPES & COVER HEIGHTS  CULVERT & STORM SEWER PIPE TYPES & COVER HEIGHTS  CULVERT & STORM SEWER PIPE TYPES & COVER HEIGHTS	RDB-420-05  RDD-001-06 RDD-002-07 RDD-021-07 RDD-030-08 RDD-040-05  IENT  .RDI-001-10 .RDI-002-05 .RDI-003-05 .RDI-004-04 .RDI-005-04 .RDI-006-04
PAVED DITCHES, FLUME INLETS AND CHANNEL LININGS PAVED DITCH TYPE 1 PAVED DITCH TYPE 1 PAVED DITCH TYPE 2 FLUME INLET TYPE 2 FLUME INLET TYPE 1 FLUME INLET TYPE 2 CHANNEL LINING CLASS IA (MATTRESS UNITS) CHANNEL LINING CLASS II AND III  PIPE AND BOX CULVERT AND HEADWALLS FOR ALL PIPE AND BOX CULVERT HEADWALLS (RDH SERIES) SEE HEADWALL SUPPLEM  TYPICAL DRAINAGE INSTALLATIONS CULVERT, ENTRANCE & STORM SEWER PIPE TYPES & COVER HEIGHTS CULVERT & STORM SEWER PIPE TYPES & COVER HEIGHTS CULVERT & STORM SEWER PIPE TYPES & COVER HEIGHTS CULVERT & STORM SEWER PIPE TYPES & COVER HEIGHTS CULVERT & STORM SEWER PIPE TYPES & COVER HEIGHTS CULVERT & STORM SEWER PIPE TYPES & COVER HEIGHTS CULVERT & STORM SEWER PIPE TYPES & COVER HEIGHTS CULVERT & STORM SEWER PIPE TYPES & COVER HEIGHTS CULVERT & STORM SEWER PIPE TYPES & COVER HEIGHTS CULVERT & STORM SEWER PIPE TYPES & COVER HEIGHTS	RDB-420-05  RDD-001-06 RDD-002-07 RDD-020-07 RDD-030-08 RDD-040-05  IENT  .RDI-001-10 .RDI-002-05 .RDI-003-05 .RDI-004-04 .RDI-005-04 .RDI-006-04 .RDI-007-04
PAVED DITCHES, FLUME INLETS AND CHANNEL LININGS  PAVED DITCH TYPE 1  PAVED DITCH TYPE 1  PAVED DITCH TYPE 2  FLUME INLET TYPE 2  CHANNEL LINING CLASS IA (MATTRESS UNITS)  CHANNEL LINING CLASS II AND III  PIPE AND BOX CULVERT AND HEADWALLS  FOR ALL PIPE AND BOX CULVERT HEADWALLS (RDH SERIES) SEE HEADWALL SUPPLEM  TYPICAL DRAINAGE INSTALLATIONS  CULVERT, ENTRANCE & STORM SEWER PIPE TYPES & COVER HEIGHTS  CULVERT & STORM SEWER PIPE TYPES & COVER HEIGHTS  CULVERT & STORM SEWER PIPE TYPES & COVER HEIGHTS  CULVERT & STORM SEWER PIPE TYPES & COVER HEIGHTS  CULVERT & STORM SEWER PIPE TYPES & COVER HEIGHTS  CULVERT & STORM SEWER PIPE TYPES & COVER HEIGHTS  CULVERT & STORM SEWER PIPE TYPES & COVER HEIGHTS  CULVERT & STORM SEWER PIPE TYPES & COVER HEIGHTS  CULVERT & STORM SEWER PIPE TYPES & COVER HEIGHTS  CULVERT & STORM SEWER PIPE TYPES & COVER HEIGHTS  CULVERT & STORM SEWER PIPE TYPES & COVER HEIGHTS  CULVERT & STORM SEWER PIPE TYPES & COVER HEIGHTS  CULVERT & STORM SEWER PIPE TYPES & COVER HEIGHTS  CULVERT & STORM SEWER PIPE TYPES & COVER HEIGHTS	RDB-420-05 RDD-001-06 RDD-002-07 RDD-020-07 RDD-030-08 RDD-040-05 RDI-001-10 .RDI-002-05 .RDI-003-05 .RDI-004-04 .RDI-005-04 .RDI-006-04 .RDI-007-04 .RDI-008-04
PAVED DITCHES, FLUME INLETS AND CHANNEL LININGS  PAVED DITCH TYPE 1  PAVED DITCH TYPE 1  PAVED DITCH TYPE 2  FLUME INLET TYPE 1  FLUME INLET TYPE 2  CHANNEL LINING CLASS IA (MATTRESS UNITS)  CHANNEL LINING CLASS II AND III  PIPE AND BOX CULVERT AND HEADWALLS  FOR ALL PIPE AND BOX CULVERT HEADWALLS (RDH SERIES) SEE HEADWALL SUPPLEM  TYPICAL DRAINAGE INSTALLATIONS  CULVERT, ENTRANCE & STORM SEWER PIPE TYPES & COVER HEIGHTS  CULVERT & STORM SEWER PIPE TYPES & COVER HEIGHTS  CULVERT & STORM SEWER PIPE TYPES & COVER HEIGHTS  CULVERT & STORM SEWER PIPE TYPES & COVER HEIGHTS  CULVERT & STORM SEWER PIPE TYPES & COVER HEIGHTS  CULVERT & STORM SEWER PIPE TYPES & COVER HEIGHTS  CULVERT & STORM SEWER PIPE TYPES & COVER HEIGHTS  CULVERT & STORM SEWER PIPE TYPES & COVER HEIGHTS  CULVERT & STORM SEWER PIPE TYPES & COVER HEIGHTS  CULVERT & STORM SEWER PIPE TYPES & COVER HEIGHTS  CULVERT & STORM SEWER PIPE TYPES & COVER HEIGHTS  CULVERT & STORM SEWER PIPE TYPES & COVER HEIGHTS  CULVERT & STORM SEWER PIPE TYPES & COVER HEIGHTS  CULVERT & STORM SEWER PIPE TYPES & COVER HEIGHTS  CULVERT & STORM SEWER PIPE TYPES & COVER HEIGHTS  CULVERT & STORM SEWER PIPE TYPES & COVER HEIGHTS	RDB-420-05 RDD-001-06 RDD-002-07 RDD-021-07 RDD-030-08 RDD-040-05 RENT  RDI-001-10 .RDI-002-05 .RDI-003-05 .RDI-004-04 .RDI-005-04 .RDI-006-04 .RDI-007-04 .RDI-008-04 .RDI-008-04 .RDI-008-04
PAVED DITCHES, FLUME INLETS AND CHANNEL LININGS  PAVED DITCH TYPE 1  PAVED DITCH TYPE 1  PAVED DITCH TYPE 2  FLUME INLET TYPE 1  FLUME INLET TYPE 2  CHANNEL LINING CLASS IA (MATTRESS UNITS)  CHANNEL LINING CLASS II AND III  PIPE AND BOX CULVERT AND HEADWALLS  FOR ALL PIPE AND BOX CULVERT HEADWALLS (RDH SERIES) SEE HEADWALL SUPPLEM  TYPICAL DRAINAGE INSTALLATIONS  CULVERT, ENTRANCE & STORM SEWER PIPE TYPES & COVER HEIGHTS  CULVERT & STORM SEWER PIPE TYPES & COVER HEIGHTS  CULVERT & STORM SEWER PIPE TYPES & COVER HEIGHTS  CULVERT & STORM SEWER PIPE TYPES & COVER HEIGHTS  CULVERT & STORM SEWER PIPE TYPES & COVER HEIGHTS  CULVERT & STORM SEWER PIPE TYPES & COVER HEIGHTS  CULVERT & STORM SEWER PIPE TYPES & COVER HEIGHTS  CULVERT & STORM SEWER PIPE TYPES & COVER HEIGHTS  CULVERT & STORM SEWER PIPE TYPES & COVER HEIGHTS  CULVERT & STORM SEWER PIPE TYPES & COVER HEIGHTS  CULVERT & STORM SEWER PIPE TYPES & COVER HEIGHTS  CULVERT & STORM SEWER PIPE TYPES & COVER HEIGHTS  CULVERT & STORM SEWER PIPE TYPES & COVER HEIGHTS  CULVERT, ENTRANCE & STORM SEWER PIPE TYPES & COVER HEIGHTS  CULVERT, ENTRANCE & STORM SEWER PIPE TYPES & COVER HEIGHTS	RDB-420-05  RDD-001-06 RDD-002-07 RDD-021-07 RDD-030-08 RDD-040-05  IENT  .RDI-001-10 .RDI-002-05 .RDI-003-05 .RDI-004-04 .RDI-005-04 .RDI-006-04 .RDI-007-04 .RDI-008-04 .RDI-011-03 .RDI-012-03
PAVED DITCHES, FLUME INLETS AND CHANNEL LININGS  PAVED DITCH TYPE 1  PAVED DITCH TYPE 1  PAVED DITCH TYPE 2  FLUME INLET TYPE 1  FLUME INLET TYPE 2  CHANNEL LINING CLASS IA (MATTRESS UNITS)  CHANNEL LINING CLASS II AND III  PIPE AND BOX CULVERT AND HEADWALLS  FOR ALL PIPE AND BOX CULVERT HEADWALLS (RDH SERIES) SEE HEADWALL SUPPLEM  TYPICAL DRAINAGE INSTALLATIONS  CULVERT, ENTRANCE & STORM SEWER PIPE TYPES & COVER HEIGHTS  CULVERT & STORM SEWER PIPE TYPES & COVER HEIGHTS  NON-CIRCULAR PIPE ALTERNATES	RDB-420-05  RDD-001-06 RDD-002-07 RDD-021-07 RDD-030-08 RDD-040-05  IENT  .RDI-001-10 .RDI-002-05 .RDI-003-05 .RDI-004-04 .RDI-005-04 .RDI-006-04 .RDI-008-04 .RDI-008-04 .RDI-011-03 .RDI-012-03 .RDI-016-03
PAVED DITCHES, FLUME INLETS AND CHANNEL LININGS  PAVED DITCH TYPE 1  PAVED DITCH TYPE 1  PAVED DITCH TYPE 2  FLUME INLET TYPE 1  FLUME INLET TYPE 1  FLUME INLET TYPE 2  CHANNEL LINING CLASS IA (MATTRESS UNITS)  CHANNEL LINING CLASS II AND III  PIPE AND BOX CULVERT AND HEADWALLS  FOR ALL PIPE AND BOX CULVERT HEADWALLS (RDH SERIES) SEE HEADWALL SUPPLEM  TYPICAL DRAINAGE INSTALLATIONS  CULVERT, ENTRANCE & STORM SEWER PIPE TYPES & COVER HEIGHTS  CULVERT & STORM SEWER PIPE TYPES & COVER HEIGHTS  CULVERT & STORM SEWER PIPE TYPES & COVER HEIGHTS  CULVERT & STORM SEWER PIPE TYPES & COVER HEIGHTS  CULVERT & STORM SEWER PIPE TYPES & COVER HEIGHTS  CULVERT & STORM SEWER PIPE TYPES & COVER HEIGHTS  CULVERT & STORM SEWER PIPE TYPES & COVER HEIGHTS  CULVERT & STORM SEWER PIPE TYPES & COVER HEIGHTS  CULVERT & STORM SEWER PIPE TYPES & COVER HEIGHTS  CULVERT & STORM SEWER PIPE TYPES & COVER HEIGHTS  CULVERT & STORM SEWER PIPE TYPES & COVER HEIGHTS  CULVERT & STORM SEWER PIPE TYPES & COVER HEIGHTS  CULVERT, ENTRANCE & STORM SEWER PIPE TYPES & COVER HEIGHTS  CULVERT & STORM SEWER PIPE TYPES & COVER HEIGHTS  CULVERT & STORM SEWER PIPE TYPES & COVER HEIGHTS  CULVERT & STORM SEWER PIPE TYPES & COVER HEIGHTS  CULVERT & STORM SEWER PIPE TYPES & COVER HEIGHTS  CULVERT & STORM SEWER PIPE TYPES & COVER HEIGHTS	RDB-420-05  RDD-001-06 RDD-002-07 RDD-021-07 RDD-030-08 RDD-040-05  IENT  .RDI-001-10 .RDI-002-05 .RDI-003-05 .RDI-004-04 .RDI-005-04 .RDI-006-04 .RDI-006-04 .RDI-008-04 .RDI-011-03 .RDI-012-03 .RDI-016-03 .RDI-020-09

PIPE BEDDING, TRENCH CONDITION REINFORCED CONC. PIPE	
COATINGS, LININGS AND PAVINGS FOR NON-STRUCTURAL PLATE PIPE	
EROSION CONTROL BLANKET SLOPE INSTALLATION	RDI-040-01
EROSION CONTROL BLANKET CHANNEL INSTALLATION	RDI-041-01
TYPICAL MEDIAN DRAIN INSTALLATIONS	
FILL HEIGHTS FOR PRECAST REINFORCED CONCRETE BOX CULVERTS	RDI-100-05
BEDDING FOR PRECAST BOX CULVERTS, SEWERS, STORM DRAINS AND THEIR	R COMBINATIONS
	RDI-120-04
SLOTTED DRAIN PIPE (DETAIL SHEET)	RDI-200-05
<u>MANHOLES</u>	
MANHOLE TYPE A	RDM-001-07
MANHOLE TYPE B	
MANHOLE TYPE C (CHAMBER LAYOUT)	
MANHOLE TYPE C (TOWER APPLICATIONS)	RDM-011-05
MANHOLE TYPE C (STEEL PATTERN)	
MANHOLE TYPE C (TABLE OF QUANTITIES)	
TRAPPED MANHOLE	RDM-050-07
MANHOLE STEPS	RDM-055
FRAME AND LID TYPE 1	
FRAME AND LID TYPE 2	RDM-105-03
PERFORATED PIPE	
PERFORATED PIPE TYPES AND COVER HEIGHTS	
PERFORATED PIPE FOR SUBGRADE DRAINAGE ON TWO-LANE (CLASS 2) AND	
PERFORATED PIPE UNDERDRAINS (LONGITUDINAL AND TRANSVERSE)	
PERFORATED PIPE DETAILS (SOLID ROCK)	
PERFORATED PIPE HEADWALLS	RDP-010-09
MISCELLANEOUS DRAINAGE	
JUNCTION BOX	DDV 001 06
JUNCTION BOX (DIMENSIONS AND QUANTITIES)	
JUNCTION BOX TYPE B	
SPRING BOX INLET TYPE "A"	
SPRING BOX INLET TYPE "B"	
TRAP FOR BOX INLETS	
SUBGRADE DRAINAGE - CONCRETE PAVEMENT	
INTERMEDIATE AND END ANCHORS FOR CIRCULAR PIPE	
INTERMEDIATE AND END ANCHORS FOR NON-CIRCULAR PIPE	
SIDE TAPERED INLETS – 30" TO 60" DIA. ALL SLOPES - ALL SKEWS	
SECURITY DEVICES FOR FRAMES, GRATES AND LIDS	
TEMPORARY SILT FENCE	
TEMPORARY SILT FENCE WITH WOVEN WIRE FENCE FABRIC	
SILT TRAP - TYPE A	
SILT TRAP - TYPE B	
SILT TRAP - TYPE C	
CHANNEL HABITAT IMPROVEMENT STRUCTURES (DUMPED STONE)	
CHANNEL HABITAT IMPROVEMENT STRUCTURES (DUMPED STONE)	
PRECAST BOX CULVERT EXTENSION	
TRECAST DUA CULVERT EATENSIUN	KDA-300-04
~ FENCES AND GATES ~	
CHAIN LINK FENCE	
CHAIN LINK FENCE 4' TO 6' HIGH	RFC-001-08

CHAIN LINK FENCE 8' TO 12' HIGH	RFC-002-05
<u>GATES</u>	
WOVEN WIRE GATES	DEC 001 07
4' TO 12' HIGH CHAIN LINK GATE	
WATER GATE TYPE 1	
WATER GATE TITE I	
WATER GATE TITE 5	KI'O-011-00
WOVEN WIRE FENCE	
FENCING DETAILS	
WOVEN WIRE FENCE TYPE 1	
WOVEN WIRE FENCE TYPE 2	.RFW-006-07
~ GENERAL ~	
<b>CURVE WIDENING AND SUPERELEVATION</b>	
CURVE WIDENING AND SUPERELEVATION TRANSITIONS	RGS-001-07
SUPERELEVATION FOR MULTILANE PAVEMENT	RGS-002-06
MISCELLANEOUS STANDARDS	
MISCELLANEOUS STANDARDS	
RETAINING WALL GRAVITY TYPE NON-REINFORCED	
TEMPORARY BRIDGE OR PAVEMENT CROSSOVER	
RIGHT-OF-WAY MONUMENTS	
TYPICAL EMBANKMENT FOUNDATION BENCHES	
SETTLEMENT PLATFORM	
CONCRETE STEPS	
HANDRAIL TYPE A, A-1, A-2, A-3, A-4	
DETECTABLE WARNINGS	
GABION RETAINING WALLS	
BREAKAWAY SIGN SUPPORT SYSTEM FOR TYPE C BEAM	
FOOTING DETAILS FOR TYPE C BEAM	
TYPE D BREAKAWAY SIGN SUPPORT	
TREATMENT OF EMBANKMENTS AT END-BENTS	
TREATMENT OF EMBANKMENTS AT END-BENTS - DETAILS	
ONE POINT PROCTER FAMILY OF CURVES	. RGX-200-01
~ PAVEMENT ~	
MEDIANS, CURBS, APPROACHES, ENTRANCES, ETC.	
PERMANENT U-TURN MEDIAN OPENING	. RPM-001-04
STANDARD BARRIER MEDIAN	. RPM-010-06
MOUNTABLE MEDIAN	. RPM-011-06
MOUNTABLE MEDIAN TYPE 6A	. RPM-012-04
MOUNTABLE MEDIAN TYPE 7A	. RPM-015-04
CURB AND GUTTER, CURBS AND VALLEY GUTTER	. RPM-100-10
APPROACHES, ENTRANCES, AND MAIL BOX TURNOUT	. RPM-110-07
CONCRETE TERMINAL SECTION TYPE 1	. RPM-115-05
CONCRETE ISLAND CURB CONSTRUCTION DETAILS (RIGID & FLEXIBLE PAVEMENT)	. RPM-120-07
PRECAST VEHICLE STOP	. RPM-130-04
RUMBLE STRIPS TYPE 3	. RPM-145-04
CONCRETE ENTRANCE PAVEMENT AND SIDEWALK	. RPM-150-08
CONCRETE ENTRANCE PAVEMENT AND SIDEWALK	
SIDEWALK RAMPS	
SIDEWALK RAMP WITH HANDRAIL	. RPM-172-07

NON-REINFORCED CONCRETE PAVEMENT	
JOINTED PLAIN CONCRETE PAVEMENT FOR SHOULDERS AND MEDIANS	RPN-001-07
PAVEMENT TRANSITIONS AND JOINT DETAILS FOR JOINTED PLAIN CONCRETE PAVEM	ENT AT
BRIDGE ENDS	
JOINTED PLAIN CONCRETE PAVEMENT	RPN-015-05
CONCRETE PAVEMENT JOINTS - TYPES AND SPACING	RPN-020-04
STANDARD REINFORCED CONCRETE PAVEMENT	
CONCRETE PAVEMENT JOINT DETAILS	RPS-010-11
EXPANSION AND CONTRACTION JOINT - LOAD TRANSFER ASSEMBLIES	
CONCRETE PAVEMENT JOINTS - TYPES AND SPACING	
CONCRETE PAVEMENT JOINTS - TYPES AND SPACING	
CONCRETE PAVEMENT JOINTS - TYPES AND SPACING	
CONCRETE PAVEMENT JOINTS - TYPES AND SPACING	
CONCRETE PAVEMENT JOINTS - TYPES AND SPACING	
CONCRETE PAVEMENT JOINTS - TYPES AND SPACING	
CONCRETE PAVEMENT JOINTS - TYPES AND SPACING	
CONCRETE PAVEMENT JOINTS - TYPES AND SPACING	
CONCRETE PAVEMENT JOINTS - TYPES AND SPACING	
CONCRETE PAVEMENT JOINTS - TYPES AND SPACING	
	14 5 057 00
MISCELLANEOUS PAVING	
STATION MARKINGS - CONCRETE PAVEMENT	PPY 001 04
PREFORMED COMPRESSION JOINT SEAL FOR CONCRETE PAVEMENT	
HOT - POURED ELASTIC JOINT SEALS FOR CONCRETE PAVEMENT	
SILICONE RUBBER SEALS FOR CONCRETE PAVEMENT	
ACCESSIBLE PARKING SPACE DETAILS	
ACCESSIBLE I ARRIVO SI ACE DETAILS	Ki A-100-03
TRAFFIC	
~ PERMANENT ~	
RAISED PAVEMENT MARKERS	ED. ( 100 02
PAVEMENT MARKER ARRANGEMENTS MULTI-LANE ROADWAYS	
PAVEMENT MARKER ARRANGEMENTS MULTI-LANE ROADWAYS	
PAVEMENT MARKER ARRANGEMENTS MULTI-LANE ROADWAYS	
PAVEMENT MARKER ARRANGEMENTS TWO-LANE, TWO-WAY ROADWAYS	
PAVEMENT MARKER ARRANGEMENT TWO-LANE TO FOUR-LANE TRANSITIONS	
PAVEMENT MARKER ARRANGEMENT EXIT-GORE AND OFF-RAMP	
PAVEMENT MARKER ARRANGEMENT FOR PARALLEL DECELERATION LANE	
PAVEMENT MARKER ARRANGEMENT ON-RAMP WITH TAPERED ACCELERATION LANE	
PAVEMENT MARKER ARRANGEMENT ON-RAMP WITH PARALLEL ACCELERATION LAN	
PAVEMENT MARKER ARRANGEMENTS TWO-WAY LEFT, TURN LANE	
PAVEMENT MARKER ARRANGEMENT CHANNELIZED INTERSECTION	
CENTERLINE RUMBLE STRIPS	
CENTERLINE RUMBLE STRIP 4 INCH STRIPING	
CENTERLINE RUMBLE STRIP 6 INCH STRIPING	
SHOULDER AND EDGE LINE RUMBLE STRIP DETAILS	
FLEXIBLE DELINEATOR POST ARRANGEMENTS FOR HORIZONTAL CURVES	
FLEXIBLE DELINEATOR POST ARRANGEMENTS FOR INTERCHANGE RAMPS AND CROSS	
	TPM-171

### TRAFFIC CONTROL

LANE CLOSURE TWO-LANE HIGHWAY	TTC-100-04
LANE CLOSURE USING TRAFFIC SIGNALS	TTC-110-03
LANE CLOSURE MULTI-LANE HIGHWAY CASE I	TTC-115-03
LANE CLOSURE MULTI-LANE HIGHWAY CASE II	TTC-120-03
DOUBLE LANE CLOSURE	
SHOULDER CLOSURE	
MEDIAN CROSSOVER CASE I	
MEDIAN CROSSOVER CASE I	
MEDIAN CROSSOVER CASE II	
MEDIAN CROSSOVER CASE II	
ROAD CLOSURE WITH DIVERSION	
TEMPORARY PAVEMENT MARKER ARRANGEMENTS FOR CONSTRUCTION ZONES	
TEMPORARY PAVEMENT MARKER ARRANGEMENTS FOR LANE CLOSURES	
TEM OR ICT TAVEMENT MINISTER THREE TO BE EAST CLOSE CLOSE CONTROL CONT	
<u>DEVICES</u>	
DOUBLE FINES ZONES SIGNS	TTD 120 02
PAVEMENT CONDITION WARNING SIGNS	TTD 125 02
PAVEMENT CONDITION WARNING SIGNS	11D-125-02
STRIPING OPERATIONS	
MOBILE OPERATION FOR PAINT STRIPING CASE I	
MOBILE OPERATION FOR PAINT STRIPING CASE II	
MOBILE OPERATION FOR PAINT STRIPING CASE III	
MOBILE OPERATION FOR PAINT STRIPING CASE IV	
MOBILE OPERATION FOR DURABLE STRIPING CASE I	
MOBILE OPERATION FOR DURABLE STRIPING CASE II	
MOBILE OPERATION FOR DURABLE STRIPING CASE III	TTS-130-02
MOBILE OPERATION FOR DURABLE STRIPING CASE IV	TTS-135-02
BRIDGES	
BEARING DEVICES	
ELASTOMERIC BEARING PADS FOR PRESTRESSED BEAMS	BBP-001-12
BEARING DETAILS.	
ELASTOMERIC BEARING PADS FOR BOX BEAMS	
EETS TOTALING BETTAIN OF THE TOTAL BETTAINS	BB1 003 02
BOX BEAMS	
BOX BEAM GENERAL NOTES & REFERENCES	DDD 001 05
BOX BEAM BEARING DETAILS	
BOX BEAM MISCELLANEOUS DETAILS	
BOX BEAM TENSION ROD DETAILS	
RAILING SYSTEM TYPE II	
BOX BEAM B12 & CB12 DETAILS	
BOX BEAM B17 & CB17 DETAILS	
BOX BEAM B21 & CB21 DETAILS	
BOX BEAM B27 & CB27 DETAILS	
BOX BEAM B33 & CB33 DETAILS	
BOX BEAM B42 DETAILS	
BOX BEAM CB42 DETAILS	
SLAB BRIDGE FOR 12" & 17" BEAMS	BDP-013-03
MISCELLANEOUS STANDARDS	
CONCRETE SLOPEWALLS FOR GRADE SEPARATION BRIDGES	
CONCRETE SLOPEWALLS FOR GRADE SEPARATION BRIDGES	BGX-005-09

STENCILS FOR STRUCTURES  BRIDGE RESTORATION AND WATERPROOFING WITH CONCRETE OVERLAYS  GEOTECHNICAL LEGEND  BRIDGE DRAINS  LOW FLOW DIVERSION CURB  APPROACH SLAB	BGX-009-04 BGX-012-02 BGX-015-03 BGX-016-01
RAILING SYSTEMS	
RAILING SYSTEMS  RAILING SYSTEM, TYPE II, GUARDRAIL TREATMENT  RAIL SYSTEM TYPE 3	BHS-007-07
<u>JOINTS</u>	
NEOPRENE EXPANSION DAMS AND ARMORED EDGES	BJE-001-13
CONCRETE PILES	
14" REINFORCED CONCRETE PILE	BPC-002-08
14" PRECAST PRESTRESSED CONCRETE PILE	BPC-011-07
STEEL PILES	
HP12 X 53 STEEL PILE	BPS-003-09
HP14 X 73 STEEL PILE	BPS-009-08
HP14 X 89 STEEL PILE	BPS-011-04

### **PART III**

### EMPLOYMENT, WAGE AND RECORD REQUIREMENTS

FHWA-1273 -- Revised May 1, 2012

### REQUIRED CONTRACT PROVISIONS FEDERAL-AID CONSTRUCTION CONTRACTS

- General L
- Nondiscrimination II.
- Nonsegregated Facilities III.
- IV. Davis-Bacon and Related Act Provisions
- V Contract Work Hours and Safety Standards Act **Provisions**
- Subletting or Assigning the Contract Safety: Accident Prevention VI.
- VII
- VIII. False Statements Concerning Highway Projects
- Implementation of Clean Air Act and Federal Water Pollution Control Act
- Compliance with Governmentwide Suspension and Χ Debarment Requirements
- Certification Regarding Use of Contract Funds for XI. Lobbying

#### **ATTACHMENTS**

A. Employment and Materials Preference for Appalachian Development Highway System or Appalachian Local Access Road Contracts (included in Appalachian contracts only)

#### I. GENERAL

1. Form FHWA-1273 must be physically incorporated in each construction contract funded under Title 23 (excluding emergency contracts solely intended for debris removal). The contractor (or subcontractor) must insert this form in each subcontract and further require its inclusion in all lower tier subcontracts (excluding purchase orders, rental agreements and other agreements for supplies or services).

The applicable requirements of Form FHWA-1273 are incorporated by reference for work done under any purchase order, rental agreement or agreement for other services. The prime contractor shall be responsible for compliance by any subcontractor, lower-tier subcontractor or service provider.

Form FHWA-1273 must be included in all Federal-aid designbuild contracts, in all subcontracts and in lower tier subcontracts (excluding subcontracts for design services. purchase orders, rental agreements and other agreements for supplies or services). The design-builder shall be responsible for compliance by any subcontractor, lower-tier subcontractor or service provider.

Contracting agencies may reference Form FHWA-1273 in bid proposal or request for proposal documents, however, the Form FHWA-1273 must be physically incorporated (not referenced) in all contracts, subcontracts and lower-tier subcontracts (excluding purchase orders, rental agreements and other agreements for supplies or services related to a construction contract).

2. Subject to the applicability criteria noted in the following sections, these contract provisions shall apply to all work performed on the contract by the contractor's own organization and with the assistance of workers under the contractor's immediate superintendence and to all work performed on the contract by piecework, station work, or by subcontract.

- 3. A breach of any of the stipulations contained in these Required Contract Provisions may be sufficient grounds for withholding of progress payments, withholding of final payment, termination of the contract, suspension / debarment or any other action determined to be appropriate by the contracting agency and FHWA.
- 4. Selection of Labor: During the performance of this contract, the contractor shall not use convict labor for any purpose within the limits of a construction project on a Federal-aid highway unless it is labor performed by convicts who are on parole, supervised release, or probation. The term Federal-aid highway does not include roadways functionally classified as local roads or rural minor collectors.

#### II. NONDISCRIMINATION

The provisions of this section related to 23 CFR Part 230 are applicable to all Federal-aid construction contracts and to all related construction subcontracts of \$10,000 or more. The provisions of 23 CFR Part 230 are not applicable to material supply, engineering, or architectural service contracts.

In addition, the contractor and all subcontractors must comply with the following policies: Executive Order 11246, 41 CFR 60, 29 CFR 1625-1627, Title 23 USC Section 140, the Rehabilitation Act of 1973, as amended (29 USC 794), Title VI of the Civil Rights Act of 1964, as amended, and related regulations including 49 CFR Parts 21, 26 and 27; and 23 CFR Parts 200, 230, and 633.

The contractor and all subcontractors must comply with: the requirements of the Equal Opportunity Clause in 41 CFR 60-1.4(b) and, for all construction contracts exceeding \$10,000, the Standard Federal Equal Employment Opportunity Construction Contract Specifications in 41 CFR 60-4.3.

Note: The U.S. Department of Labor has exclusive authority to determine compliance with Executive Order 11246 and the policies of the Secretary of Labor including 41 CFR 60, and 29 CFR 1625-1627. The contracting agency and the FHWA have the authority and the responsibility to ensure compliance with Title 23 USC Section 140, the Rehabilitation Act of 1973, as amended (29 USC 794), and Title VI of the Civil Rights Act of 1964, as amended, and related regulations including 49 CFR Parts 21, 26 and 27; and 23 CFR Parts 200, 230, and 633.

The following provision is adopted from 23 CFR 230, Appendix A, with appropriate revisions to conform to the U.S. Department of Labor (US DOL) and FHWA requirements.

1. Equal Employment Opportunity: Equal employment opportunity (EEO) requirements not to discriminate and to take affirmative action to assure equal opportunity as set forth under laws, executive orders, rules, regulations (28 CFR 35, 29 CFR 1630, 29 CFR 1625-1627, 41 CFR 60 and 49 CFR 27) and orders of the Secretary of Labor as modified by the provisions prescribed herein, and imposed pursuant to 23 U.S.C. 140 shall constitute the EEO and specific affirmative action standards for the contractor's project activities under

this contract. The provisions of the Americans with Disabilities Act of 1990 (42 U.S.C. 12101 et seq.) set forth under 28 CFR 35 and 29 CFR 1630 are incorporated by reference in this contract. In the execution of this contract, the contractor agrees to comply with the following minimum specific requirement activities of EEO:

- a. The contractor will work with the contracting agency and the Federal Government to ensure that it has made every good faith effort to provide equal opportunity with respect to all of its terms and conditions of employment and in their review of activities under the contract.
- b. The contractor will accept as its operating policy the following statement:

"It is the policy of this Company to assure that applicants are employed, and that employees are treated during employment, without regard to their race, religion, sex, color, national origin, age or disability. Such action shall include: employment, upgrading, demotion, or transfer; recruitment or recruitment advertising; layoff or termination; rates of pay or other forms of compensation; and selection for training, including apprenticeship, pre-apprenticeship, and/or on-the-job training."

- 2. **EEO Officer:** The contractor will designate and make known to the contracting officers an EEO Officer who will have the responsibility for and must be capable of effectively administering and promoting an active EEO program and who must be assigned adequate authority and responsibility to do so
- 3. Dissemination of Policy: All members of the contractor's staff who are authorized to hire, supervise, promote, and discharge employees, or who recommend such action, or who are substantially involved in such action, will be made fully cognizant of, and will implement, the contractor's EEO policy and contractual responsibilities to provide EEO in each grade and classification of employment. To ensure that the above agreement will be met, the following actions will be taken as a minimum:
- a. Periodic meetings of supervisory and personnel office employees will be conducted before the start of work and then not less often than once every six months, at which time the contractor's EEO policy and its implementation will be reviewed and explained. The meetings will be conducted by the EEO Officer.
- b. All new supervisory or personnel office employees will be given a thorough indoctrination by the EEO Officer, covering all major aspects of the contractor's EEO obligations within thirty days following their reporting for duty with the contractor.
- c. All personnel who are engaged in direct recruitment for the project will be instructed by the EEO Officer in the contractor's procedures for locating and hiring minorities and women.
- d. Notices and posters setting forth the contractor's EEO policy will be placed in areas readily accessible to employees, applicants for employment and potential employees.
- e. The contractor's EEO policy and the procedures to implement such policy will be brought to the attention of employees by means of meetings, employee handbooks, or other appropriate means.

- **4. Recruitment:** When advertising for employees, the contractor will include in all advertisements for employees the notation: "An Equal Opportunity Employer." All such advertisements will be placed in publications having a large circulation among minorities and women in the area from which the project work force would normally be derived.
- a. The contractor will, unless precluded by a valid bargaining agreement, conduct systematic and direct recruitment through public and private employee referral sources likely to yield qualified minorities and women. To meet this requirement, the contractor will identify sources of potential minority group employees, and establish with such identified sources procedures whereby minority and women applicants may be referred to the contractor for employment consideration.
- b. In the event the contractor has a valid bargaining agreement providing for exclusive hiring hall referrals, the contractor is expected to observe the provisions of that agreement to the extent that the system meets the contractor's compliance with EEO contract provisions. Where implementation of such an agreement has the effect of discriminating against minorities or women, or obligates the contractor to do the same, such implementation violates Federal nondiscrimination provisions.
- c. The contractor will encourage its present employees to refer minorities and women as applicants for employment. Information and procedures with regard to referring such applicants will be discussed with employees.
- **5. Personnel Actions:** Wages, working conditions, and employee benefits shall be established and administered, and personnel actions of every type, including hiring, upgrading, promotion, transfer, demotion, layoff, and termination, shall be taken without regard to race, color, religion, sex, national origin, age or disability. The following procedures shall be followed:
- a. The contractor will conduct periodic inspections of project sites to insure that working conditions and employee facilities do not indicate discriminatory treatment of project site personnel.
- b. The contractor will periodically evaluate the spread of wages paid within each classification to determine any evidence of discriminatory wage practices.
- c. The contractor will periodically review selected personnel actions in depth to determine whether there is evidence of discrimination. Where evidence is found, the contractor will promptly take corrective action. If the review indicates that the discrimination may extend beyond the actions reviewed, such corrective action shall include all affected persons.
- d. The contractor will promptly investigate all complaints of alleged discrimination made to the contractor in connection with its obligations under this contract, will attempt to resolve such complaints, and will take appropriate corrective action within a reasonable time. If the investigation indicates that the discrimination may affect persons other than the complainant, such corrective action shall include such other persons. Upon completion of each investigation, the contractor will inform every complainant of all of their avenues of appeal.

### 6. Training and Promotion:

a. The contractor will assist in locating, qualifying, and increasing the skills of minorities and women who are

applicants for employment or current employees. Such efforts should be aimed at developing full journey level status employees in the type of trade or job classification involved.

- b. Consistent with the contractor's work force requirements and as permissible under Federal and State regulations, the contractor shall make full use of training programs, i.e., apprenticeship, and on-the-job training programs for the geographical area of contract performance. In the event a special provision for training is provided under this contract, this subparagraph will be superseded as indicated in the special provision. The contracting agency may reserve training positions for persons who receive welfare assistance in accordance with 23 U.S.C. 140(a).
- c. The contractor will advise employees and applicants for employment of available training programs and entrance requirements for each.
- d. The contractor will periodically review the training and promotion potential of employees who are minorities and women and will encourage eligible employees to apply for such training and promotion.
- 7. Unions: If the contractor relies in whole or in part upon unions as a source of employees, the contractor will use good faith efforts to obtain the cooperation of such unions to increase opportunities for minorities and women. Actions by the contractor, either directly or through a contractor's association acting as agent, will include the procedures set forth below:
- a. The contractor will use good faith efforts to develop, in cooperation with the unions, joint training programs aimed toward qualifying more minorities and women for membership in the unions and increasing the skills of minorities and women so that they may qualify for higher paying employment.
- b. The contractor will use good faith efforts to incorporate an EEO clause into each union agreement to the end that such union will be contractually bound to refer applicants without regard to their race, color, religion, sex, national origin, age or disability.
- c. The contractor is to obtain information as to the referral practices and policies of the labor union except that to the extent such information is within the exclusive possession of the labor union and such labor union refuses to furnish such information to the contractor, the contractor shall so certify to the contracting agency and shall set forth what efforts have been made to obtain such information.
- d. In the event the union is unable to provide the contractor with a reasonable flow of referrals within the time limit set forth in the collective bargaining agreement, the contractor will, through independent recruitment efforts, fill the employment vacancies without regard to race, color, religion, sex, national origin, age or disability; making full efforts to obtain qualified and/or qualifiable minorities and women. The failure of a union to provide sufficient referrals (even though it is obligated to provide exclusive referrals under the terms of a collective bargaining agreement) does not relieve the contractor from the requirements of this paragraph. In the event the union referral practice prevents the contractor from meeting the obligations pursuant to Executive Order 11246, as amended, and these special provisions, such contractor shall immediately notify the contracting agency.
- 8. Reasonable Accommodation for Applicants / Employees with Disabilities: The contractor must be familiar

with the requirements for and comply with the Americans with Disabilities Act and all rules and regulations established there under. Employers must provide reasonable accommodation in all employment activities unless to do so would cause an undue hardship.

- 9. Selection of Subcontractors, Procurement of Materials and Leasing of Equipment: The contractor shall not discriminate on the grounds of race, color, religion, sex, national origin, age or disability in the selection and retention of subcontractors, including procurement of materials and leases of equipment. The contractor shall take all necessary and reasonable steps to ensure nondiscrimination in the administration of this contract.
- a. The contractor shall notify all potential subcontractors and suppliers and lessors of their EEO obligations under this contract.
- b. The contractor will use good faith efforts to ensure subcontractor compliance with their EEO obligations.

#### 10. Assurance Required by 49 CFR 26.13(b):

- a. The requirements of 49 CFR Part 26 and the State DOT's U.S. DOT-approved DBE program are incorporated by reference.
- b. The contractor or subcontractor shall not discriminate on the basis of race, color, national origin, or sex in the performance of this contract. The contractor shall carry out applicable requirements of 49 CFR Part 26 in the award and administration of DOT-assisted contracts. Failure by the contractor to carry out these requirements is a material breach of this contract, which may result in the termination of this contract or such other remedy as the contracting agency deems appropriate.
- 11. Records and Reports: The contractor shall keep such records as necessary to document compliance with the EEO requirements. Such records shall be retained for a period of three years following the date of the final payment to the contractor for all contract work and shall be available at reasonable times and places for inspection by authorized representatives of the contracting agency and the FHWA.
- a. The records kept by the contractor shall document the following:
- (1) The number and work hours of minority and nonminority group members and women employed in each work classification on the project;
  - (2) The progress and efforts being made in cooperation with unions, when applicable, to increase employment opportunities for minorities and women; and
  - (3) The progress and efforts being made in locating, hiring, training, qualifying, and upgrading minorities and women;
- b. The contractors and subcontractors will submit an annual report to the contracting agency each July for the duration of the project, indicating the number of minority, women, and non-minority group employees currently engaged in each work classification required by the contract work. This information is to be reported on <a href="Form FHWA-1391">Form FHWA-1391</a>. The staffing data should represent the project work force on board in all or any part of the last payroll period preceding the end of July. If on-the-job training is being required by special provision, the contractor

will be required to collect and report training data. The employment data should reflect the work force on board during all or any part of the last payroll period preceding the end of July.

### **III. NONSEGREGATED FACILITIES**

This provision is applicable to all Federal-aid construction contracts and to all related construction subcontracts of \$10,000 or more.

The contractor must ensure that facilities provided for employees are provided in such a manner that segregation on the basis of race, color, religion, sex, or national origin cannot result. The contractor may neither require such segregated use by written or oral policies nor tolerate such use by employee custom. The contractor's obligation extends further to ensure that its employees are not assigned to perform their services at any location, under the contractor's control, where the facilities are segregated. The term "facilities" includes waiting rooms, work areas, restaurants and other eating areas, time clocks, restrooms, washrooms, locker rooms, and other storage or dressing areas, parking lots, drinking fountains, recreation or entertainment areas, transportation, and housing provided for employees. The contractor shall provide separate or single-user restrooms and necessary dressing or sleeping areas to assure privacy between sexes.

### IV. DAVIS-BACON AND RELATED ACT PROVISIONS

This section is applicable to all Federal-aid construction projects exceeding \$2,000 and to all related subcontracts and lower-tier subcontracts (regardless of subcontract size). The requirements apply to all projects located within the right-of-way of a roadway that is functionally classified as Federal-aid highway. This excludes roadways functionally classified as local roads or rural minor collectors, which are exempt. Contracting agencies may elect to apply these requirements to other projects.

The following provisions are from the U.S. Department of Labor regulations in 29 CFR 5.5 "Contract provisions and related matters" with minor revisions to conform to the FHWA-1273 format and FHWA program requirements.

### 1. Minimum wages

a. All laborers and mechanics employed or working upon the site of the work, will be paid unconditionally and not less often than once a week, and without subsequent deduction or rebate on any account (except such payroll deductions as are permitted by regulations issued by the Secretary of Labor under the Copeland Act (29 CFR part 3)), the full amount of wages and bona fide fringe benefits (or cash equivalents thereof) due at time of payment computed at rates not less than those contained in the wage determination of the Secretary of Labor which is attached hereto and made a part hereof, regardless of any contractual relationship which may be alleged to exist between the contractor and such laborers and mechanics.

Contributions made or costs reasonably anticipated for bona fide fringe benefits under section 1(b)(2) of the Davis-Bacon Act on behalf of laborers or mechanics are considered wages paid to such laborers or mechanics, subject to the provisions of paragraph 1.d. of this section; also, regular contributions made or costs incurred for more than a weekly period (but not less often than quarterly) under plans, funds, or programs which cover the particular weekly period, are deemed to be constructively made or incurred during such weekly period. Such laborers and mechanics shall be paid the appropriate wage rate and fringe benefits on the wage determination for the classification of work actually performed, without regard to skill, except as provided in 29 CFR 5.5(a)(4). Laborers or mechanics performing work in more than one classification may be compensated at the rate specified for each classification for the time actually worked therein: Provided, That the employer's payroll records accurately set forth the time spent in each classification in which work is performed. The wage determination (including any additional classification and wage rates conformed under paragraph 1.b. of this section) and the Davis-Bacon poster (WH-1321) shall be posted at all times by the contractor and its subcontractors at the site of the work in a prominent and accessible place where it can be easily seen by the workers.

- b.(1) The contracting officer shall require that any class of laborers or mechanics, including helpers, which is not listed in the wage determination and which is to be employed under the contract shall be classified in conformance with the wage determination. The contracting officer shall approve an additional classification and wage rate and fringe benefits therefore only when the following criteria have been met:
  - (i) The work to be performed by the classification requested is not performed by a classification in the wage determination; and
  - (ii) The classification is utilized in the area by the construction industry; and
  - (iii) The proposed wage rate, including any bona fide fringe benefits, bears a reasonable relationship to the wage rates contained in the wage determination.
  - (2) If the contractor and the laborers and mechanics to be employed in the classification (if known), or their representatives, and the contracting officer agree on the classification and wage rate (including the amount designated for fringe benefits where appropriate), a report of the action taken shall be sent by the contracting officer to the Administrator of the Wage and Hour Division, Employment Standards Administration, U.S. Department of Labor, Washington, DC 20210. The Administrator, or an authorized representative, will approve, modify, or disapprove every additional classification action within 30 days of receipt and so advise the contracting officer or will notify the contracting officer within the 30-day period that additional time is necessary.
  - (3) In the event the contractor, the laborers or mechanics to be employed in the classification or their representatives, and the contracting officer do not agree on the proposed classification and wage rate (including the amount designated for fringe benefits, where appropriate), the contracting officer shall refer the questions, including the views of all interested parties and the recommendation of the contracting officer, to the Wage and Hour Administrator for determination. The Wage and Hour Administrator, or an authorized representative, will issue a determination within 30 days of receipt and so advise the contracting officer or

will notify the contracting officer within the 30-day period that additional time is necessary.

- (4) The wage rate (including fringe benefits where appropriate) determined pursuant to paragraphs 1.b.(2) or 1.b.(3) of this section, shall be paid to all workers performing work in the classification under this contract from the first day on which work is performed in the classification.
- c. Whenever the minimum wage rate prescribed in the contract for a class of laborers or mechanics includes a fringe benefit which is not expressed as an hourly rate, the contractor shall either pay the benefit as stated in the wage determination or shall pay another bona fide fringe benefit or an hourly cash equivalent thereof.
- d. If the contractor does not make payments to a trustee or other third person, the contractor may consider as part of the wages of any laborer or mechanic the amount of any costs reasonably anticipated in providing bona fide fringe benefits under a plan or program, Provided, That the Secretary of Labor has found, upon the written request of the contractor, that the applicable standards of the Davis-Bacon Act have been met. The Secretary of Labor may require the contractor to set aside in a separate account assets for the meeting of obligations under the plan or program.

#### 2. Withholding

The contracting agency shall upon its own action or upon written request of an authorized representative of the Department of Labor, withhold or cause to be withheld from the contractor under this contract, or any other Federal contract with the same prime contractor, or any other federallyassisted contract subject to Davis-Bacon prevailing wage requirements, which is held by the same prime contractor, so much of the accrued payments or advances as may be considered necessary to pay laborers and mechanics, including apprentices, trainees, and helpers, employed by the contractor or any subcontractor the full amount of wages required by the contract. In the event of failure to pay any laborer or mechanic, including any apprentice, trainee, or helper, employed or working on the site of the work, all or part of the wages required by the contract, the contracting agency may, after written notice to the contractor, take such action as may be necessary to cause the suspension of any further payment, advance, or guarantee of funds until such violations have ceased.

### 3. Payrolls and basic records

a. Payrolls and basic records relating thereto shall be maintained by the contractor during the course of the work and preserved for a period of three years thereafter for all laborers and mechanics working at the site of the work. Such records shall contain the name, address, and social security number of each such worker, his or her correct classification, hourly rates of wages paid (including rates of contributions or costs anticipated for bona fide fringe benefits or cash equivalents thereof of the types described in section 1(b)(2)(B) of the Davis-Bacon Act), daily and weekly number of hours worked, deductions made and actual wages paid. Whenever the Secretary of Labor has found under 29 CFR 5.5(a)(1)(iv) that the wages of any laborer or mechanic include the amount of any costs reasonably anticipated in providing benefits under a plan or program described in section 1(b)(2)(B) of the Davis-

Bacon Act, the contractor shall maintain records which show that the commitment to provide such benefits is enforceable, that the plan or program is financially responsible, and that the plan or program has been communicated in writing to the laborers or mechanics affected, and records which show the costs anticipated or the actual cost incurred in providing such benefits. Contractors employing apprentices or trainees under approved programs shall maintain written evidence of the registration of apprenticeship programs and certification of trainee programs, the registration of the apprentices and trainees, and the ratios and wage rates prescribed in the applicable programs.

- b.(1) The contractor shall submit weekly for each week in which any contract work is performed a copy of all payrolls to the contracting agency. The payrolls submitted shall set out accurately and completely all of the information required to be maintained under 29 CFR 5.5(a)(3)(i), except that full social security numbers and home addresses shall not be included on weekly transmittals. Instead the payrolls shall only need to include an individually identifying number for each employee ( e.g., the last four digits of the employee's social security number). The required weekly payroll information may be submitted in any form desired. Optional Form WH-347 is available for this purpose from the Wage and Hour Division Web site at http://www.dol.gov/esa/whd/forms/wh347instr.htm or its successor site. The prime contractor is responsible for the submission of copies of payrolls by all subcontractors. Contractors and subcontractors shall maintain the full social security number and current address of each covered worker, and shall provide them upon request to the contracting agency for transmission to the State DOT, the FHWA or the Wage and Hour Division of the Department of Labor for purposes of an investigation or audit of compliance with prevailing wage requirements. It is not a violation of this section for a prime contractor to require a subcontractor to provide addresses and social security numbers to the prime contractor for its own records, without weekly submission to the contracting agency...
- (2) Each payroll submitted shall be accompanied by a "Statement of Compliance," signed by the contractor or subcontractor or his or her agent who pays or supervises the payment of the persons employed under the contract and shall certify the following:
  - (i) That the payroll for the payroll period contains the information required to be provided under §5.5 (a)(3)(ii) of Regulations, 29 CFR part 5, the appropriate information is being maintained under §5.5 (a)(3)(i) of Regulations, 29 CFR part 5, and that such information is correct and complete;
  - (ii) That each laborer or mechanic (including each helper, apprentice, and trainee) employed on the contract during the payroll period has been paid the full weekly wages earned, without rebate, either directly or indirectly, and that no deductions have been made either directly or indirectly from the full wages earned, other than permissible deductions as set forth in Regulations, 29 CFR part 3;
  - (iii) That each laborer or mechanic has been paid not less than the applicable wage rates and fringe benefits or cash equivalents for the classification of work performed, as specified in the applicable wage determination incorporated into the contract.

- (3) The weekly submission of a properly executed certification set forth on the reverse side of Optional Form WH–347 shall satisfy the requirement for submission of the "Statement of Compliance" required by paragraph 3.b.(2) of this section.
- (4) The falsification of any of the above certifications may subject the contractor or subcontractor to civil or criminal prosecution under section 1001 of title 18 and section 231 of title 31 of the United States Code.
- c. The contractor or subcontractor shall make the records required under paragraph 3.a. of this section available for inspection, copying, or transcription by authorized representatives of the contracting agency, the State DOT, the FHWA, or the Department of Labor, and shall permit such representatives to interview employees during working hours on the job. If the contractor or subcontractor fails to submit the required records or to make them available, the FHWA may, after written notice to the contractor, the contracting agency or the State DOT, take such action as may be necessary to cause the suspension of any further payment, advance, or guarantee of funds. Furthermore, failure to submit the required records upon request or to make such records available may be grounds for debarment action pursuant to 29 CFR 5.12.

### 4. Apprentices and trainees

a. Apprentices (programs of the USDOL).

Apprentices will be permitted to work at less than the predetermined rate for the work they performed when they are employed pursuant to and individually registered in a bona fide apprenticeship program registered with the U.S. Department of Labor, Employment and Training Administration, Office of Apprenticeship Training, Employer and Labor Services, or with a State Apprenticeship Agency recognized by the Office, or if a person is employed in his or her first 90 days of probationary employment as an apprentice in such an apprenticeship program, who is not individually registered in the program, but who has been certified by the Office of Apprenticeship Training, Employer and Labor Services or a State Apprenticeship Agency (where appropriate) to be eligible for probationary employment as an apprentice.

The allowable ratio of apprentices to journeymen on the job site in any craft classification shall not be greater than the ratio permitted to the contractor as to the entire work force under the registered program. Any worker listed on a payroll at an apprentice wage rate, who is not registered or otherwise employed as stated above, shall be paid not less than the applicable wage rate on the wage determination for the classification of work actually performed. In addition, any apprentice performing work on the job site in excess of the ratio permitted under the registered program shall be paid not less than the applicable wage rate on the wage determination for the work actually performed. Where a contractor is performing construction on a project in a locality other than that in which its program is registered, the ratios and wage rates (expressed in percentages of the journeyman's hourly rate) specified in the contractor's or subcontractor's registered program shall be observed.

Every apprentice must be paid at not less than the rate specified in the registered program for the apprentice's level of progress, expressed as a percentage of the journeymen hourly rate specified in the applicable wage determination. Apprentices shall be paid fringe benefits in accordance with the provisions of the apprenticeship program. If the apprenticeship program does not specify fringe benefits, apprentices must be paid the full amount of fringe benefits listed on the wage determination for the applicable classification. If the Administrator determines that a different practice prevails for the applicable apprentice classification, fringes shall be paid in accordance with that determination.

In the event the Office of Apprenticeship Training, Employer and Labor Services, or a State Apprenticeship Agency recognized by the Office, withdraws approval of an apprenticeship program, the contractor will no longer be permitted to utilize apprentices at less than the applicable predetermined rate for the work performed until an acceptable program is approved.

b. Trainees (programs of the USDOL).

Except as provided in 29 CFR 5.16, trainees will not be permitted to work at less than the predetermined rate for the work performed unless they are employed pursuant to and individually registered in a program which has received prior approval, evidenced by formal certification by the U.S. Department of Labor, Employment and Training Administration.

The ratio of trainees to journeymen on the job site shall not be greater than permitted under the plan approved by the Employment and Training Administration.

Every trainee must be paid at not less than the rate specified in the approved program for the trainee's level of progress. expressed as a percentage of the journeyman hourly rate specified in the applicable wage determination. Trainees shall be paid fringe benefits in accordance with the provisions of the trainee program. If the trainee program does not mention fringe benefits, trainees shall be paid the full amount of fringe benefits listed on the wage determination unless the Administrator of the Wage and Hour Division determines that there is an apprenticeship program associated with the corresponding journeyman wage rate on the wage determination which provides for less than full fringe benefits for apprentices. Any employee listed on the payroll at a trainee rate who is not registered and participating in a training plan approved by the Employment and Training Administration shall be paid not less than the applicable wage rate on the wage determination for the classification of work actually performed. In addition, any trainee performing work on the job site in excess of the ratio permitted under the registered program shall be paid not less than the applicable wage rate on the wage determination for the work actually performed.

In the event the Employment and Training Administration withdraws approval of a training program, the contractor will no longer be permitted to utilize trainees at less than the applicable predetermined rate for the work performed until an acceptable program is approved.

c. Equal employment opportunity. The utilization of apprentices, trainees and journeymen under this part shall be in conformity with the equal employment opportunity requirements of Executive Order 11246, as amended, and 29 CFR part 30.

d. Apprentices and Trainees (programs of the U.S. DOT).

Apprentices and trainees working under apprenticeship and skill training programs which have been certified by the Secretary of Transportation as promoting EEO in connection with Federal-aid highway construction programs are not subject to the requirements of paragraph 4 of this Section IV. The straight time hourly wage rates for apprentices and trainees under such programs will be established by the particular programs. The ratio of apprentices and trainees to journeymen shall not be greater than permitted by the terms of the particular program.

- **5. Compliance with Copeland Act requirements.** The contractor shall comply with the requirements of 29 CFR part 3, which are incorporated by reference in this contract.
- **6. Subcontracts.** The contractor or subcontractor shall insert Form FHWA-1273 in any subcontracts and also require the subcontractors to include Form FHWA-1273 in any lower tier subcontracts. The prime contractor shall be responsible for the compliance by any subcontractor or lower tier subcontractor with all the contract clauses in 29 CFR 5.5.
- **7. Contract termination: debarment.** A breach of the contract clauses in 29 CFR 5.5 may be grounds for termination of the contract, and for debarment as a contractor and a subcontractor as provided in 29 CFR 5.12.
- 8. Compliance with Davis-Bacon and Related Act requirements. All rulings and interpretations of the Davis-Bacon and Related Acts contained in 29 CFR parts 1, 3, and 5 are herein incorporated by reference in this contract.
- 9. Disputes concerning labor standards. Disputes arising out of the labor standards provisions of this contract shall not be subject to the general disputes clause of this contract. Such disputes shall be resolved in accordance with the procedures of the Department of Labor set forth in 29 CFR parts 5, 6, and 7. Disputes within the meaning of this clause include disputes between the contractor (or any of its subcontractors) and the contracting agency, the U.S. Department of Labor, or the employees or their representatives.

### 10. Certification of eligibility.

- a. By entering into this contract, the contractor certifies that neither it (nor he or she) nor any person or firm who has an interest in the contractor's firm is a person or firm ineligible to be awarded Government contracts by virtue of section 3(a) of the Davis-Bacon Act or 29 CFR 5.12(a)(1).
- b. No part of this contract shall be subcontracted to any person or firm ineligible for award of a Government contract by virtue of section 3(a) of the Davis-Bacon Act or 29 CFR 5.12(a)(1).
- c. The penalty for making false statements is prescribed in the U.S. Criminal Code, 18 U.S.C. 1001.

### V. CONTRACT WORK HOURS AND SAFETY STANDARDS ACT

The following clauses apply to any Federal-aid construction contract in an amount in excess of \$100,000 and subject to the overtime provisions of the Contract Work Hours and Safety Standards Act. These clauses shall be inserted in addition to the clauses required by 29 CFR 5.5(a) or 29 CFR 4.6. As used in this paragraph, the terms laborers and mechanics include watchmen and guards.

- 1. Overtime requirements. No contractor or subcontractor contracting for any part of the contract work which may require or involve the employment of laborers or mechanics shall require or permit any such laborer or mechanic in any workweek in which he or she is employed on such work to work in excess of forty hours in such workweek unless such laborer or mechanic receives compensation at a rate not less than one and one-half times the basic rate of pay for all hours worked in excess of forty hours in such workweek.
- 2. Violation; liability for unpaid wages; liquidated damages. In the event of any violation of the clause set forth in paragraph (1.) of this section, the contractor and any subcontractor responsible therefor shall be liable for the unpaid wages. In addition, such contractor and subcontractor shall be liable to the United States (in the case of work done under contract for the District of Columbia or a territory, to such District or to such territory), for liquidated damages. Such liquidated damages shall be computed with respect to each individual laborer or mechanic, including watchmen and guards, employed in violation of the clause set forth in paragraph (1.) of this section, in the sum of \$10 for each calendar day on which such individual was required or permitted to work in excess of the standard workweek of forty hours without payment of the overtime wages required by the clause set forth in paragraph (1.) of this section.
- 3. Withholding for unpaid wages and liquidated damages. The FHWA or the contacting agency shall upon its own action or upon written request of an authorized representative of the Department of Labor withhold or cause to be withheld, from any moneys payable on account of work performed by the contractor or subcontractor under any such contract or any other Federal contract with the same prime contractor, or any other federally-assisted contract subject to the Contract Work Hours and Safety Standards Act, which is held by the same prime contractor, such sums as may be determined to be necessary to satisfy any liabilities of such contractor or subcontractor for unpaid wages and liquidated damages as provided in the clause set forth in paragraph (2.) of this section.
- 4. Subcontracts. The contractor or subcontractor shall insert in any subcontracts the clauses set forth in paragraph (1.) through (4.) of this section and also a clause requiring the subcontractors to include these clauses in any lower tier subcontracts. The prime contractor shall be responsible for compliance by any subcontractor or lower tier subcontractor with the clauses set forth in paragraphs (1.) through (4.) of this section.

### VI. SUBLETTING OR ASSIGNING THE CONTRACT

This provision is applicable to all Federal-aid construction contracts on the National Highway System.

- 1. The contractor shall perform with its own organization contract work amounting to not less than 30 percent (or a greater percentage if specified elsewhere in the contract) of the total original contract price, excluding any specialty items designated by the contracting agency. Specialty items may be performed by subcontract and the amount of any such specialty items performed may be deducted from the total original contract price before computing the amount of work required to be performed by the contractor's own organization (23 CFR 635.116).
- a. The term "perform work with its own organization" refers to workers employed or leased by the prime contractor, and equipment owned or rented by the prime contractor, with or without operators. Such term does not include employees or equipment of a subcontractor or lower tier subcontractor, agents of the prime contractor, or any other assignees. The term may include payments for the costs of hiring leased employees from an employee leasing firm meeting all relevant Federal and State regulatory requirements. Leased employees may only be included in this term if the prime contractor meets all of the following conditions:
- the prime contractor maintains control over the supervision of the day-to-day activities of the leased employees;
- (2) the prime contractor remains responsible for the quality of the work of the leased employees;
- (3) the prime contractor retains all power to accept or exclude individual employees from work on the project; and
- (4) the prime contractor remains ultimately responsible for the payment of predetermined minimum wages, the submission of payrolls, statements of compliance and all other Federal regulatory requirements.
- b. "Specialty Items" shall be construed to be limited to work that requires highly specialized knowledge, abilities, or equipment not ordinarily available in the type of contracting organizations qualified and expected to bid or propose on the contract as a whole and in general are to be limited to minor components of the overall contract.
- 2. The contract amount upon which the requirements set forth in paragraph (1) of Section VI is computed includes the cost of material and manufactured products which are to be purchased or produced by the contractor under the contract provisions.
- 3. The contractor shall furnish (a) a competent superintendent or supervisor who is employed by the firm, has full authority to direct performance of the work in accordance with the contract requirements, and is in charge of all construction operations (regardless of who performs the work) and (b) such other of its own organizational resources (supervision, management, and engineering services) as the contracting officer determines is necessary to assure the performance of the contract.
- 4. No portion of the contract shall be sublet, assigned or otherwise disposed of except with the written consent of the contracting officer, or authorized representative, and such consent when given shall not be construed to relieve the contractor of any responsibility for the fulfillment of the contract. Written consent will be given only after the contracting agency has assured that each subcontract is

evidenced in writing and that it contains all pertinent provisions and requirements of the prime contract.

5. The 30% self-performance requirement of paragraph (1) is not applicable to design-build contracts; however, contracting agencies may establish their own self-performance requirements.

#### VII. SAFETY: ACCIDENT PREVENTION

- This provision is applicable to all Federal-aid construction contracts and to all related subcontracts.
- 1. In the performance of this contract the contractor shall comply with all applicable Federal, State, and local laws governing safety, health, and sanitation (23 CFR 635). The contractor shall provide all safeguards, safety devices and protective equipment and take any other needed actions as it determines, or as the contracting officer may determine, to be reasonably necessary to protect the life and health of employees on the job and the safety of the public and to protect property in connection with the performance of the work covered by the contract.
- 2. It is a condition of this contract, and shall be made a condition of each subcontract, which the contractor enters into pursuant to this contract, that the contractor and any subcontractor shall not permit any employee, in performance of the contract, to work in surroundings or under conditions which are unsanitary, hazardous or dangerous to his/her health or safety, as determined under construction safety and health standards (29 CFR 1926) promulgated by the Secretary of Labor, in accordance with Section 107 of the Contract Work Hours and Safety Standards Act (40 U.S.C. 3704).
- 3. Pursuant to 29 CFR 1926.3, it is a condition of this contract that the Secretary of Labor or authorized representative thereof, shall have right of entry to any site of contract performance to inspect or investigate the matter of compliance with the construction safety and health standards and to carry out the duties of the Secretary under Section 107 of the Contract Work Hours and Safety Standards Act (40 U.S.C.3704).

### VIII. FALSE STATEMENTS CONCERNING HIGHWAY PROJECTS

T h i s p r o v i s i o n i s applicable to all Federal-aid construction contracts and to all related subcontracts.

In order to assure high quality and durable construction in conformity with approved plans and specifications and a high degree of reliability on statements and representations made by engineers, contractors, suppliers, and workers on Federal-aid highway projects, it is essential that all persons concerned with the project perform their functions as carefully, thoroughly, and honestly as possible. Willful falsification, distortion, or misrepresentation with respect to any facts related to the project is a violation of Federal law. To prevent any misunderstanding regarding the seriousness of these and similar acts, Form FHWA-1022 shall be posted on each Federal-aid highway project (23 CFR 635) in one or more places where it is readily available to all persons concerned with the project:

18 U.S.C. 1020 reads as follows:

"Whoever, being an officer, agent, or employee of the United States, or of any State or Territory, or whoever, whether a person, association, firm, or corporation, knowingly makes any false statement, false representation, or false report as to the character, quality, quantity, or cost of the material used or to be used, or the quantity or quality of the work performed or to be performed, or the cost thereof in connection with the submission of plans, maps, specifications, contracts, or costs of construction on any highway or related project submitted for approval to the Secretary of Transportation; or

Whoever knowingly makes any false statement, false representation, false report or false claim with respect to the character, quality, quantity, or cost of any work performed or to be performed, or materials furnished or to be furnished, in connection with the construction of any highway or related project approved by the Secretary of Transportation; or

Whoever knowingly makes any false statement or false representation as to material fact in any statement, certificate, or report submitted pursuant to provisions of the Federal-aid Roads Act approved July 1, 1916, (39 Stat. 355), as amended and supplemented;

Shall be fined under this title or imprisoned not more than 5 years or both."

### IX. IMPLEMENTATION OF CLEAN AIR ACT AND FEDERAL WATER POLLUTION CONTROL ACT

This provision is applicable to all Federal-aid construction contracts and to all related subcontracts.

By submission of this bid/proposal or the execution of this contract, or subcontract, as appropriate, the bidder, proposer, Federal-aid construction contractor, or subcontractor, as appropriate, will be deemed to have stipulated as follows:

- 1. That any person who is or will be utilized in the performance of this contract is not prohibited from receiving an award due to a violation of Section 508 of the Clean Water Act or Section 306 of the Clean Air Act.
- 2. That the contractor agrees to include or cause to be included the requirements of paragraph (1) of this Section X in every subcontract, and further agrees to take such action as the contracting agency may direct as a means of enforcing such requirements.

# X. CERTIFICATION REGARDING DEBARMENT, SUSPENSION, INELIGIBILITY AND VOLUNTARY EXCLUSION

This provision is applicable to all Federal-aid construction contracts, design-build contracts, subcontracts, lower-tier subcontracts, purchase orders, lease agreements, consultant contracts or any other covered transaction requiring FHWA approval or that is estimated to cost \$25,000 or more – as defined in 2 CFR Parts 180 and 1200.

### 1. Instructions for Certification - First Tier Participants:

- a. By signing and submitting this proposal, the prospective first tier participant is providing the certification set out below.
- b. The inability of a person to provide the certification set out below will not necessarily result in denial of participation in this

covered transaction. The prospective first tier participant shall submit an explanation of why it cannot provide the certification set out below. The certification or explanation will be considered in connection with the department or agency's determination whether to enter into this transaction. However, failure of the prospective first tier participant to furnish a certification or an explanation shall disqualify such a person from participation in this transaction.

- c. The certification in this clause is a material representation of fact upon which reliance was placed when the contracting agency determined to enter into this transaction. If it is later determined that the prospective participant knowingly rendered an erroneous certification, in addition to other remedies available to the Federal Government, the contracting agency may terminate this transaction for cause of default.
- d. The prospective first tier participant shall provide immediate written notice to the contracting agency to whom this proposal is submitted if any time the prospective first tier participant learns that its certification was erroneous when submitted or has become erroneous by reason of changed circumstances.
- e. The terms "covered transaction," "debarred,"
  "suspended," "ineligible," "participant," "person," "principal,"
  and "voluntarily excluded," as used in this clause, are defined
  in 2 CFR Parts 180 and 1200. "First Tier Covered
  Transactions" refers to any covered transaction between a
  grantee or subgrantee of Federal funds and a participant (such
  as the prime or general contract). "Lower Tier Covered
  Transactions" refers to any covered transaction under a First
  Tier Covered Transaction (such as subcontracts). "First Tier
  Participant" refers to the participant who has entered into a
  covered transaction with a grantee or subgrantee of Federal
  funds (such as the prime or general contractor). "Lower Tier
  Participant" refers any participant who has entered into a
  covered transaction with a First Tier Participant or other Lower
  Tier Participants (such as subcontractors and suppliers).
- f. The prospective first tier participant agrees by submitting this proposal that, should the proposed covered transaction be entered into, it shall not knowingly enter into any lower tier covered transaction with a person who is debarred, suspended, declared ineligible, or voluntarily excluded from participation in this covered transaction, unless authorized by the department or agency entering into this transaction.
- g. The prospective first tier participant further agrees by submitting this proposal that it will include the clause titled "Certification Regarding Debarment, Suspension, Ineligibility and Voluntary Exclusion-Lower Tier Covered Transactions," provided by the department or contracting agency, entering into this covered transaction, without modification, in all lower tier covered transactions and in all solicitations for lower tier covered transactions exceeding the \$25,000 threshold.
- h. A participant in a covered transaction may rely upon a certification of a prospective participant in a lower tier covered transaction that is not debarred, suspended, ineligible, or voluntarily excluded from the covered transaction, unless it knows that the certification is erroneous. A participant is responsible for ensuring that its principals are not suspended, debarred, or otherwise ineligible to participate in covered transactions. To verify the eligibility of its principals, as well as the eligibility of any lower tier prospective participants, each participant may, but is not required to, check the Excluded Parties List System website (https://www.epls.gov/), which is compiled by the General Services Administration.

- i. Nothing contained in the foregoing shall be construed to require the establishment of a system of records in order to render in good faith the certification required by this clause. The knowledge and information of the prospective participant is not required to exceed that which is normally possessed by a prudent person in the ordinary course of business dealings.
- j. Except for transactions authorized under paragraph (f) of these instructions, if a participant in a covered transaction knowingly enters into a lower tier covered transaction with a person who is suspended, debarred, ineligible, or voluntarily excluded from participation in this transaction, in addition to other remedies available to the Federal Government, the department or agency may terminate this transaction for cause or default.

\* \* \* \* \*

# 2. Certification Regarding Debarment, Suspension, Ineligibility and Voluntary Exclusion – First Tier Participants:

- a. The prospective first tier participant certifies to the best of its knowledge and belief, that it and its principals:
- Are not presently debarred, suspended, proposed for debarment, declared ineligible, or voluntarily excluded from participating in covered transactions by any Federal department or agency;
- (2) Have not within a three-year period preceding this proposal been convicted of or had a civil judgment rendered against them for commission of fraud or a criminal offense in connection with obtaining, attempting to obtain, or performing a public (Federal, State or local) transaction or contract under a public transaction; violation of Federal or State antitrust statutes or commission of embezzlement, theft, forgery, bribery, falsification or destruction of records, making false statements, or receiving stolen property;
- (3) Are not presently indicted for or otherwise criminally or civilly charged by a governmental entity (Federal, State or local) with commission of any of the offenses enumerated in paragraph (a)(2) of this certification; and
- (4) Have not within a three-year period preceding this application/proposal had one or more public transactions (Federal, State or local) terminated for cause or default.
- b. Where the prospective participant is unable to certify to any of the statements in this certification, such prospective participant shall attach an explanation to this proposal.

### 2. Instructions for Certification - Lower Tier Participants:

(Applicable to all subcontracts, purchase orders and other lower tier transactions requiring prior FHWA approval or estimated to cost \$25,000 or more - 2 CFR Parts 180 and 1200)

- a. By signing and submitting this proposal, the prospective lower tier is providing the certification set out below.
- b. The certification in this clause is a material representation of fact upon which reliance was placed when this transaction was entered into. If it is later determined that the prospective lower tier participant knowingly rendered an erroneous certification, in addition to other remedies available to the Federal Government, the department, or agency with which

this transaction originated may pursue available remedies, including suspension and/or debarment.

- c. The prospective lower tier participant shall provide immediate written notice to the person to which this proposal is submitted if at any time the prospective lower tier participant learns that its certification was erroneous by reason of changed circumstances.
- d. The terms "covered transaction," "debarred,"
  "suspended," "ineligible," "participant," "person," "principal,"
  and "voluntarily excluded," as used in this clause, are defined
  in 2 CFR Parts 180 and 1200. You may contact the person to
  which this proposal is submitted for assistance in obtaining a
  copy of those regulations. "First Tier Covered Transactions"
  refers to any covered transaction between a grantee or
  subgrantee of Federal funds and a participant (such as the
  prime or general contract). "Lower Tier Covered Transactions"
  refers to any covered transaction under a First Tier Covered
  Transaction (such as subcontracts). "First Tier Participant"
  refers to the participant who has entered into a covered
  transaction with a grantee or subgrantee of Federal funds
  (such as the prime or general contractor). "Lower Tier
  Participant" refers any participant who has entered into a
  covered transaction with a First Tier Participant or other Lower
  Tier Participants (such as subcontractors and suppliers).
- e. The prospective lower tier participant agrees by submitting this proposal that, should the proposed covered transaction be entered into, it shall not knowingly enter into any lower tier covered transaction with a person who is debarred, suspended, declared ineligible, or voluntarily excluded from participation in this covered transaction, unless authorized by the department or agency with which this transaction originated.
- f. The prospective lower tier participant further agrees by submitting this proposal that it will include this clause titled "Certification Regarding Debarment, Suspension, Ineligibility and Voluntary Exclusion-Lower Tier Covered Transaction," without modification, in all lower tier covered transactions and in all solicitations for lower tier covered transactions exceeding the \$25,000 threshold.
- g. A participant in a covered transaction may rely upon a certification of a prospective participant in a lower tier covered transaction that is not debarred, suspended, ineligible, or voluntarily excluded from the covered transaction, unless it knows that the certification is erroneous. A participant is responsible for ensuring that its principals are not suspended, debarred, or otherwise ineligible to participate in covered transactions. To verify the eligibility of its principals, as well as the eligibility of any lower tier prospective participants, each participant may, but is not required to, check the Excluded Parties List System website (https://www.epls.gov/), which is compiled by the General Services Administration.
- h. Nothing contained in the foregoing shall be construed to require establishment of a system of records in order to render in good faith the certification required by this clause. The knowledge and information of participant is not required to exceed that which is normally possessed by a prudent person in the ordinary course of business dealings.
- i. Except for transactions authorized under paragraph e of these instructions, if a participant in a covered transaction knowingly enters into a lower tier covered transaction with a person who is suspended, debarred, ineligible, or voluntarily excluded from participation in this transaction, in addition to other remedies available to the Federal Government, the

department or agency with which this transaction originated may pursue available remedies, including suspension and/or debarment.

\* \* \* \* \*

# Certification Regarding Debarment, Suspension, Ineligibility and Voluntary Exclusion--Lower Tier Participants:

- 1. The prospective lower tier participant certifies, by submission of this proposal, that neither it nor its principals is presently debarred, suspended, proposed for debarment, declared ineligible, or voluntarily excluded from participating in covered transactions by any Federal department or agency.
- 2. Where the prospective lower tier participant is unable to certify to any of the statements in this certification, such prospective participant shall attach an explanation to this proposal.

\* \* \* \* \*

### XI. CERTIFICATION REGARDING USE OF CONTRACT FUNDS FOR LOBBYING

This provision is applicable to all Federal-aid construction contracts and to all related subcontracts which exceed \$100,000 (49 CFR 20).

- 1. The prospective participant certifies, by signing and submitting this bid or proposal, to the best of his or her knowledge and belief, that:
- a. No Federal appropriated funds have been paid or will be paid, by or on behalf of the undersigned, to any person for influencing or attempting to influence an officer or employee of any Federal agency, a Member of Congress, an officer or employee of Congress, or an employee of a Member of Congress in connection with the awarding of any Federal contract, the making of any Federal grant, the making of any Federal loan, the entering into of any cooperative agreement, and the extension, continuation, renewal, amendment, or modification of any Federal contract, grant, loan, or cooperative agreement.
- b. If any funds other than Federal appropriated funds have been paid or will be paid to any person for influencing or attempting to influence an officer or employee of any Federal agency, a Member of Congress, an officer or employee of Congress, or an employee of a Member of Congress in connection with this Federal contract, grant, loan, or cooperative agreement, the undersigned shall complete and submit Standard Form-LLL, "Disclosure Form to Report Lobbying," in accordance with its instructions.
- 2. This certification is a material representation of fact upon which reliance was placed when this transaction was made or entered into. Submission of this certification is a prerequisite for making or entering into this transaction imposed by 31 U.S.C. 1352. Any person who fails to file the required certification shall be subject to a civil penalty of not less than \$10,000 and not more than \$100,000 for each such failure.
- 3. The prospective participant also agrees by submitting its bid or proposal that the participant shall require that the language of this certification be included in all lower tier subcontracts, which exceed \$100,000 and that all such recipients shall certify and disclose accordingly.

# ATTACHMENT A - EMPLOYMENT AND MATERIALS PREFERENCE FOR APPALACHIAN DEVELOPMENT HIGHWAY SYSTEM OR APPALACHIAN LOCAL ACCESS ROAD CONTRACTS

This provision is applicable to all Federal-aid projects funded under the Appalachian Regional Development Act of 1965.

- 1. During the performance of this contract, the contractor undertaking to do work which is, or reasonably may be, done as on-site work, shall give preference to qualified persons who regularly reside in the labor area as designated by the DOL wherein the contract work is situated, or the subregion, or the Appalachian counties of the State wherein the contract work is situated, except:
- a. To the extent that qualified persons regularly residing in the area are not available.
- b. For the reasonable needs of the contractor to employ supervisory or specially experienced personnel necessary to assure an efficient execution of the contract work.
- c. For the obligation of the contractor to offer employment to present or former employees as the result of a lawful collective bargaining contract, provided that the number of nonresident persons employed under this subparagraph (1c) shall not exceed 20 percent of the total number of employees employed by the contractor on the contract work, except as provided in subparagraph (4) below.
- 2. The contractor shall place a job order with the State Employment Service indicating (a) the classifications of the laborers, mechanics and other employees required to perform the contract work, (b) the number of employees required in each classification, (c) the date on which the participant estimates such employees will be required, and (d) any other pertinent information required by the State Employment Service to complete the job order form. The job order may be placed with the State Employment Service in writing or by telephone. If during the course of the contract work, the information submitted by the contractor in the original job order is substantially modified, the participant shall promptly notify the State Employment Service.
- 3. The contractor shall give full consideration to all qualified job applicants referred to him by the State Employment Service. The contractor is not required to grant employment to any job applicants who, in his opinion, are not qualified to perform the classification of work required.
- 4. If, within one week following the placing of a job order by the contractor with the State Employment Service, the State Employment Service is unable to refer any qualified job applicants to the contractor, or less than the number requested, the State Employment Service will forward a certificate to the contractor indicating the unavailability of applicants. Such certificate shall be made a part of the contractor's permanent project records. Upon receipt of this certificate, the contractor may employ persons who do not normally reside in the labor area to fill positions covered by the certificate, notwithstanding the provisions of subparagraph (1c) above
- 5. The provisions of 23 CFR 633.207(e) allow the contracting agency to provide a contractual preference for the use of mineral resource materials native to the Appalachian region.

6. The contractor shall include the provisions of Sections 1 through 4 of this Attachment A in every subcontract for work which is, or reasonably may be, done as on-site work.

### KENTUCKY TRANSPORTATION CABINET DEPARTMENT OF HIGHWAYS

# EMPLOYMENT REQUIREMENTS RELATING TO NONDISCRIMINATION OF EMPLOYEES (APPLICABLE TO FEDERAL-AID SYSTEM CONTRACTS)

### AN ACT OF THE KENTUCKY GENERAL ASSEMBLY TO PREVENT DISCRIMINATION IN EMPLOYMENT

### KRS CHAPTER 344 EFFECTIVE JUNE 16, 1972

The contract on this project, in accordance with KRS Chapter 344, provides that during the performance of this contract, the contractor agrees as follows:

- 1. The contractor shall not fail or refuse to hire, or shall not discharge any individual, or otherwise discriminate against an individual with respect to his compensation, terms, conditions, or privileges of employment, because of such individual's race, color, religion, national origin, sex, disability or age (forty and above); or limit, segregate, or classify his employees in any way which would deprive or tend to deprive an individual of employment opportunities or otherwise adversely affect his status as an employee, because of such individual's race, color, religion, national origin, sex, disability or age forty (40) and over. The contractor agrees to post in conspicuous places, available to employees and applicants for employment, notices to be provided setting forth the provisions of this nondiscrimination clause.
- 2. The contractor shall not print or publish or cause to be printed or published a notice or advertisement relating to employment by such an employer or membership in or any classification or referral for employment by the employment agency, indicating any preference, limitation, specification, or discrimination, based on race, color, religion, national origin, sex, or age forty (40) and over, or because the person is a qualified individual with a disability, except that such a notice or advertisement may indicate a preference, limitation, or specification based on religion, national origin, sex, or age forty (40) and over, or because the person is a qualified individual with a disability, when religion, national origin, sex, or age forty (40) and over, or because the person is a qualified individual with a disability, is a bona fide occupational qualification for employment.
- 3. If the contractor is in control of apprenticeship or other training or retraining, including on-the-job training programs, he shall not discriminate against an individual because of his race, color, religion, national origin, sex, disability or age forty (40) and over, in admission to, or employment in any program established to provide apprenticeship or other training.

4. The contractor will send to each labor union or representative of workers with which he has a collective bargaining agreement or other contract or understanding, a notice to be provided advising the said labor union or workers' representative of the contractor's commitments under this section, and shall post copies of the notice in conspicuous places available to employees and applicants for employment. The contractor will take such action with respect to any subcontract or purchase order as the administrating agency may direct as a means of enforcing such provisions, including sanctions for non-compliance.

Revised: January 25, 2017

### Standard Title VI/Non-Discrimination Assurances

During the performance of this contract, the contractor, for itself, its assignees, and successors in interest (hereinafter referred to as the "contractor") agrees as follows:

- Compliance with Regulations: The contractor (hereinafter includes consultants) will comply with the Acts
  and the Regulations relative to Non-discrimination in Federally-assisted programs of the U.S. Department of
  Transportation, Federal Highway Administration, as they may be amended from time to time, which are
  herein incorporated by reference and made a part of this contract.
- 2. Non-discrimination: The contractor, with regard to the work performed by it during the contract, will\_not discriminate on the grounds of race, color, or national origin in the selection and retention of subcontractors, including procurements of materials and leases of equipment. The contractor will not participate directly or indirectly in the discrimination prohibited by the Acts and the Regulations, including employment practices when the contract covers any activity, project, or program set forth in Appendix B of 49 CFR Part 21.
- 3. Solicitations for Subcontracts, Including Procurements of Materials and Equipment: In all solicitations, either by competitive bidding, or negotiation made by the contractor for work to be performed under a subcontract, including procurements of materials, or leases of equipment, each potential subcontractor or supplier will be notified by the contractor of the contractor's obligations under this contract and the Acts and the Regulations relative to Non-discrimination on the grounds of race, color, or national origin.
- [4. Information and Reports: The contractor will\_provide all information and reports required by the Acts, the Regulations, and directives issued pursuant thereto and will permit access to its books, records, accounts, other sources of information, and its facilities as may be determined by the Recipient or the Federal Highway Administration to be pertinent to ascertain compliance with such Acts, Regulations, and instructions. Where any information required of a contractor is in the exclusive possession of another who fails or refuses to furnish the information, the contractor will so certify to the Recipient or the Federal Highway Administration, as appropriate, and will set forth what efforts it has made to obtain the information.
- 5. Sanctions for Noncompliance: In the event of a contractor's noncompliance with the Non-discrimination provisions of this contract, the Recipient will impose such contract sanctions as it or the Federal Highway Administration may determine to be appropriate, including, but not limited to:
  - a. withholding payments to the contractor under the contract until the contractor complies; and/or
  - b. cancelling, terminating, or suspending a contract, in whole or in part.
- 6. Incorporation of Provisions: The contractor will include the provisions of paragraphs one through six in every subcontract, including procurements of materials and leases of equipment, unless exempt by the Acts, the Regulations and directives issued pursuant thereto. The contractor will take action with respect to any subcontract or procurement as the Recipient or the Federal Highway Administration may direct as a means of enforcing such provisions including sanctions for noncompliance. Provided, that if the contractor becomes involved in, or is threatened with litigation by a subcontractor, or supplier because of such direction, the contractor may request the Recipient to enter into any litigation to protect the interests of the Recipient. In addition, the contractor may request the United States to enter into the litigation to protect the interests of the United States.

### Standard Title VI/Non-Discrimination Statutes and Authorities

During the performance of this contract, the contractor, for itself, its assignees, and successors in interest (hereinafter referred to as the "contractor") agrees to comply with the following non-discrimination statutes and authorities; including but not limited to:

- Title VI of the Civil Rights Act of 1964 (42 U.S.C. § 2000d et seq., 78 stat. 252), (prohibits discrimination on the basis of race, color, national origin); and 49 CFR Part 21;
- The Uniform Relocation Assistance and Real Property Acquisition Policies Act of 1970, (42 U.S.C. § 4601), (prohibits unfair treatment of persons displaced or whose property has been acquired because of Federal or Federal-aid programs and projects);
- Federal-Aid Highway Act of 1973, (23 U.S.C. § 324 et seq.), (prohibits discrimination on the basis of sex);
- Section 504 of the Rehabilitation Act of 1973, (29 U.S.C. § 794 et seq.), as amended, (prohibits discrimination on the basis of disability); and 49 CFR Part 27;
- The Age Discrimination Act of 1975, as amended, (42 U.S.C. § 6101 et seq.), (prohibits discrimination on the basis of age);
- Airport and Airway Improvement Act of 1982, (49 USC § 471, Section 47123), as amended, (prohibits discrimination based on race, creed, color, national origin, or sex);
- The Civil Rights Restoration Act of 1987, (PL 100-209), (Broadened the scope, coverage and applicability of Title VI of the Civil Rights Act of 1964, The Age Discrimination Act of 1975 and Section 504 of the Rehabilitation Act of 1973, by expanding the definition of the terms "programs or activities" to include all of the programs or activities of the Federal-aid recipients, sub-recipients and contractors, whether such programs or activities are Federally funded or not);
- Titles II and III of the Americans with Disabilities Act, which prohibit discrimination on the basis of disability in the operation of public entities, public and private transportation systems, places of public accommodation, and certain testing entities (42 U.S.C. §§ 12131 -- 12189) as implemented by Department of Transportation regulations at 49 C.F.R. parts 37 and 38;
- The Federal Aviation Administration's Non-discrimination statute (49 U.S.C. § 47123) (prohibits discrimination on the basis of race, color, national origin, and sex);
- Executive Order 12898, Federal Actions to Address Environmental Justice in Minority Populations and Low-Income Populations, which ensures non-discrimination against minority populations by discouraging programs, policies, and activities with disproportionately high and adverse human health or environmental effects on minority and low-income populations;
- Executive Order 13166, Improving Access to Services for Persons with Limited English Proficiency, and resulting agency guidance, national origin discrimination includes discrimination because of limited English proficiency (LEP). To ensure compliance with Title VI, you must take reasonable steps to ensure that LEP persons have meaningful access to your programs (70 Fed. Reg. at 74087 to 74100);
- Title IX of the Education Amendments of 1972, as amended, which prohibits you from discriminating because of sex in education programs or activities (20 U.S.C. 1681 et seq).

### **EXECUTIVE BRANCH CODE OF ETHICS**

In the 1992 regular legislative session, the General Assembly passed and Governor Brereton Jones signed Senate Bill 63 (codified as KRS 11A), the Executive Branch Code of Ethics, which states, in part:

### KRS 11A.040 (7) provides:

No present or former public servant shall, within six (6) months following termination of his office or employment, accept employment, compensation, or other economic benefit from any person or business that contracts or does business with, or is regulated by, the state in matters in which he was directly involved during the last thirty-six (36) months of his tenure. This provision shall not prohibit an individual from returning to the same business, firm, occupation, or profession in which he was involved prior to taking office or beginning his term of employment, or for which he received, prior to his state employment, a professional degree or license, provided that, for a period of six (6) months, he personally refrains from working on any matter in which he was directly involved during the last thirty-six (36) months of his tenure in state government. This subsection shall not prohibit the performance of ministerial functions, including but not limited to filing tax returns, filing applications for permits or licenses, or filing incorporation papers, nor shall it prohibit the former officer or public servant from receiving public funds disbursed through entitlement programs.

### KRS 11A.040 (9) states:

A former public servant shall not represent a person or business before a state agency in a matter in which the former public servant was directly involved during the last thirty-six (36) months of his tenure, for a period of one (1) year after the latter of:

- a) The date of leaving office or termination of employment; or
- b) The date the term of office expires to which the public servant was elected.

This law is intended to promote public confidence in the integrity of state government and to declare as public policy the idea that state employees should view their work as a public trust and not as a way to obtain private benefits.

If you have worked for the executive branch of state government within the past six months, you may be subject to the law's prohibitions. The law's applicability may be different if you hold elected office or are contemplating representation of another before a state agency.

Also, if you are affiliated with a firm which does business with the state and which employs former state executive-branch employees, you should be aware that the law may apply to them.

In case of doubt, the law permits you to request an advisory opinion from the Executive Branch Ethics Commission, 3 Fountain Place, Frankfort, Kentucky 40601; telephone (502) 564-7954.

Revised: January 27, 2017

General Decision Number: KY180100 01/05/2018 KY100

Superseded General Decision Number: KY20170100

State: Kentucky

Construction Type: Highway

Counties: Anderson, Bath, Bourbon, Boyd, Boyle, Bracken, Breckinridge, Bullitt, Carroll, Carter, Clark, Elliott, Fayette, Fleming, Franklin, Gallatin, Grant, Grayson, Greenup, Hardin, Harrison, Henry, Jefferson, Jessamine, Larue, Lewis, Madison, Marion, Mason, Meade, Mercer, Montgomery, Nelson, Nicholas, Oldham, Owen, Robertson, Rowan, Scott, Shelby, Spencer, Trimble, Washington and Woodford Counties in Kentucky.

HIGHWAY CONSTRUCTION PROJECTS (excluding tunnels, building structures in rest area projects & railroad construction; bascule, suspension & spandrel arch bridges designed for commercial navigation, bridges involving marine construction; and other major bridges).

Note: Under Executive Order (EO) 13658, an hourly minimum wage of \$10.35 for calendar year 2018 applies to all contracts subject to the Davis-Bacon Act for which the contract is awarded (and any solicitation was issued) on or after January 1, 2015. If this contract is covered by the EO, the contractor must pay all workers in any classification listed on this wage determination at least \$10.35 per hour (or the applicable wage rate listed on this wage determination, if it is higher) for all hours spent performing on the contract in calendar year 2018. The EO minimum wage rate will be adjusted annually. Please note that this EO applies to the above-mentioned types of contracts entered into by the federal government that are subject to the Davis-Bacon Act itself, but it does not apply to contracts subject only to the Davis-Bacon Related Acts, including those set forth at 29 CFR 5.1(a)(2)-(60). Additional information on contractor requirements and worker protections under the EO is available at www.dol.gov/whd/govcontracts.

Modification Number Publication Date 0 01/05/2018

BRIN0004-003 06/01/2017

BRECKENRIDGE COUNTY

Rates Fringes

BRICKLAYER.....\$ 26.80 12.38

BRKY0001-005 06/01/2017

BULLITT, CARROLL, GRAYSON, HARDIN, HENRY, JEFFERSON, LARUE, MARION, MEADE, NELSON, OLDHAM, SHELBY, SPENCER, & TRIMBLE COUNTIES:

	Rates	Fringes
BRICKLAYER	\$ 26.80	12.38
BRKY0002-006 06/01/2017		
BRACKEN, GALLATIN, GRANT, MASON	N & ROBERTSON	N COUNTIES:
	Rates	Fringes
BRICKLAYER		13.01
BRKY0007-004 06/01/2017		
BOYD, CARTER, ELLIOT, FLEMING,	GREENUP, LEV	VIS & ROWAN COUNTIES:
	Rates	Fringes
BRICKLAYER	\$ 32.98	19.02
BRKY0017-004 06/01/2017		
ANDERSON, BATH, BOURBON, BOYLE, HARRISON, JESSAMINE, MADISON, MOODING OWEN, SCOTT, WASHINGTON & WOODING	MERCER, MONTO	GOMERY, NICHOLAS,
	Rates	Fringes
BRICKLAYER	\$ 26.47	12.76
CARP0064-001 05/01/2015		
	Rates	Fringes
CARPENTER  Diver PILEDRIVERMAN	\$ 41.63 \$ 27.75	16.06 16.06 16.06
ELEC0212-008 06/05/2017		
BRACKEN, GALLATIN and GRANT COU	UNTIES	
	Rates	Fringes
ELECTRICIAN		17.56
ELEC0212-014 12/01/2014		
BRACKEN, GALLATIN & GRANT COUNT	TIES:	
	Rates	Fringes
Sound & Communication Technician		10.08
ELEC0317-012 06/01/2016		

BOYD, CARTER, ELLIOT & ROWAN COUNTIES:

	Rates	Fringes	
ELECTRICIAN (Wiremen)			
Cable Splicer	\$ 32.68	18.13	
Electrician	\$ 33.31	22.98	

ANDERSON, BATH, BOURBON, BOYLE, BRECKINRIDGE, BULLITT, CARROLL, CLARK, FAYETTE, FRAONKLIN, GRAYSON, HARDIN, HARRISON, HENRY, JEFFERSON, JESSAMINE, LARUE, MADISON, MARION, MEADE, MERCER, MONTGOMERY, NELSON, NICHOLAS, OLDHAM, OWEN, ROBERTSON, SCOTT, SHELBY, SPENCER, TRIMBLE, WASHINGTON, & WOODFORD COUNTIES:

	Rates	Fringes
ELECTRICIAN	\$ 31.07	16.60
ELEC0575-002 05/29/2017		

FLEMING, GREENUP, LEWIS & MASON COUNTIES:

	Rates	Fringes
ELECTRICIAN	.\$ 32.15	15.77

ENGI0181-018 07/01/2017

ELEC0369-007 05/31/2017

I	Rates	Fringes
POWER EQUIPMENT OPERATOR		
GROUP 1 \$ GROUP 2 \$ GROUP 3 \$ GROUP 4 \$	29.09 29.54	15.15 15.15 15.15 15.15

### OPERATING ENGINEER CLASSIFICATIONS

GROUP 1 - A-Frame Winch Truck; Auto Patrol; Backfiller; Batcher Plant; Bituminous Paver; Bituminous Transfer Machine; Boom Cat; Bulldozer; Mechanic; Cableway; Carry-All Scoop; Carry Deck Crane; Central Compressor Plant; Cherry Picker; Clamshell; Concrete Mixer (21 cu. ft. or Over); Concrete Paver; Truck-Mounted Concrete Pump; Core Drill; Crane; Crusher Plant; Derrick; Derrick Boat; Ditching & Trenching Machine; Dragline; Dredge Operator; Dredge Engineer; Elevating Grader & Loaders; Grade-All; Gurries; Heavy Equipment Robotics Operator/Mechanic; High Lift; Hoe-Type Machine; Hoist (Two or More Drums); Hoisting Engine (Two or More Drums); Horizontal Directional Drill Operator; Hydrocrane; Hyster; KeCal Loader; LeTourneau; Locomotive; Mechanic; Mechanically Operated Laser Screed; Mechanic Welder; Mucking Machine; Motor Scraper; Orangepeel Bucket; Overhead Crane; Piledriver; Power Blade; Pumpcrete; Push Dozer; Rock Spreader, attached to equipment; Rotary Drill; Roller (Bituminous); Rough Terrain Crane; Scarifier; Scoopmobile; Shovel; Side Boom; Subgrader; Tailboom;

Telescoping Type Forklift; Tow or Push Boat; Tower Crane (French, German & other types); Tractor Shovel; Truck Crane; Tunnel Mining Machines, including Moles, Shields or similar types of Tunnel Mining Equipment

GROUP 2 - Air Compressor (Over 900 cu. ft. per min.);
Bituminous Mixer; Boom Type Tamping Machine; Bull Float;
Concrete Mixer (Under 21 cu. ft.); Dredge Engineer;
Electric Vibrator; Compactor/Self-Propelled Compactor;
Elevator (One Drum or Buck Hoist); Elevator (When used to
Hoist Building Material); Finish Machine; Firemen & Hoist
(One Drum); Flexplane; Forklift (Regardless of Lift
Height); Form Grader; Joint Sealing Machine; Outboard Motor
Boat; Power Sweeper (Riding Type); Roller (Rock); Ross
Carrier; Skid Mounted or Trailer Mounted Conrete Pump; Skid
Steer Machine with all Attachments; Switchman or Brakeman;
Throttle Valve Person; Tractair & Road Widening Trencher;
Tractor (50 H.P. or Over); Truck Crane Oiler; Tugger;
Welding Machine; Well Points; & Whirley Oiler

GROUP 3 - All Off Road Material Handling Equipment, including Articulating Dump Trucks; Greaser on Grease Facilities servicing Heavy Equipment

GROUP 4 - Bituminous Distributor; Burlap & Curing Machine; Cement Gun; Concrete Saw; Conveyor; Deckhand Oiler; Grout Pump; Hydraulic Post Driver; Hydro Seeder; Mud Jack; Oiler; Paving Joint Machine; Power Form Handling Equipment; Pump; Roller (Earth); Steerman; Tamping Machine; Tractor (Under 50 H.P.); & Vibrator

CRANES - with booms 150 ft. & Over (Including JIB), and where the length of the boom in combination with the length of the piling leads equals or exceeds 150 ft. - \$1.00 over Group 1 rate

EMPLOYEES ASSIGNED TO WORK BELOW GROUND LEVEL ARE TO BE PAID 10% ABOVE BASIC WAGE RATE. THIS DOES NOT APPLY TO OPEN CUT WORK.

-----

IRON0044-009 06/01/2017

BRACKEN, GALLATIN, GRANT, HARRISON, ROBERTSON, BOURBON (Northern third, including Townships of Jackson, Millersburg, Ruddel Mills & Shawhan); CARROLL (Eastern third, including the Township of Ghent); FLEMING (Western part, excluding Townships of Beechburg, Colfax, Elizaville, Flemingsburg, Flemingsburg Junction, Foxport, Grange City, Hillsboro, Hilltop, Mount Carmel, Muses Mills, Nepton, Pecksridge, Plummers Landing, Plummers Mill, Poplar Plains, Ringos Mills, Tilton & Wallingford); MASON (Western two-thirds, including Townships of Dover, Lewisburg, Mays Lick, Maysville, Minerva, Moranburg, Murphysville, Ripley, Sardis, Shannon, South Ripley & Washington); NICHOLAS (Townships of Barefoot, Barterville, Carlisle, Ellisville, Headquarters, Henryville, Morningglory, Myers & Oakland Mills); OWEN (Townships of Beechwood, Bromley, Fairbanks, Holbrook,

Jonesville, Long Ridge, Lusby's Mill, New, New Columbus, New Liberty, Owenton, Poplar Grove, Rockdale, Sanders, Teresita & Wheatley);

SCOTT (Northern two-thirds, including Townships of Biddle, Davis, Delaplain, Elmville, Longlick, Muddy Ford, Oxford, Rogers Gap, Sadieville, Skinnersburg & Stonewall)

	Rates	Fringes
IRONWORKER		
Fence Erector\$	23.76	19.15
Structural\$	27.60	20.10

IRON0070-006 06/01/2017

ANDERSON, BOYLE, BRECKINRIDGE, BULLITT, FAYETTE, FRANKLIN, GRAYSON, HARDIN, HENRY, JEFFERSON, JESSAMINE, LARUE, MADISON, MARION, MEADE, MERCER, NELSON, OLDHAM, SHELBY, SPENCER, TRIMBLE, WASHINGTON & WOODFORD
BOURBON (Southern two-thirds, including Townships of Austerlity, Centerville, Clintonville, Elizabeth, Hutchison, Littlerock, North Middletown & Paris);
CARROLL (Western two-thirds, including Townships of Carrollton, Easterday, English, Locust, Louis, Prestonville & Worthville);
CLARK (Western two-thirds, including Townships of Becknerville, Flanagan, Ford, Pine Grove, Winchester & Wyandotte);
OWEN (Eastern eighth, including Townships of Glenmary, Gratz, Monterey, Perry Park & Tacketts Mill);
SCOTT (Southern third, including Townships of Georgetown, Great Crossing, Newtown, Stampling Ground & Woodlake);

	Rates	Fringes
IRONWORKER	\$ 28.30	21.85
IRON0769-007 06/01/2017		

BATH, BOYD, CARTER, ELLIOTT, GREENUP, LEWIS, MONTGOMERY & ROWAN CLARK (Eastern third, including townships of Bloomingdale, Hunt, Indian Fields, Kiddville, Loglick, Rightangele & Thomson); FLEMING (Townships of Beechburg, Colfax, Elizaville, Flemingsburg, Flemingsburg Junction, Foxport, Grange City, Hillsboro, Hilltop, Mount Carmel, Muses Mills, Nepton, Pecksridge, Plummers Landing, Plummers Mill, Poplar Plains, Ringos Mills, Tilton & Wallingford); MASON (Eastern third, including Townships of Helena, Marshall, Orangeburg, Plumville & Springdale); NICHOLAS (Eastern eighth, including the Township of Moorefield Sprout)

I	Rates	Fringes
IRONWORKER		
ZONE 1\$	31.33	23.97
ZONE 2\$	31.73	23.97
ZONE 3\$	33.33	23.97

ZONE 1 - Up to 10 mile radius of Union Hall, Ashland, Ky., 1643 Greenup Ave.

ZONE 2 - 10 to 50 mile radius of Union Hall, Ashland, Ky., 1643 Greenup Ave.

ZONE 3 - 50 mile radius & over of Union Hall, Ashland, Ky., 1643 Greenup Ave.

-----

LABO0189-003 07/01/2016

BATH, BOURBON, BOYD, BOYLE, BRACKEN, CARTER, CLARK, ELLIOTT, FAYETTE, FLEMING, FRANKLIN, GALLATIN, GRANT, GREENUP, HARRISON, JESSAMINE, LEWIS, MADISON, MASON, MERCER, MONTGOMERY, NICHOLAS, OWEN, ROBERTSON, ROWAN, SCOTT, & WOOLFORD COUNTIES

	I	Rates	Fringes
Laborers:			
GROUP	1\$	23.14	13.29
GROUP	2\$	23.39	13.29
GROUP	3\$	23.44	13.29
GROUP	4\$	24.04	13.29

#### LABORERS CLASSIFICATIONS

GROUP 1 - Aging & Curing of Concrete; Asbestos Abatement Worker; Asphalt Plant; Asphalt; Batch Truck Dump; Carpenter Tender; Cement Mason Tender; Cleaning of Machines; Concrete; Demolition; Dredging; Environmental - Nuclear, Radiation, Toxic & Hazardous Waste - Level D; Flagperson; Grade Checker; Hand Digging & Hand Back Filling; Highway Marker Placer; Landscaping, Mesh Handler & Placer; Puddler; Railroad; Rip-rap & Grouter; Right-of-Way; Sign, Guard Rail & Fence Installer; Signal Person; Sound Barrier Installer; Storm & Sanitary Sewer; Swamper; Truck Spotter & Dumper; Wrecking of Concrete Forms; General Cleanup

GROUP 2 - Batter Board Man (Sanitary & Storm Sewer);
Brickmason Tender; Mortar Mixer Operator; Scaffold Builder;
Burner & Welder; Bushammer; Chain Saw Operator; Concrete
Saw Operator; Deckhand Scow Man; Dry Cement Handler;
Environmental - Nuclear, Radiation, Toxic & Hazardous Waste
- Level C; Forklift Operator for Masonary; Form Setter;
Green Concrete Cutting; Hand Operated Grouter & Grinder
Machine Operator; Jackhammer; Pavement Breaker; Paving
Joint Machine; Pipelayer; Plastic Pipe Fusion; Power Driven
Georgia Buggy & Wheel Barrow; Power Post Hole Digger;
Precast Manhole Setter; Walk-Behind Tamper; Walk-Behind
Trencher; Sand Blaster; Concrete Chipper; Surface Grinder;
Vibrator Operator; Wagon Driller

GROUP 3 - Asphalt Luteman & Raker; Gunnite Nozzleman; Gunnite Operator & Mixer; Grout Pump Operator; Side Rail Setter; Rail Paved Ditches; Screw Operator; Tunnel (Free Air); Water Blaster

GROUP 4 - Caisson Worker (Free Air); Cement Finisher;

Environmental - Nuclear, Radiation, Toxic & Hazardous Waste - Levels A & B; Miner & Driller (Free Air); Tunnel Blaster; & Tunnel Mucker (Free Air); Directional & Horizontal Boring; Air Track Drillers (All Types); Powdermen & Blasters; Troxler & Concrete Tester if Laborer is Utilized

-----

LABO0189-008 07/01/2017

ANDERSON, BULLITT, CARROLL, HARDIN, HENRY, JEFFERSON, LARUE, MARION, MEADE, NELSON, OLDHAM, SHELBY, SPENCER, TRIMBLE & WASHINGTON COUNTIES

	]	Rates	Fringes
Laborers:			
GROUP	1\$	23.14	13.29
GROUP	2\$	23.39	13.29
GROUP	3\$	23.44	13.29
GROUP	4\$	24.04	13.29

### LABORERS CLASSIFICATIONS

GROUP 1 - Aging & Curing of Concrete; Asbestos Abatement Worker; Asphalt Plant; Asphalt; Batch Truck Dump; Carpenter Tender; Cement Mason Tender; Cleaning of Machines; Concrete; Demolition; Dredging; Environmental - Nuclear, Radiation, Toxic & Hazardous Waste - Level D; Flagperson; Grade Checker; Hand Digging & Hand Back Filling; Highway Marker Placer; Landscaping, Mesh Handler & Placer; Puddler; Railroad; Rip-rap & Grouter; Right-of-Way; Sign, Guard Rail & Fence Installer; Signal Person; Sound Barrier Installer; Storm & Sanitary Sewer; Swamper; Truck Spotter & Dumper; Wrecking of Concrete Forms; General Cleanup

GROUP 2 - Batter Board Man (Sanitary & Storm Sewer);
Brickmason Tender; Mortar Mixer Operator; Scaffold Builder;
Burner & Welder; Bushammer; Chain Saw Operator; Concrete
Saw Operator; Deckhand Scow Man; Dry Cement Handler;
Environmental - Nuclear, Radiation, Toxic & Hazardous Waste
- Level C; Forklift Operator for Masonary; Form Setter;
Green Concrete Cutting; Hand Operated Grouter & Grinder
Machine Operator; Jackhammer; Pavement Breaker; Paving
Joint Machine; Pipelayer; Plastic Pipe Fusion; Power Driven
Georgia Buggy & Wheel Barrow; Power Post Hole Digger;
Precast Manhole Setter; Walk-Behind Tamper; Walk-Behind
Trencher; Sand Blaster; Concrete Chipper; Surface Grinder;
Vibrator Operator; Wagon Driller

GROUP 3 - Asphalt Luteman & Raker; Gunnite Nozzleman; Gunnite Operator & Mixer; Grout Pump Operator; Side Rail Setter; Rail Paved Ditches; Screw Operator; Tunnel (Free Air); Water Blaster

GROUP 4 - Caisson Worker (Free Air); Cement Finisher; Environmental - Nuclear, Radiation, Toxic & Hazardous Waste - Levels A & B; Miner & Driller (Free Air); Tunnel Blaster; & Tunnel Mucker (Free Air); Directional & Horizontal Boring; Air Track Drillers (All Types); Powdermen & Blasters; Troxler & Concrete Tester if Laborer is Utilized

-----

D - + - -

mark areas as

LABO0189-009 07/01/2014

BRECKINRIDGE & GRAYSON COUNTIES

	ŀ	Rates	Fringes
Laborers:			
GROUP	1\$	22.66	11.10
GROUP	2\$	22.91	11.10
GROUP	3\$	22.96	11.10
GROUP	4\$	23.56	11.10

#### LABORERS CLASSIFICATIONS

GROUP 1 - Aging & Curing of Concrete; Asbestos Abatement Worker; Asphalt Plant; Asphalt; Batch Truck Dump; Carpenter Tender; Cement Mason Tender; Cleaning of Machines; Concrete; Demolition; Dredging; Environmental - Nuclear, Radiation, Toxic & Hazardous Waste - Level D; Flagperson; Grade Checker; Hand Digging & Hand Back Filling; Highway Marker Placer; Landscaping, Mesh Handler & Placer; Puddler; Railroad; Rip-rap & Grouter; Right-of-Way; Sign, Guard Rail & Fence Installer; Signal Person; Sound Barrier Installer; Storm & Sanitary Sewer; Swamper; Truck Spotter & Dumper; Wrecking of Concrete Forms; General Cleanup

GROUP 2 - Batter Board Man (Sanitary & Storm Sewer);
Brickmason Tender; Mortar Mixer Operator; Scaffold Builder;
Burner & Welder; Bushammer; Chain Saw Operator; Concrete
Saw Operator; Deckhand Scow Man; Dry Cement Handler;
Environmental - Nuclear, Radiation, Toxic & Hazardous Waste
- Level C; Forklift Operator for Masonary; Form Setter;
Green Concrete Cutting; Hand Operated Grouter & Grinder
Machine Operator; Jackhammer; Pavement Breaker; Paving
Joint Machine; Pipelayer; Plastic Pipe Fusion; Power Driven
Georgia Buggy & Wheel Barrow; Power Post Hole Digger;
Precast Manhole Setter; Walk-Behind Tamper; Walk-Behind
Trencher; Sand Blaster; Concrete Chipper; Surface Grinder;
Vibrator Operator; Wagon Driller

GROUP 3 - Asphalt Luteman & Raker; Gunnite Nozzleman; Gunnite Operator & Mixer; Grout Pump Operator; Side Rail Setter; Rail Paved Ditches; Screw Operator; Tunnel (Free Air); Water Blaster

GROUP 4 - Caisson Worker (Free Air); Cement Finisher; Environmental - Nuclear, Radiation, Toxic & Hazardous Waste - Levels A & B; Miner & Driller (Free Air); Tunnel Blaster; & Tunnel Mucker (Free Air); Directional & Horizontal Boring; Air Track Drillers (All Types); Powdermen & Blasters; Troxler & Concrete Tester if Laborer is Utilized

-----

PAIN0012-005 06/11/2005

BATH, BOURBON, BOYLE, CLARK, FAYETTE, FLEMING, FRANKLIN, HARRISON, JESSAMINE, MADISON, MERCER, MONTGOMERY, NICHOLAS,

ROBERTSON, SCOTT & WOODFORD COUNTIES:

	Rates	Fringes
PAINTER		
Bridge/Equipment Tender and/or Containment Builder. Brush & Roller		5.90 5.90
Elevated Tanks; Steeplejack Work; Bridge &	. 7 21.30	3.30
Lead Abatement	.\$ 22.30	5.90
Waterblasting Spray		5.90 5.90

PAIN0012-017 05/01/2015

BRACKEN, GALLATIN, GRANT, MASON & OWEN COUNTIES:

	Rates	Fringes
PAINTER (Heavy & Highway Bridges - Guardrails - Lightpoles - Striping) Bridge Equipment Tender		
and Containment Builder  Brush & Roller  Elevated Tanks;  Steeplejack Work; Bridge &	•	9.06 9.06
Lead Abatement	\$ 24.39	9.06
Blasting		9.06 9.06

PAIN0118-004 06/01/2014

ANDERSON, BRECKINRIDGE, BULLITT, CARROLL, GRAYSON, HARDIN, HENRY, JEFFERSON, LARUE, MARION, MEADE, NELSON, OLDHAM, SHELBY, SPENCER, TRIMBLE & WASHINGTON COUNTIES:

	Rates	Fringes
PAINTER		
Brush & Roller Spray, Sandblast, Power	\$ 18.50	11.97
Tools, Waterblast & Steam		
Cleaning	\$ 19.50 	11.97

<sup>\*</sup> PAIN1072-003 12/01/2017

BOYD, CARTER, ELLIOTT, GREENUP, LEWIS and ROWAN COUNTIES

	Rates	Fringes
Painters:		
Bridges Locks 1	ams •	

Bridges; Locks; Dams; Tension Towers & Energized

Substations.....\$ 33.33 15.45

Power Ger	nerating	Facilities.\$	30.09	15.45
PLUM0248-003	06/01/20	)17		

BOYD, CARTER, ELLIOTT, GREENUP, LEWIS & ROWAN COUNTIES:

	Rates	Fringes
Plumber and Steamfitter	\$ 35.00	25.12
PLUM0392-007 06/01/2014		

BRACKEN, CARROLL (Eastern Half), GALLATIN, GRANT, MASON, OWEN & ROBERTSON COUNTIES:

	Rates	Fringes
Plumbers and Pipefitters	\$ 29.80	17.79
PLUM0502-003 08/01/2017		

BRECKINRIDGE, BULLITT, CARROLL (Western Half), FRANKLIN (Western three-fourths), GRAYSON, HARDIN, HENRY, JEFFERSON, LARUE, MARION, MEADE, NELSON, OLDHAM, SHELBY, SPENCER, TRIMBLE & WASHINGTON COUNTIES

	Rates	Fringes	
PLUMBER	\$ 33.12	20.78	
2777770010 160 10/00/0001			

SUKY2010-160 10/08/2001

	I	Rates	Fringes
Truck drive	rs:		
GROUP	1\$	16.57	7.34
GROUP	2\$	16.68	7.34
GROUP	3\$	16.86	7.34
GROUP	4\$	16.96	7.34

TRUCK DRIVER CLASSIFICATIONS

GROUP 1 - Mobile Batch Truck Tender

GROUP 2 - Greaser; Tire Changer; & Mechanic Tender

GROUP 3 - Single Axle Dump; Flatbed; Semi-trailer or Pole Trailer when used to pull building materials and equipment; Tandem Axle Dump; Distributor; Mixer; & Truck Mechanic

GROUP 4 - Euclid & Other Heavy Earthmoving Equipment & Lowboy; Articulator Cat; 5-Axle Vehicle; Winch & A-Frame when used in transporting materials; Ross Carrier; Forklift when used to transport building materials; & Pavement Breaker

WELDERS - Receive rate prescribed for craft performing operation to which welding is incidental.

\_\_\_\_\_\_

Note: Executive Order (EO) 13706, Establishing Paid Sick Leave for Federal Contractors applies to all contracts subject to the Davis-Bacon Act for which the contract is awarded (and any solicitation was issued) on or after January 1, 2017. If this contract is covered by the EO, the contractor must provide employees with 1 hour of paid sick leave for every 30 hours they work, up to 56 hours of paid sick leave each year. Employees must be permitted to use paid sick leave for their own illness, injury or other health-related needs, including preventive care; to assist a family member (or person who is like family to the employee) who is ill, injured, or has other health-related needs, including preventive care; or for reasons resulting from, or to assist a family member (or person who is like family to the employee) who is a victim of, domestic violence, sexual assault, or stalking. Additional information on contractor requirements and worker protections under the EO is available at www.dol.gov/whd/govcontracts.

Unlisted classifications needed for work not included within the scope of the classifications listed may be added after award only as provided in the labor standards contract clauses (29CFR 5.5 (a) (1) (ii)).

-----

The body of each wage determination lists the classification and wage rates that have been found to be prevailing for the cited type(s) of construction in the area covered by the wage determination. The classifications are listed in alphabetical order of "identifiers" that indicate whether the particular rate is a union rate (current union negotiated rate for local), a survey rate (weighted average rate) or a union average rate (weighted union average rate).

Union Rate Identifiers

A four letter classification abbreviation identifier enclosed in dotted lines beginning with characters other than "SU" or "UAVG" denotes that the union classification and rate were prevailing for that classification in the survey. Example: PLUM0198-005 07/01/2014. PLUM is an abbreviation identifier of the union which prevailed in the survey for this classification, which in this example would be Plumbers. 0198 indicates the local union number or district council number where applicable, i.e., Plumbers Local 0198. The next number, 005 in the example, is an internal number used in processing the wage determination. 07/01/2014 is the effective date of the most current negotiated rate, which in this example is July 1, 2014.

Union prevailing wage rates are updated to reflect all rate changes in the collective bargaining agreement (CBA) governing this classification and rate.

Survey Rate Identifiers

Classifications listed under the "SU" identifier indicate that no one rate prevailed for this classification in the survey and the published rate is derived by computing a weighted average rate based on all the rates reported in the survey for that classification. As this weighted average rate includes all rates reported in the survey, it may include both union and non-union rates. Example: SULA2012-007 5/13/2014. SU indicates the rates are survey rates based on a weighted average calculation of rates and are not majority rates. LA indicates the State of Louisiana. 2012 is the year of survey on which these classifications and rates are based. The next number, 007 in the example, is an internal number used in producing the wage determination. 5/13/2014 indicates the survey completion date for the classifications and rates under that identifier.

Survey wage rates are not updated and remain in effect until a new survey is conducted.

Union Average Rate Identifiers

Classification(s) listed under the UAVG identifier indicate that no single majority rate prevailed for those classifications; however, 100% of the data reported for the classifications was union data. EXAMPLE: UAVG-OH-0010 08/29/2014. UAVG indicates that the rate is a weighted union average rate. OH indicates the state. The next number, 0010 in the example, is an internal number used in producing the wage determination. 08/29/2014 indicates the survey completion date for the classifications and rates under that identifier.

A UAVG rate will be updated once a year, usually in January of each year, to reflect a weighted average of the current negotiated/CBA rate of the union locals from which the rate is based.

-----

#### WAGE DETERMINATION APPEALS PROCESS

- 1.) Has there been an initial decision in the matter? This can be:
- $^{\star}$  an existing published wage determination
- \* a survey underlying a wage determination
- \* a Wage and Hour Division letter setting forth a position on a wage determination matter
- \* a conformance (additional classification and rate) ruling

On survey related matters, initial contact, including requests for summaries of surveys, should be with the Wage and Hour Regional Office for the area in which the survey was conducted because those Regional Offices have responsibility for the Davis-Bacon survey program. If the response from this initial contact is not satisfactory, then the process described in 2.) and 3.) should be followed.

With regard to any other matter not yet ripe for the formal process described here, initial contact should be with the Branch of Construction Wage Determinations. Write to:

Branch of Construction Wage Determinations Wage and Hour Division U.S. Department of Labor 200 Constitution Avenue, N.W. Washington, DC 20210

2.) If the answer to the question in 1.) is yes, then an interested party (those affected by the action) can request review and reconsideration from the Wage and Hour Administrator (See 29 CFR Part 1.8 and 29 CFR Part 7). Write to:

Wage and Hour Administrator U.S. Department of Labor 200 Constitution Avenue, N.W. Washington, DC 20210

The request should be accompanied by a full statement of the interested party's position and by any information (wage payment data, project description, area practice material, etc.) that the requestor considers relevant to the issue.

3.) If the decision of the Administrator is not favorable, an interested party may appeal directly to the Administrative Review Board (formerly the Wage Appeals Board). Write to:

Administrative Review Board U.S. Department of Labor 200 Constitution Avenue, N.W. Washington, DC 20210

4.) All decisions by the Administrative Review Board are final.

\_\_\_\_\_

END OF GENERAL DECISION

Fringe benefit amounts are applicable for all hours worked except when otherwise noted.

No laborer, workman or mechanic shall be paid at a rate less than that of a Journeyman except those classified as bona fide apprentices.

Apprentices or trainees shall be permitted to work as such subject to Administrative Regulations adopted by the Commissioner of Workplace Standards. Copies of these regulations will be furnished upon request from any interested person.

Before using apprentices on the job the contractor shall present to the Contracting Officer written evidence of registration of such employees in a program of a State apprenticeship and training agency approved and recognized by the U. S. Bureau of Apprenticeship and Training. In the absence of such a State agency, the contractor shall submit evidence of approval and registration by the U. S. Bureau of Apprenticeship and Training.

The contractor shall submit to the Contracting Officer, written evidence of the established apprenticeship-journeyman ratios and wage rates in the project area, which will be the basis for establishing such ratios and rates for the project under the applicable contract provisions.

### TO: EMPLOYERS/EMPLOYEES

### PREVAILING WAGE SCHEDULE:

The wages indicated on this wage schedule are the least permitted to be paid for the occupations indicated. When an employee works in more than one classification, the employer must record the number of hours worked in each classification at the prescribed hourly base rate.

### **OVERTIME:**

Overtime is to be paid after an employee works eight (8) hours a day or forty (40) hours a week, whichever gives the employee the greater wages. At least time and one-half the base rate is required for all overtime. A laborer, workman or mechanic and an employer may enter into a written agreement or a collective bargaining agreement to work more than eight (8) hours a calendar day but not more than ten (10) hours a calendar day for the straight time hourly rate. Wage violations or questions should be directed to the designated Engineer or the undersigned.

Director Division of Construction Procurement Frankfort, Kentucky 40622 502-564-3500 VARIOUS COUNTIES FBP 6000 080

### NOTICE OF REQUIREMENT FOR AFFIRMATIVE ACTION TO ENSURE EQUAL EMPLOYMENT OPPORTUNITY (Executive Order 11246)

- 1. The Offeror's or Bidder's attention is called to the "Equal Opportunity Clause" and the "Standard Federal Equal Employment Specifications" set forth herein.
- 2. The goals and timetables for minority and female participation, expressed in percentage terms for the Contractor's aggregate work force in each trade on all construction work in the covered area, are as follows:

GOALS FOR MINORITY	GOALS FOR FEMALE					
PARTICIPATION	PARTICIPATION IN					
IN EACH TRADE	EACH TRADE					
10.8%	6.9%					

These goals are applicable to all the Contractor's construction work (whether or not it is Federal or federally-assisted) performed in the covered area. If the contractor performs construction work in a geographical area located outside of the covered area, it shall apply the goals established for such geographical area where the work is actually performed. With regard to this second area, the contractor also is subject to the goals for both its federally involved and non-federally involved construction.

The Contractor's compliance with the Executive Order and the regulations in CFR Part 60-4 shall be based on its implementation of the Equal Opportunity Clause, specific affirmative action obligations required by the specifications set forth in 41 CFR 60-4, 3(a), and its efforts to meet the goals. The hours of minority and female employment and training must be substantially uniform throughout the length of the contract, and in each trade, and the contractor shall make a good faith effort to employ minorities and women evenly on each of its projects. The transfer of minority or female employees or trainees from Contractor to Contractor or from project to project for the sole purpose of meeting the Contractor's goals shall be a violation of the contract, the Executive Order and the regulations in 41 CFR Part 60-4. Compliance with the goals will be measured against the total work hours performed.

3. The Contractor shall provide written notification to the Director of the Office of Federal Contract Compliance Programs within ten (10) working days of award of any construction subcontract in excess of \$10,000.00 at any tier for construction work under the contract resulting from this solicitation. The notification shall list the name, address and telephone number of the subcontractor; employer identification number of the subcontractor; estimated dollar amount of the subcontract; estimated starting and completion dates of the subcontract; and the geographical area in which the subcontract is to be performed. The notification shall be mailed to:

Evelyn Teague, Regional Director Office of Federal Contract Compliance Programs 61 Forsyth Street, SW, Suite 7B75 Atlanta, Georgia 30303-8609

4. As used in this Notice, and in the contract resulting from this solicitation, the "covered area" is Fayette County.

VARIOUS COUNTIES FBP 6000 080

### NOTICE OF REQUIREMENT FOR AFFIRMATIVE ACTION TO ENSURE EQUAL EMPLOYMENT OPPORTUNITY (Executive Order 11246)

- 1. The Offeror's or Bidder's attention is called to the "Equal Opportunity Clause" and the "Standard Federal Equal Employment Specifications" set forth herein.
- 2. The goals and timetables for minority and female participation, expressed in percentage terms for the Contractor's aggregate work force in each trade on all construction work in the covered area, are as follows:

GOALS FOR MINORITY	GOALS FOR FEMALE
PARTICIPATION	PARTICIPATION IN
IN EACH TRADE	EACH TRADE
10.8%	6.9%

These goals are applicable to all the Contractor's construction work (whether or not it is Federal or federally-assisted) performed in the covered area. If the contractor performs construction work in a geographical area located outside of the covered area, it shall apply the goals established for such geographical area where the work is actually performed. With regard to this second area, the contractor also is subject to the goals for both its federally involved and non-federally involved construction.

The Contractor's compliance with the Executive Order and the regulations in CFR Part 60-4 shall be based on its implementation of the Equal Opportunity Clause, specific affirmative action obligations required by the specifications set forth in 41 CFR 60-4, 3(a), and its efforts to meet the goals. The hours of minority and female employment and training must be substantially uniform throughout the length of the contract, and in each trade, and the contractor shall make a good faith effort to employ minorities and women evenly on each of its projects. The transfer of minority or female employees or trainees from Contractor to Contractor or from project to project for the sole purpose of meeting the Contractor's goals shall be a violation of the contract, the Executive Order and the regulations in 41 CFR Part 60-4. Compliance with the goals will be measured against the total work hours performed.

3. The Contractor shall provide written notification to the Director of the Office of Federal Contract Compliance Programs within ten (10) working days of award of any construction subcontract in excess of \$10,000.00 at any tier for construction work under the contract resulting from this solicitation. The notification shall list the name, address and telephone number of the subcontractor; employer identification number of the subcontractor; estimated dollar amount of the subcontract; estimated starting and completion dates of the subcontract; and the geographical area in which the subcontract is to be performed. The notification shall be mailed to:

Evelyn Teague, Regional Director Office of Federal Contract Compliance Programs 61 Forsyth Street, SW, Suite 7B75 Atlanta, Georgia 30303-8609

4. As used in this Notice, and in the contract resulting from this solicitation, the "covered area" is Jessamine County.

VARIOUS COUNTIES FBP 6000 080 Contract ID: 184300 Page 110 of 114

### NOTICE OF REQUIREMENT FOR AFFIRMATIVE ACTION TO ENSURE EQUAL EMPLOYMENT OPPORTUNITY (Executive Order 11246)

- 1. The Offeror's or Bidder's attention is called to the "Equal Opportunity Clause" and the "Standard Federal Equal Employment Specifications" set forth herein.
- 2. The goals and timetables for minority and female participation, expressed in percentage terms for the Contractor's aggregate work force in each trade on all construction work in the covered area, are as follows:

GOALS FOR MINORITY	GOALS FOR FEMALE
PARTICIPATION	PARTICIPATION IN
IN EACH TRADE	EACH TRADE
7.0%	6.9%

These goals are applicable to all the Contractor's construction work (whether or not it is Federal or federally-assisted) performed in the covered area. If the contractor performs construction work in a geographical area located outside of the covered area, it shall apply the goals established for such geographical area where the work is actually performed. With regard to this second area, the contractor also is subject to the goals for both its federally involved and non-federally involved construction.

The Contractor's compliance with the Executive Order and the regulations in CFR Part 60-4 shall be based on its implementation of the Equal Opportunity Clause, specific affirmative action obligations required by the specifications set forth in 41 CFR 60-4, 3(a), and its efforts to meet the goals. The hours of minority and female employment and training must be substantially uniform throughout the length of the contract, and in each trade, and the contractor shall make a good faith effort to employ minorities and women evenly on each of its projects. The transfer of minority or female employees or trainees from Contractor to Contractor or from project to project for the sole purpose of meeting the Contractor's goals shall be a violation of the contract, the Executive Order and the regulations in 41 CFR Part 60-4. Compliance with the goals will be measured against the total work hours performed.

3. The Contractor shall provide written notification to the Director of the Office of Federal Contract Compliance Programs within ten (10) working days of award of any construction subcontract in excess of \$10,000.00 at any tier for construction work under the contract resulting from this solicitation. The notification shall list the name, address and telephone number of the subcontractor; employer identification number of the subcontractor; estimated dollar amount of the subcontract; estimated starting and completion dates of the subcontract; and the geographical area in which the subcontract is to be performed. The notification shall be mailed to:

Evelyn Teague, Regional Director Office of Federal Contract Compliance Programs 61 Forsyth Street, SW, Suite 7B75 Atlanta, Georgia 30303-8609

4. As used in this Notice, and in the contract resulting from this solicitation, the "covered area" is Madison County.

### **PART IV**

### **INSURANCE**

### Contract ID: 184300 Page 112 of 114

### **INSURANCE**

The Contractor shall procure and maintain the following insurance in addition to the insurance required by law:

- 1) Commercial General Liability-Occurrence form not less than \$2,000,000 General aggregate, \$2,000,000 Products & Completed Aggregate, \$1,000,000 Personal & Advertising, \$1,000,000 each occurrence.
- 2) Automobile Liability- \$1,000,000 per accident
- 3) Employers Liability:
  - a) \$100,000 Each Accident Bodily Injury
  - b) \$500,000 Policy limit Bodily Injury by Disease
  - c) \$100,000 Each Employee Bodily Injury by Disease
- 4) The insurance required above must be evidenced by a Certificate of Insurance and this Certificate of Insurance must contain one of the following statements:
  - a) "policy contains no deductible clauses."
  - b) "policy contains \_\_\_\_\_ (amount) deductible property damage clause but company will pay claim and collect the deductible from the insured."
- 5) KENTUCKY WORKMEN'S COMPENSATION INSURANCE. The contractor shall furnish evidence of coverage of all his employees or give evidence of self-insurance by submitting a copy of a certificate issued by the Workmen's Compensation Board.

The cost of insurance is incidental to all contract items. All subcontractors must meet the same minimum insurance requirements.

### PART V

### **BID ITEMS**

184300

### **PROPOSAL BID ITEMS**

REVISED ADDENDUM #2: 1-23-18 Contract ID: 184300 Page 114 of 114

Page 1 of 1

Report Date 1/23/18

Section: 0001 - ROADWAY

LINE	BID CODE	ALT	DESCRIPTION	QUANTITY	UNIT	<b>UNIT PRIC</b>	FP	<b>AMOUNT</b>
0010	02562		TEMPORARY SIGNS	200.00	SQFT		\$	
0020	02650		MAINTAIN & CONTROL TRAFFIC	1.00	LS		\$	
0030	02726		STAKING	1.00	LS		\$	
0050	06406		SBM ALUM SHEET SIGNS .080 IN	125.00	SQFT		\$	
0060	06407		SBM ALUM SHEET SIGNS .125 IN	513.00	SQFT		\$	
0070	06410		STEEL POST TYPE 1	528.00	LF		\$	
0800	06568		PAVE MARKING-THERMO STOP BAR-24IN	24.00	LF		\$	
0090	20408ES835		INSTALL LED BEACON-12 IN (REVISED: 1-19-18)	6.00	EACH		\$	
0100	21373ND		REMOVE SIGN	33.00	EACH		\$	
0110	24631EC		BARCODE SIGN INVENTORY	68.00	EACH		\$	

Section: 0002 - DEMOBILIZATION

LINE	BID CODE	ALT	DESCRIPTION	QUANTITY	UNIT	<b>UNIT PRIC</b>	FP	AMOUNT
0120	02569		DEMOBILIZATION	1.00	LS	3	\$	